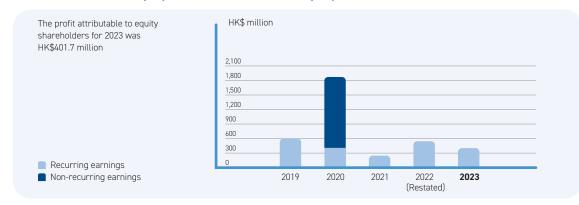
FINANCIAL AND OPERATIONAL HIGHLIGHTS

For the Year Ended 31 December 2023

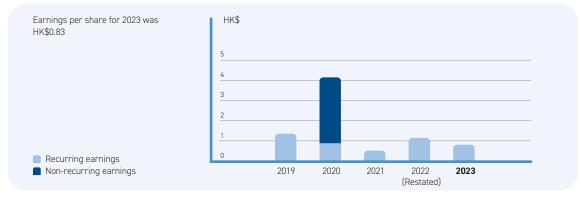
	Unit	2023	2022 (Restated)	Increase/ (Decrease)
Financial Highlights			(Hootatoa)	
Revenue	HK\$ million	7,884.8	6,607.2	19.3%
- Fare revenue	HK\$ million	7,504.8	6,286.4	19.4%
– Media sales revenue	HK\$ million	291.7	264.5	10.3%
- Gross rentals from investment properties	HK\$ million	88.3	56.3	56.8%
Profit from operations	HK\$ million	214.6	38.6	456.0%
Profit attributable to equity shareholders of the Company	HK\$ million	401.7	549.0	(26.8%)
Underlying profit (profit for the year, excluding the effect of the fair value changes on investment properties and investment property under development)	HK\$ million	114.3	100.4	13.8%
Earnings per share	HK\$	0.83	1.17	(29.1%)
Ordinary dividends per share	HK\$	0.80	0.50	60.0%
Total equity attributable to equity shareholders of the Company	HK\$ million	16,405.6	16,087.0	2.0%
Total assets	HK\$ million	24,187.1	23,904.4	1.2%
Net borrowings	HK\$ million	2,984.3	2,725.0	9.5%
Cash generated from operations	HK\$ million	1,420.6	809.1	75.6%
Key Financial Ratios				
Profit margin		5.1%	8.3%	(3.2%) points
EBITDA margin		21.2%	24.3%	(3.1%) points
Return on equity attributable to equity shareholders of the Company		2.4%	3.4%	(1.0%) points
Gearing ratio (ratio of net borrowings to total equity attributable to equity shareholders of the Company)		18.2%	16.9%	1.3% points
Current ratio	Times	1.04	1.07	(2.8%)
Share price per share at year-end	HK\$	9.42	11.38	(17.2%)
Operational Highlights				
Hong Kong Franchised Public Bus Operations:				
Average number of passenger trips per day	Million trips	2.65	2.29	15.7%
Number of licensed buses at year-end		4,340	4,301	0.9%
Number of staff at year-end		12,355	12,837	(3.8%)
Average number of staff per licensed bus at year-end		2.85	2.98	(4.4%)
Hong Kong Non-franchised Transport Operations:				
Number of licensed buses at year-end		436	411	6.1%
Number of staff at year-end		672	729	(7.8%)
China Mainland Transport Operations:				
Number of licensed buses at year-end		5,004	5,684	(12.0%)
Number of taxis and vehicles for rental at year-end		10,778	9,473	13.8%

9

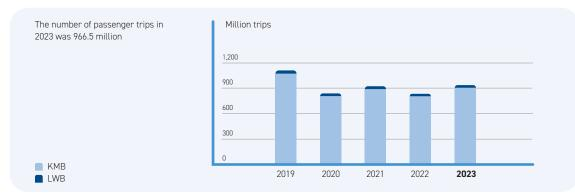
Profit Attributable to Equity Shareholders of the Company



Earnings per Share



Number of Passenger Trips (Franchised Public Bus Operations)



Share Price of the Company and Hang Seng Index at Year-end

