2024 ANNUAL RESULTS ANALYST BRIEFING

Hysan Development Company Limited 18 February 2025



Disclaimer

This document has been prepared for general information purposes only, and is not, and should not be construed as an offer to sell, or a solicitation of an offer to buy any securities.

Information and estimates contained and opinions expressed herein have been complied in good faith by Hysan Development Company Limited. No representation or warranty (whether expressed or implied) is made as to their accuracy, completeness or correctness. All information, estimates and opinions are provided without any legal liability, specifically, they are not intended to create, and should not be construed as creating, any legal relationship (whether contractual or otherwise) with you nor should they be regarded as providing you with any advice or recommendation, and are subject to changes without notice.

None of Hysan Development Company Limited or any of its subsidiaries or affiliates, or any of its or their directors, officers or any other persons, accepts any responsibility or liability whatsoever from any actions or claims arising from any use or interpretation of the information, estimates or opinions contained herein. You may not distribute, reproduce, modify or otherwise use the content of the document for any use (including public or commercial use) without the consent of Hysan Development Company Limited.

All designs shown in the renderings used in this presentation deck are subject to future changes.

Embark on Our Second Century



Entering the Harvest Phase

Materialising our Rejuvenation Strategy into Financial Returns

2022 2023 2024 2025 2026 **Began Rejuvenation** Celebrating 100 Years of Construction of the Integrated Lee Gardens Welcoming **Fully Connected** of Lee Gardens Contribution to Hong Kong's Pedestrian Walkway System New and Expanded Lee Gardens Development **Maison Flagships** Commences **10+** Newly Renovated and Expanded Maison Flagships DIOR RIMOWA RIMOWA

Discovering the Art of Flavours at Lee Gardens

Curated Offerings of Premium Dining from 110+ F&B Outlets





CAVIAR HOUSE

Caviar House & Prunier

Lee Garden One

....







Differentiating Lee Gardens' Retail Portfolio

Navigating Challenges with Engaging Concepts and Experiences

Strengthened Collaboration with Anchor Tenants Curated the Neighbourhood with Urban Culture Centric Activities











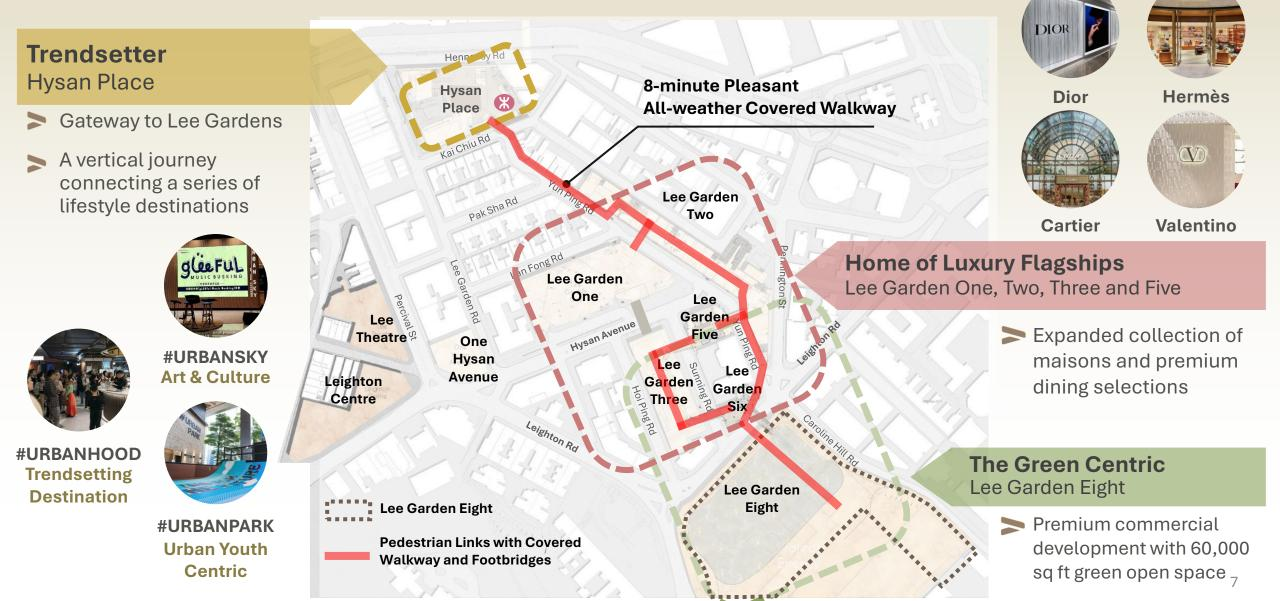
Differentiating Lee Gardens' Retail Portfolio

Reinforcing Hysan Place as Hong Kong's Trendsetter with 30+ Brands Welcomed



Integrated Pedestrian Walkway System

Creating Seamless Working, Shopping, Dining and Leisure Experience



Expansion of Lee Gardens' Area by

30%

Performing Arts and Cultural Facilities at Lee Garden Eight


Enhancing the appeal and cultural vitality of Lee Gardens

HKAPA EXCEL

engaged as operator of the Performing Arts and Cultural Facilities in line with HKSAR Government's "Blueprint for Arts and Culture and Creative Industries Development"

20,000 sq ft


with a 150-seat black-box theatre, multifunctional exhibition and open spaces, café, and more



Strategic Pillars Deliver Solid Contributions

with Growth Opportunities Identified and Harnessed

Lee Gardens Shanghai



Strong ramp-up and secured commitments for **70%** of its office space in Shanghai

The World's Leading Flex Operator IWG



Achieved steady growth and maintained high occupancy in the Greater Bay Area

Healthcare Investment New Frontier Group



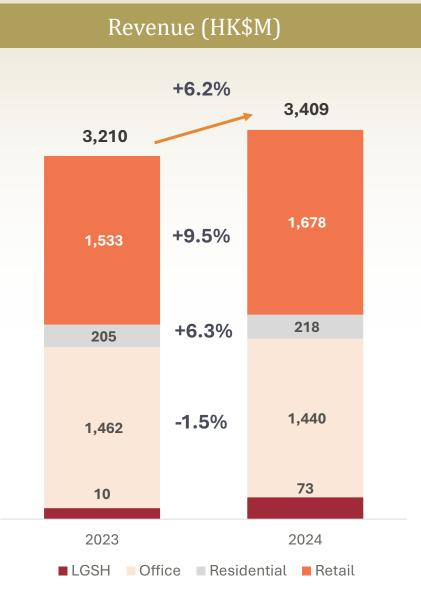
Maintained growth momentum with business expansion

Review of Business Performance and Operation

LINE GARDEN INVE



2024 Annual Results



Year-end Occupancy			
HK Retail	HK Office	Residential	
92% (2023 : 97%)	90% (2023 : 89%)	73 % (2023 : 60%)	

HK Retail Revenue : +9.5% Y.o.Y

- Reopening of rejuvenated area
- Positive rental reversion

HK Office Revenue : -1.5% Y.o.Y

- Stable occupancy in a competitive office market
- Diversification of tenant mix
- Residential revenue and occupancy recovering
- Lee Gardens Shanghai started to deliver a new stream of recurring earnings

Positive Results from Lee Gardens Rejuvenation

The increase in retail revenue was supported by luxury flagship expansion and positive rental reversion. Our Lee Gardens Rejuvenation strategy has attracted tenants with stronger sales potential and higher rental affordability.

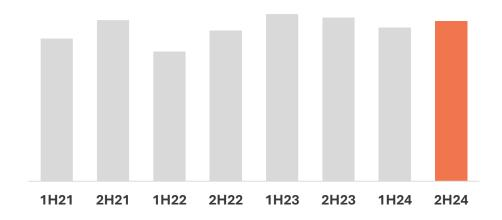
Lee Garden One and Five saw major luxury flagship tenants reopen, while strengthened tenant partnerships and marketing boosted sales and customer experience.

New premium restaurants at Lee Garden One in late 2024 enhanced its luxury dining experience.

Hysan Place's first phase of transformation introduced 30+ new international and local brands and elevated its retail and dining mix.



Hysan Tenant Sales Trend (2021 - 2024)



Expanded Loyalty Programme



Balanced Contribution Across Member Tiers

New hy! Membership

Diversified offerings to attract a wider demographic spanning generations and both established and new Hong Kong residents.

Re-activate and recruit with our new App launch

- 60K+ members recruited in 6 weeks
- +71% of hy! members with spending

Partnerships & Campaigns as Key Drivers of Retail

Positioning Lee Gardens as a Must-visit Destination for Locals and Tourists

Promotional Campaigns

210+ campaigns and events with **3M+** footfall

Strategic Partnerships

110+ partners engaged in 2024



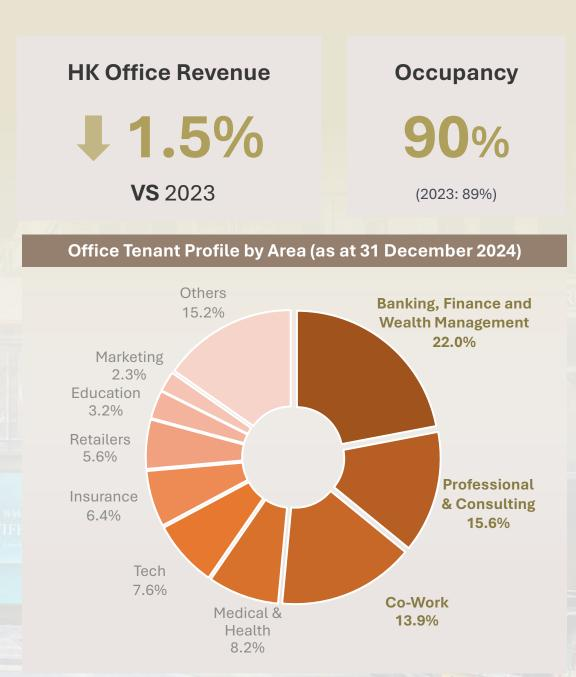
Resilience in a Competitive Office Market

Continued efforts to diversify our tenant base and retain key tenants

Office leasing demand remained subdued as businesses remained cautious in a volatile market.

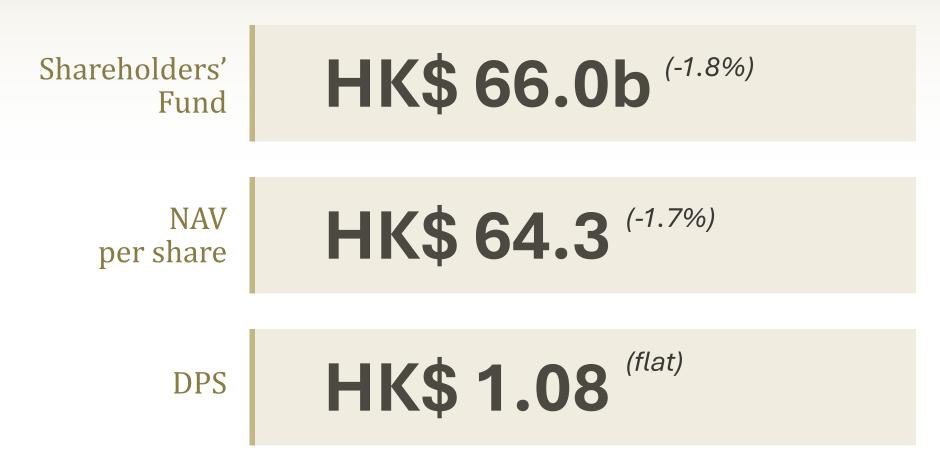
Lee Gardens retained a stable occupancy of 90% thanks to its prime location, premium facilities, sustainable features, and curated retail, lifestyle and dining selections.

Diverse tenant mix providing wider catchment and stronger resilience. Organic growth from the co-working, wealth management, services and semi-retail sectors.

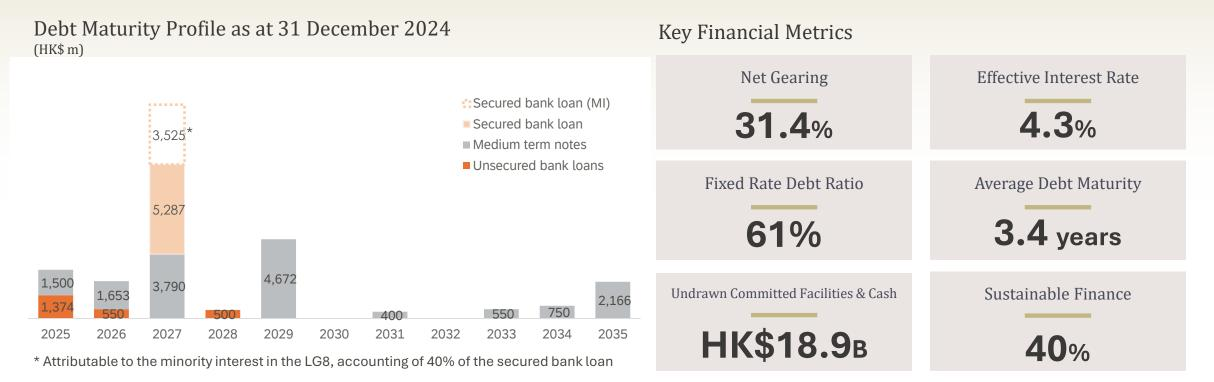


Financial Management

Financial & Capital Management



Financial & Capital Management



Ample liquidity

- HK\$18.9bn liquidity on hand, covering 70% of debts
- HK\$8bn syndicated loan closed in 2H2024

Prudent Capital Management

- Effective interest rate trending down (1H24: 4.4%, 2H24: 4.2%)
- Optimised fixed vs floating rate debt ratio

Indicative Cap Rates



U.1 J ⁷⁰ U.1 J ⁷⁰	Decidential	3 75%	3 75%
	Residential	3.75%	3./5%

Outlook

2222

