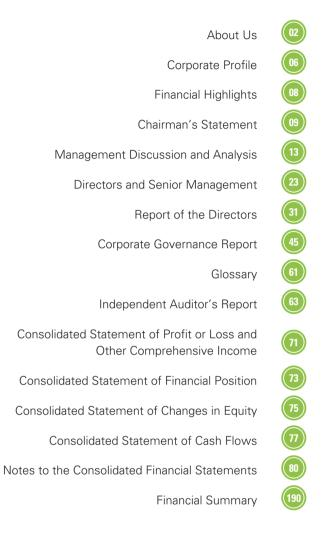


晶苑國際集團有限公司* CRYSTAL INTERNATIONAL GROUP LIMITED

(Incorporated in Bermuda with limited liability and registered by way of continuation in the Cayman Islands) (於百慕達註冊成立的有限公司並以存續方式於開曼群島註冊) Stock Code 股份代號: 2232

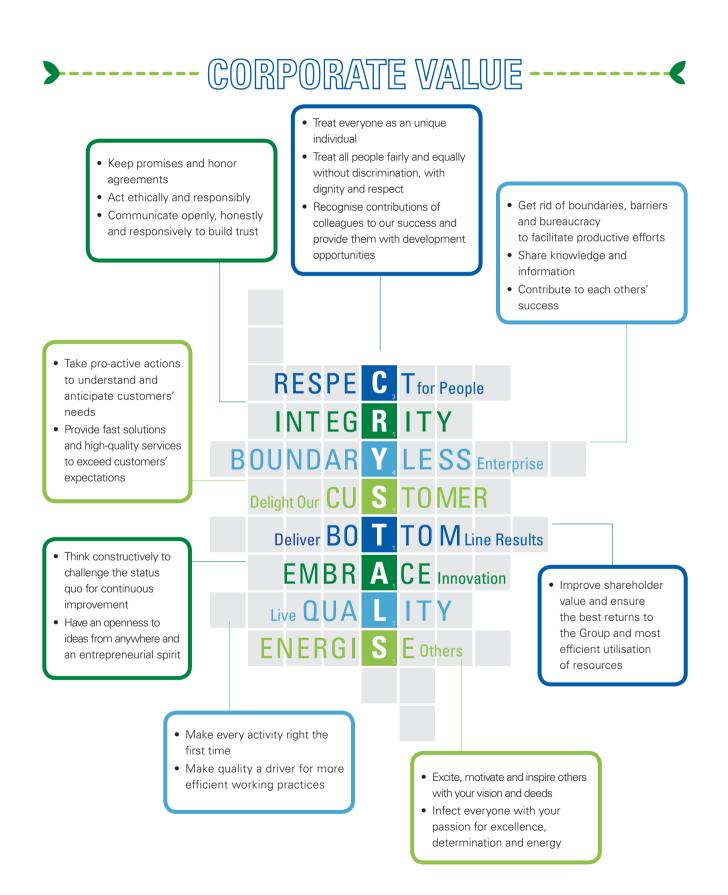


CONTENT









CORPORATE INFORMATION

PRINCIPAL PLACE OF BUSINESS IN HONG KONG

3/F, Crystal Industrial Building 71 How Ming Street Kwun Tong Kowloon Hong Kong

HEADQUARTERS

Crystal Industrial Building 71 How Ming Street Kwun Tong Kowloon Hong Kong

AUTHORIZED REPRESENTATIVES

Mr. LO Ching Leung Andrew Mr. LI Wai Kwan

A COMPANY SECRETARY

Mr. LI Wai Kwan

COMPANY WEBSITE http://www.crystalgroup.com

STOCK CODE

BOARD OF DIRECTORS

Executive Directors

Mr. LO Lok Fung Kenneth *(Chairman)* Mrs. LO CHOY Yuk Ching Yvonne *(Vice Chairman)* Mr. LO Ching Leung Andrew *(Chief Executive Officer)* Mr. WONG Chi Fai Mr. WONG Sing Wah

Independent Non-executive Directors

Mr. GRIFFITHS Anthony Nigel Clifton Mr. TSE Man Bun Benny Mr. CHANG George Ka Ki Mr. MAK Wing Sum Alvin

Audit Committee

Mr. GRIFFITHS Anthony Nigel Clifton (Chairman) Mr. CHANG George Ka Ki Mr. TSE Man Bun Benny

Remuneration Committee

Mr. MAK Wing Sum Alvin *(Chairman)* Mr. CHANG George Ka Ki Mr. TSE Man Bun Benny Mr. LO Lok Fung Kenneth

BOARD COMMITTEES

Nomination Committee

Mr. LO Lok Fung Kenneth *(Chairman)* Mr. GRIFFITHS Anthony Nigel Clifton Mr. MAK Wing Sum Alvin

Corporate Development Committee Mr. LO Ching Leung Andrew (Chairman) Mr. WONG Chi Fai Mr. WONG Sing Wah Mr. CHANG George Ka Ki Mr. MAK Wing Sum Alvin Mr. LI Wai Kwan



HONG KONG SHARE REGISTRAR

Computershare Hong Kong Investor Services Limited Shops 1712-1716, 17th Floor Hopewell Centre 183 Queen's Road East Wan Chai, Hong Kong Tel: 852 2862 8555 Fax: 852 2865 0990 Email: hkinfo@computershare.com.hk

PRINCIPAL SHARE REGISTRAR AND TRANSFER OFFICE

Maples Fund Services (Cayman) Limited P.O. Box 1093 Boundary Hill, Cricket Square Grand Cayman, KY1-1102 Cayman Islands

PAUDITOR

Deloitte Touche Tohmatsu

1 LEGAL ADVISERS

Simpson Thacher & Bartlett Maples and Calder (Hong Kong) LLP


COMPLIANCE ADVISER

Guotai Junan Capital Limited

₽ REGISTERED OFFICE

Ugland House P.O. Box 309 Grand Cayman KY1-1104 Cayman Islands







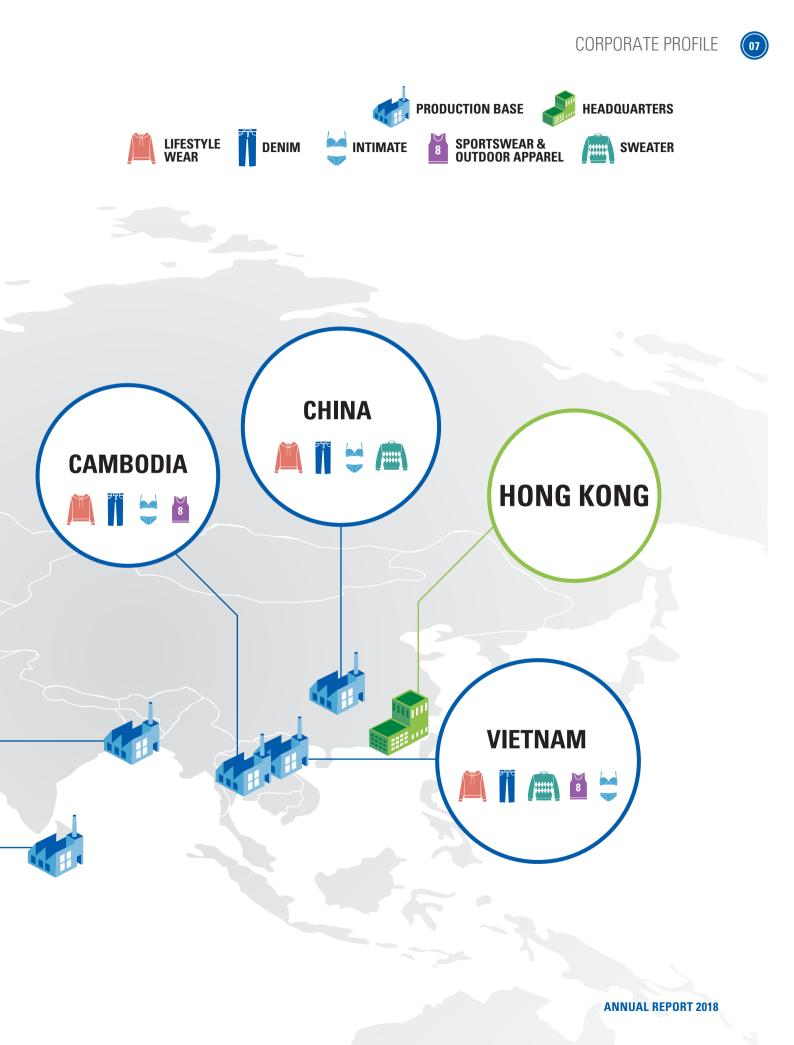
ABOUT CRYSTAL INTERNATIONAL GROUP LIMITED

Crystal International Group Limited is a global leader in the apparel manufacturing industry. Founded in Hong Kong in 1970, the Company and its subsidiaries have a diversified product portfolio categorised into five segments, namely Lifestyle wear, Denim, Intimate, Sweater, and Sportswear and outdoor apparel, with leading positions in corresponding categories. The Group operates a multi-country manufacturing platform, with around 20 production facilities spanning across five countries, namely Vietnam, China, Cambodia, Bangladesh and Sri Lanka.

The Group serves a select group of leading global brands, through a highly differentiated "Co-creation" business model, offering value-added services and satisfying our customers through accumulated knowledge of the fashion market, promptness of service and creative innovation. We strive to produce right products at the right time at the right cost which is critical component of the success of our customers' global apparel brands in an ever-changing industry environment. The Group maintains a keen focus on sustainability and was ranked 17th out of 50 in the Fortune business magazine "Change the World" list in 2016. This list recognises companies around the world that have made significant social and environmental contributions.

BANGLADESH





FINANCIAL HIGHLIGHTS

For the year ended 31 December/At 31 December

	2018	2017
Key Financial Information (US\$'000)		
Revenue	2,495,966	2,177,994
Cost of Sales	2,026,244	1,735,583
Gross Profit	469,722	442,411
Profit for the year	149,192	148,517
Attributable to:		
— Owners of the Company	149,192	148,429
— Non-controlling interests	_	88
Earnings per share for profit attributable to		
the owners of the Company (US cents)		
— basic	5.24	6.20
— diluted	5.23	6.20
Total assets	1,839,952	1,821,725
Total liabilities	853,513	910,957
Total equity attributable to Owners of the Company	986,439	910,768
Net debt ⁽¹⁾	132,086	113,603
Cash and cash equivalents	299,891	412,696
Key Financial Ratios		
Gross profit margin (%)	18.8%	20.3%
Net profit margin (%)	6.0%	6.8%
Net debt to equity ratio (%) ⁽²⁾	13.4%	12.5%
Cash conversion cycle (days) ⁽³⁾	60	63
)

Notes:

1. Net debt represents total interest-bearing bank borrowings less bank balances and cash.

2. Net debt to equity ratio represents total interest-bearing bank borrowings less bank balances and cash, divided by total equity.

3. Cash conversion cycle represents inventory turnover days plus trade and bills receivable turnover days, less trade and bills payable turnover days.

CHAIRMAN'S STATEMENT



On behalf of the Board of Crystal International Group Limited, I am pleased to present the annual results of the Group for the year ended 31 December 2018.

The annual results for 2018 represent the first full-year's performance of the Company since its been successful listed. I notice that both investors and market analysts expect the Group to achieve profit growth. In our view, those expectations indeed spurred the Group on, to develop innovative thinking, and work with an unconventional attitude, that the Group may maintain and strengthen its leading position in the industry and make the interests

The Group continued to overcome difficulties into "GRASPING OPPORTUNITIES AMID CHALLENGES AND PURSUING PRUDENT GROWTH ," under the challenging business environment in 2018.

of customers and investors its priority. Firstly, I would like to express my gratitude to the directors for their continuing efforts and thank all of the management and staff for their dedication, supporting the Group to continue to overcome difficulties by putting their energies into grasping opportunities amid challenges and pursuing prudent growth, under the challenging business environment in 2018.

GLOBAL ECONOMY

The challenges that we faced were mainly coming from the uncertainties arising from the rapid change in the global economies. The currency exchange rates continued to fluctuate in 2018, with the Renminbi appreciating sharply against the US\$ in the first four months of 2018. On the other hand, of course, we must mention the trade wrangling between China and the US in 2018. The stagnation resulting from increasing tariffs does have an impact on the development of the entire industry, especially as since July 2018, the US government has officially re-imposed tariffs on goods from China.

At the time of writing this report, although the market is still looking forward to reach a consensus about the trade war negotiations. In the short term, the uncertainty caused by the conflicts between China and the US has already affected the business environment in China during the second half of 2018. This situation may or may not have adversely affected the global economic growth rate, but it has also slowed down noticeably.

RISK AND OPPORTUNITY ARE TWO SIDES OF A COIN. Flip the coin to the right side is the key. I believe that the risk and opportunity are two sides of a coin, and the key is whether one can flip it to the right side. As the garment manufacturing industry is in the process of consolidation, some negative external factors should accelerate the elimination of uncompetitive players, such as companies with lower diversification in their production, whereas companies with solid foundations, will benefit from industry competition. Therefore, the uncertainties related to US-Sino trade disputes in 2018 will accelerate industry consolidation and will increase the opportunity to create breakthroughs in the long-term development of the Group. In fact, at 31 December 2018, only the denim business accounted for relatively more in proportion among the products we exported from China to the U.S.

STRONG PEOPLE NEED TO SEIZE THE OPPORTUNITY

As a leading player in the garment manufacturing industry, the Group has the advantages of solid business foundation and operational strategy. We also strive on establishing our deeply-rooted image in emphasising our quality and integrity, with also the compliment from the customers about our product development, technology development, overseas plant operation layout, etc. All of these positive matters make our strategic partners and suppliers a perpetual support to us. This accumulated goodwill has been the key to our long-term development. Leveraging our market advantage built from nearly half a century of hard work, we need to consistently enhance our competitiveness and maintain our leadership position, so that the Group will continue to be a beneficiary of industry consolidation. This was exactly my original intention for my determination to list the company. We put the top priority to utilise the advantages of the Group to expand its business after listing, while also pay attention to our commitment to shareholders. Amid several external factors, the Group's annual sales in 2018 reached US\$2.5 billion, an increase of 14.6% compared with 2017. Despite the adverse conditions prevailing, the Group's overall financial position remains resilient. As such the Board has recommended to pay the shareholders a final dividend of HK8.4 cents per ordinary share that, together with an interim dividend of HK4 cents per ordinary share, amounting a total dividend of HK12.4 cents per ordinary share for the full year.

GOOD STRATEGIC POSITIONING

To explain how to "win successfully", we must emphasise the prerequisite for the stability of the Group. The word "diversity" is the key. Firstly, our multi-country manufacturing platform has become one of the main reasons why we have always had an important position in our customers' minds. Since the 1970s, the setting up of factories overseas, and our accumulated operating experience has been fundamental to our success. The site selection mainly considers local infrastructure development, operating costs, trade policies, political stability, cultural affinity, labour supply and level of productivity. We have been able to maintain this level, so far, with the construction of production facilities in five countries, namely Vietnam, China, Cambodia, Bangladesh and Sri Lanka. Among them, we have ventured into Vietnam since 2003 and is now one of the largest foreign-invested enterprises in the country.



The Group has experienced nearly half a century of many different levels of international trade disputes during business operations, such as anti-dumping and trade embargos. Our multi-country manufacturing platform did help to combine the advantages of different places of origin for our customers, who can choose to make more effective use of the variety of the production areas to respond to the impact of export tariffs, and have a flexible approach to production. All of the above factors allow us to effectively work with customers to develop the best production strategy.

We produce ready-to-wear apparels for many leading apparel brands in the world. Some of them have established business relationships with us for at least 10 years, and some over 30 years. These relationships are a notable achievement for the Group and all of our colleagues. The unremitting efforts of our colleagues to overcome the ups and downs of business, as well as their long-term establishment of a credible professional attitude, engenders a reassurance in the minds of customers. In December 2016, we have entered the fast-growing sportswear and outdoor apparel market through acquisition. Not only further expanding the Group's business landscape, also creating a more diversified product portfolio. We believe our product categories are complementary to each other.

In addition, our customers have placed great value on the benefits of our "co-creation" business model, which cannot be easily replicated by other apparel manufacturers. It is definitely a significant, perhaps unique competitive advantage for the Group, in our industry.



We believe that the global apparel industry is frequently changing, and apparel brands naturally demand for a one-stop sourcing platform, that would allow them to acquire their right products at the right time at the right cost. As mentioned above, the "co-creation" business model between the Group and our customers, effectively reduces the set-up time and enhances the cost-effectiveness of products, from product development through industrial innovation, sample making, manufacturing to logistics and delivery, which allow us to understand the customer's demand for products. For the Group, maintaining close partnerships with customers can increase reliance and effectively improve profitability. It also helps us stay updated with fashion and market trends, creates cross-selling opportunities, and thus expands our market share. Our business continues to create favourable conditions by diversifying risks.

On the other hand, we are in the era of disruptive innovation known as 'Industry 4.0' and the 5G network. Considering the various processes within the company, there is absolutely room for applying artificial intelligence, machine learning, robots and the Internet of Things (IoT), and similar developments. We are making breakthroughs in the use of big data and new technology projects, focusing on product development and product efficiency.

In addition to caring for the needs of our customers, we never forget the importance of sustainable development and ensure that we will have a positive impact on the society and the environment in our business development. For instance, we have established our third 5-year plan for global environmental protection for the next 5 years, to strictly monitor our effectiveness in environmental protection.

A STEADY MIND

Dear shareholders, I believe that 2019 will be a breakthrough year for the Group. We will work hard to find opportunities for positive change, to complement our existing strengths, and fully utilise the team spirit "For the Greater Good". In this way, we can create conditions to achieve further stability and continue our journey towards the vision to "becoming the world's no. 1 apparel manufacturer". 2019 will be a year of breakthrough, to continue our journey towards

"BECOMING THE WORLD'S NO.1 APPAREL MANUFACTURER."

Lo Lok Fung Kenneth *Chairman of the Board* 13 March 2019

MANAGEMENT DISCUSSION AND ANALYSIS

(13)

MARKET OVERVIEW

2018 witnessed intensifying trade tensions and commercial disputes between the USA and the PRC together with increasing economic slow down amongst the member countries of the European Union. This situation has adversely impacted the overall consumption value chain creating uncertainty for all the world's major economies. The exchange rate of the RMB against the US\$ was highly volatile in the first half of 2018. During the remainder of the year, the escalation in the disputes between the PRC and the USA, the two largest economies in the world, contributed to an overall slowdown of global economic growth.

Although exports from the PRC were adversely affected by the uncertainties arising from the trade tension with the USA, the apparel manufacturing industry in Vietnam grew rapidly as a result, assisted by the coming into effect of the CPTPP in January 2019. Vietnam has officially entered the CPTPP as the seventh country to do so following Japan, Canada, Australia, New Zealand, Mexico and Singapore. This is expected to have a significant effect in growing the apparel and other production markets in Vietnam, with the result that products labelled "Made in Vietnam" will become far more well known globally.

BUSINESS REVIEW

Group financial performance

Against the background of slowing global trade and the stand-off between the USA and the PRC during 2018, revenue growth of the Group continued satisfactorily as a result of the positive market share gains by our key customers. The Group's revenue increased by 14.6% to US\$2,496 million (2017: US\$2,178 million) while gross profit increased by 6.2% to US\$470 million (2017: US\$442 million) reflecting the increased costs. Consequently, the rate of gross margin for the year ended 31 December 2018 was 18.8% (2017: 20.3%).

Two factors contributed in large part to the decrease in gross margin. One was the appreciation in the RMB, which started at the beginning of 2018 and led to a sharp increase in our operating costs in the PRC, in the first half of the year. This impact was most significant in our Denim business where production capacity was mostly concentrated in the PRC at that time. The second factor was the shortage of labour in the PRC that caused the Group to accelerate the pace and scale of the expansion of our overseas' production capacity in the second half of the year. The Group experienced higher than previously budgeted increases in the costs of this additional capacity, resulting from the inevitable sub-optimal efficiency and greater costs of training new, initially inexperienced workers at these new facilities. The gross margins of the product categories in which the Group expanded overseas' capacity more rapidly than originally planned, such as those of the Denim, Intimate and Sportswear and outdoor apparel business, were adversely impacted by these start-up costs. Net profit remained flat at US\$149 million (2017: US\$149 million), with a net margin of 6.0% (2017: 6.8%).

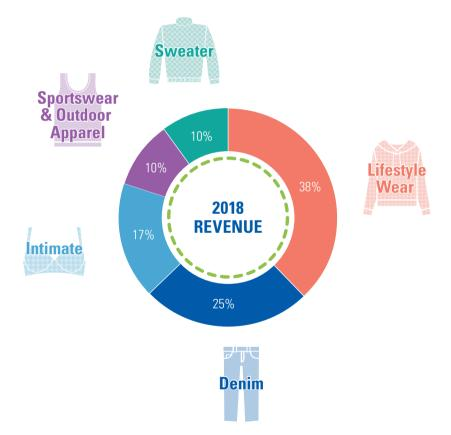
The Board has recommended to pay the Shareholders a final dividend of HK8.4 cents per ordinary share for the year ended 31 December 2018. Taken together with the interim dividend of HK4 cents per ordinary share, the total dividend for the year amounts to HK12.4 cents per ordinary share representing a distribution of 30% of the Group's net profit for the year ended 31 December 2018.



Diversified product portfolio

Crystal International is unique in terms of its wide product portfolio. The Group has five product categories, namely Lifestyle wear, Denim, Intimate, Sportswear and outdoor apparel, and Sweater. This portfolio of diversified product categories is unusual amongst apparel manufacturers, globally. The range of product offerings, allows the Group to serve our branded customers more effectively, by providing them with a one-stop solution to support their business development needs while also providing the Group the potential to grow its business by recognising and achieving cross-selling opportunities. By taking advantage of these opportunities, we expand our sales beyond the single product category into multiple categories, to the benefit of our key customers and their brands. This situation gives the Group the potential over the longer term to benefit from both strong gains in market share and to be positioned uniquely as a competitive market leader during the period as the industry continues to consolidate.

For the year ended 31 December 2018, the revenue contribution from each product category was as follows:

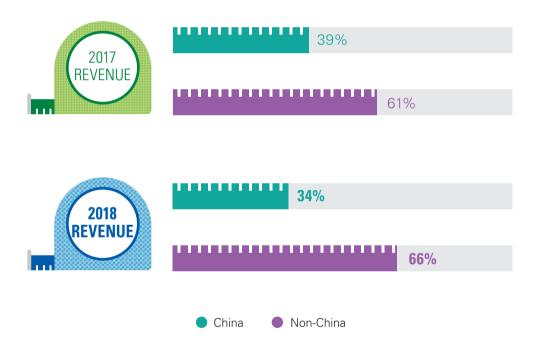


Lifestyle wear continued to be the largest contributor of revenue, both in terms of magnitude and growth rate, growing 19.2% in 2018 and was the major product category contributing to the overall 14.6% growth in the Group's revenue. This indicates the resilience of our overall revenue growth that is one of the significant advantages derived from our multi-category product portfolio.

Diversified production base — the importance of Vietnam

The Group has many years' experience operating scalable production facilities in various international locations. Since the Group ventured into Vietnam in 2003, we have become one of the largest international corporations there, in terms of export volume, for apparel. This position is a combination of early mover advantage and long years of trade and operating experience. The Group has a multi-country manufacturing platform, one of the key components of our ability to attract and retain customers, since we are well positioned to support our customers' expansion plans and their various growth strategies in diversified markets.

The Group's multi-country manufacturing platform spans five countries, namely Vietnam, the PRC, Cambodia, Bangladesh and Sri Lanka. Vietnam is now the largest production base for the Group. Overall, 66% of our production capacity was outside the PRC, in terms of revenue contribution, for the year ended 31 December 2018 (2017: 61%). The share of revenue by region was as follows:



Accelerated expansion in Southeast Asian countries — to provide benefits in the longer term

The Group believes Southeast Asia is the most suitable location for our capacity expansion strategy. This expansion has enabled the Group to meet the increasing demands from our customers during 2018. Our production capacity in Southeast Asia has allowed us to benefit from the lower costs of operations, in terms of labour supply, skillsets and wage levels of local workers as well as taxation benefits, foreign exchange fluctuations and the like. Therefore, the Group accelerated its planned expansion in terms of both the construction and the scale of the projects in Southeast Asia, during the second half of 2018. The Group realised the accelerated migration would result in margin pressure across our major product categories in 2018, due to our having to incur additional start-up costs in the new production facilities in the near term. The efficiency of the new production facilities are expected to improve steadily and benefit the Group in the longer term.

Future prospects and outlook

The Group plans to continue expanding its production capacity, in strategic locations in Southeast Asia. The Group believes this is a sensible strategic direction that will lay a solid foundation for the future growth of our business. In contrast, the increasing costs of operating in the PRC, caused by the shortage of labour, wage increases and currency fluctuations, with further uncertainties arising from the prolonged trade disputes and negotiations between the USA and the PRC. These uncertainties are expected to continue and result in increased demand from our branded customers, enabling us to seek further alternative overseas production capacity.

The fulfilment of our branded customers' demand is a key objective for the Group in 2019. Therefore, the Group will review its production strategies and processes to place even greater emphasis on production planning and the reallocation of customers' orders. Our customers welcome these initiatives since they will strengthen our ability to support their growing demand and enable us to respond more effectively to changes in their global sourcing strategies, in the longer term. Currently, the Group has six projects providing overseas expansion, with four being located in Vietnam, one in Bangladesh and one in Cambodia.

The further improvement of operating efficiencies continues to be one of the Group's key strategic objectives. Yet, the Group realises that business growth will be hindered, shorter term, in achieving that objective, by the reallocation of customers' orders. This reallocation is also anticipated to result in other associated costs being incurred in the near term.

In addition to nurturing business growth opportunities, and maintaining our position as a leader in the market, the Group will revise our cost structure through cost engineering and seeking to use automation to enhance our efficiency and effectiveness throughout our operations.

Awards and recognitions

Being an industry leader in product quality management, the Group is committed to providing our customers with high quality and reliability. This general approach is recognised by key customers. Listed below are samples of some of the recognition and awards that we have received from our major business partners and industry organizations in 2018:

Organisation	Recognition/Award
UNIQLO Co. Ltd.	Year 2018 UNIQLO Quality Supplier Award
H&M	The Best Flash Speedy Supplier Platinum Supplier Speed Production Speed Development
	Collaboration (T1&T2) Best Customer Perceived Quality Best Sustainability Performance
WWF Hong Kong	Denim Factory in the PRC Platinum Label — Low Carbon Manufacturing Programme (LCMP)
Ministry of Planning and Investment in Vietnam	Certificates of merit to collectives and individuals who have excellent achievements that contribute to Vietnam's development of foreign investment during the past 30 years
Vietnam Association for Conservation of Nature and Environment	Certificate of merit to outstanding organisations and individuals in environmental protection work

This recognition by way of awards contributes to our determination to ensure full compliance of our products and service with the most stringent benchmarks and specifications of our key customers. It also contributes towards the Group being able to benefit from consolidating our list of suppliers as we comply with tightening regulations and the increasing requirements relating to corporate sustainability, in the fast-changing apparel industry.

FINANCIAL REVIEW

Revenues

The momentum in the growth of our business continued satisfactorily for all product categories in 2018. In dollar terms, the Group achieved significant growth in Lifestyle wear.

The following table gives the Group's revenue for 2018 compared with 2017, by product category, each expressed as an absolute amount and as a percentage of total revenue:

	For	For the Year ended 31 December					
	2018		2017				
	US\$′000	US\$'000 %		%			
Lifestyle wear	953,419	38.2%	799,835	36.7%			
Denim	630,349	25.2%	560,230	25.7%			
Intimate	410,896	16.5%	378,263	17.4%			
Sweater	251,677	10.1%	209,565	9.6%			
Sportswear and outdoor apparel	239,359	9.6%	216,497	10.0%			
Others (1)	10,266	0.4%	13,604	0.6%			
Total Revenue	2,495,966	100.0%	2,177,994	100.0%			
		ز					

⁽¹⁾ Includes warehouse service income and income from trading of seconds.

The increased revenue for Lifestyle wear was driven by an increase in demand by our key customers. Denim revenue benefited from our customers' consolidation of their supply chains among key suppliers. Growth for Intimate was acceptable but hampered by a shortage of skilled labour in the PRC. The increased revenue for Sweater arose mainly from a large increase in low-season orders that were consciously sought to fill available low season capacity. The revenue growth for Sportswear and outdoor apparel was adversely affected by both capacity constraints and our strategy to reduce non-core customers.

The Group's sales analysed by geographic region, based on port of discharge, are given below:

	For the Year ended 31 December						
	2018		2017				
	US\$′000	US\$′000 %		%			
			·				
Asia Pacific (1)	986,382	39.5%	844,402	38.8%			
United States	942,360	37.8%	803,089	36.9%			
Europe ⁽²⁾	458,920	18.4%	451,302	20.7%			
Other countries/regions	108,304	4.3%	79,201	3.6%			
Total Revenue	2,495,966	100.0%	2,177,994	100.0%			
		/					

⁽¹⁾ Asia Pacific primarily includes Japan, the PRC, Hong Kong and South Korea.

⁽²⁾ Europe primarily includes the U.K., Belgium and Germany.

Strong consumer demand during 2018 in the Asia Pacific Region and the United States contributed to the increase in orders delivered to these two areas. Sales to Europe remained almost flat due to sluggish consumer demand.

Cost of sales, gross profit and gross profit margin

The principal components of cost of sales are materials, production labour cost, subcontractors' charges and equipment depreciation. The effects of RMB appreciation in the first half, and higher-than-budgeted start-up costs at our new facilities due to accelerated expansion in the second half were significant factors in the increase in cost of sales from 79.7% of revenue in 2017 to 81.2% in 2018.

	For the Year ended 31 December				
	2018	3	2017		
	(Gross Profit	oss Profit Gros		
	Gross Profit	Margin	Gross Profit	Margin	
	US\$′000	%	US\$'000	%	
Lifestyle wear	180,232	18.9%	153,154	19.1%	
Denim	112,420	17.8%	110,350	19.7%	
Intimate	84,279	20.5%	84,026	22.2%	
Sweater	42,939	17.1%	42,967	20.5%	
Sportswear and outdoor apparel	42,263	17.7%	41,404	19.1%	
Others	7,589	73.9%	10,510	77.3%	
Total Gross Profit	469,722	18.8%	442,411	20.3%	

For Lifestyle wear, the gross profit margin remained relatively stable at 18.9% in 2018, compared with 19.1% in 2017.

The decrease in gross profit margin for Denim, from 19.7% in 2017 to 17.8% in 2018, was caused principally by two factors: the appreciation of RMB and the additional costs incurred in starting up a new factory in Vietnam. The Group has been accelerating overseas expansion plans to respond effectively to the strong demand from our customers.

Similarly, the gross profit of our Intimate business was adversely impacted by both an appreciation of RMB and additional costs incurred in starting up our new facilities in Vietnam. Consequently, the gross profit margin decreased from 22.2% in 2017, to 20.5% in 2018.

The decline in the gross profit margin of Sweater arose almost entirely from our taking more low season orders, which carry lower margins, to fill capacity.

Speeding up our expansion in Vietnam has led to higher start-up costs for Sportswear and outdoor apparel, resulting in the gross profit margin decreasing from 19.1% in 2017 to 17.7% in 2018.

Other expenses

Selling, distribution, administrative and other expenses increased marginally from 11.9% of revenue in 2017 to 12.0% in 2018. In endeavouring to meet our customers' demands and expectations, the constraints in our operating capacity led to an increased use of airfreight for delivering orders.

Net profit

Despite the challenges we faced, a net profit of US\$149 million was achieved for the year ended 31 December 2018. Inevitably, there was a decline in net margin as a percentage of revenue, from 6.8% in 2017 to 6.0% in 2018.

19

Capital management

The consolidated financial position of the Group has been sound throughout the year. Positive operating cash flow of US\$231 million (2017: US\$173 million) contributed to cash and cash equivalents of US\$300 million (2017: US\$413 million, mainly due to IPO proceeds received in November 2017). Bank borrowings were reduced significantly, amounting to US\$434 million at 31 December 2018 (2017: US\$530 million). Cash and cash equivalents and bank borrowings are mainly denominated in HK\$ and US\$. As a result of the above, the gearing ratio (total interest-bearing bank borrowings less bank balances and cash, divided by total equity) at 31 December 2018 was healthy at 13.4% (2017: 12.5%).

Foreign currency exchange contracts are used to manage foreign currency exposure. At 31 December 2018, the notional amount of outstanding foreign currency contracts in respect of the RMB against the US\$ was US\$170 million. The Group policy is to monitor its foreign currency exposure and to use foreign currency exchange contracts as appropriate, to minimise foreign currency risks.

Close attention is given to the management of working capital, and as a result, the cash conversion cycle improved from 63 days in 2017 to 60 days in 2018. Trade and bills receivable turnover was reduced from 44 days in 2017 to 42 days in 2018, primarily due to the continuous improvement in management of trade receivables. Inventory turnover went from 49 days in 2017 to 48 days in 2018, as a consequence of the improvement in inventory management during the year. Average turnover of trade and bills payable, remained stable at 30 days in 2018 (2017: 30 days).

The Group is continuing to expand its production capacity outside the PRC. In 2018, capital expenditure amounted to US\$177 million, of which 18% was incurred in the PRC, compared to US\$154 million in 2017, of which 27% was incurred in the PRC. The planned expansion of capacity through four factories in Vietnam and one in Bangladesh represents the implementation of our strategy to migrate production to low cost countries. Capital commitments at 31 December 2018 were US\$62 million compared to US\$53 million at 31 December 2017.

Use of proceeds from the Initial Public Offering

The net proceeds ("**Net Proceeds**") from the issue of new shares of the Company for listing on the Stock Exchange on the Listing Date were US\$488 million (HK\$3,809 million) and have been applied in accordance with the allocation set out in the prospectus of the Company of 23 October 2017 as follows:

- US\$220 million (HK\$1,714 million), representing 45% of Net Proceeds for capital expenditure to increase manufacturing capacity
- US\$97 million (HK\$762 million), representing 20% of Net Proceeds for upstream vertical integration into fabric production in Asia
- US\$122 million (HK\$952 million), representing 25% of Net Proceeds for the repayment of the Vista related loans
- US\$49 million (HK\$381 million), representing 10% of Net Proceeds for working capital and general corporate purposes

The Net Proceeds of US\$78 million (HK\$610 million) originally intended for additional manufacturing facilities for Denim and Intimate in Bangladesh and upstream vertical integration in Bangladesh for Lifestyle wear and Sportswear and outdoor apparel remain unutilised (the "**Relevant Unutilised Net Proceeds**"). On 13 March 2019, for the reason set out in the paragraph headed "Reason for the change in use of proceeds" below, the Board has resolved to reallocate the Relevant Unutilised Net Proceeds to construct production facilities in Vietnam for Lifestyle wear, Sweater, Sportswear and outdoor apparel, Denim and Intimate. The Net Proceeds will be utilised in the manner set out as follows:

21

Use	Segment	Original allocation of Net Proceeds as set out in the prospectus (US\$'million)	Utilised Net Proceeds at 31 December 2018 (US\$'million)	Unutilised Net Proceeds at 31 December 2018 (US\$'million)	Revised allocation (US\$'million)	Utilised Net Proceeds at the date of this report (US\$'million)	Unutilised Net Proceeds at the date of this report (US\$'million)
Additional manufacturing facilities in Vietnam	Lifestyle wear, Sweater and Sportswear						
	and outdoor apparel	49	20	29	88	20	68
Additional manufacturing facilities in Vietnam	Denim and Intimate	73	73	0	112	73	39
Additional manufacturing facilities in Bangladesh	Lifestyle wear and Sportswear						
Additional manufacturing facilities	and outdoor apparel Denim and Intimate	59	41	18	59	41	18
in Bangladesh		39	0	39	0	0	0
Upstream vertical integration in Asia		58	0	58	58	0	58
Upstream vertical integration in Bangladesh	Lifestyle wear and Sportswear						
	and outdoor apparel	39	0	39	0	0	0
Repayment of Vista related loans Working capital and general		122	122	0	122	122	0
corporate purposes		49	49	0	49	49	0
Total		488	305	183	488	305	183

Use	Segment	Original allocation of Net Proceeds as set out in the prospectus (HK\$'million)	Utilised Net Proceeds at 31 December 2018 (HK\$'million)	Unutilised Net Proceeds at 31 December 2018 (HK\$'million)	Revised allocation (HK\$'million)	Utilised Net Proceeds at the date of this report (HK\$'million)	Unutilised Net Proceeds at the date of this report (HK\$'million)
Additional manufacturing facilities in Vietnam	Lifestyle wear, Sweater and Sportswear						
	and outdoor apparel	381	156	225	686	156	530
Additional manufacturing facilities in Vietnam Additional manufacturing facilities	Denim and Intimate	571	571	0	876	571	305
in Bangladesh Additional manufacturing facilities	and Sportswear and outdoor apparel Denim and Intimate	457	316	141	457	316	141
in Bangladesh		305	0	305	0	0	0
Upstream vertical integration in Asia Upstream vertical integration in Bangladesh	Lifestyle wear and Sportswear	457	0	457	457	0	457
	and outdoor apparel	305	0	305	0	0	0
Repayment of Vista related loans Working capital and general		952	952	0	952	952	0
corporate purposes		381	381	0	381	381	0
Total		3,809	2,376	1,433	3,809	2,376	1,433

·-----



Reason for the change in use of proceeds

The management of the Company, having reviewed its expansion plans, considered that there was no urgent need to increase its production capacity in Bangladesh for Denim and Intimate, and to pursue the upstream vertical expansion in Bangladesh for Lifestyle wear and Sportswear and outdoor apparel. Consequently, the Group plans to reallocate its resources to reinforce the Vietnam production base and intends to utilise the balance of the Net Proceeds in the manner set out above. The Board considers that the change in use of proceeds is in the interests of the Company and its Shareholders as a whole and will continue to monitor the use of the Net Proceeds. Save for the aforesaid changes, there has been no other change in the use of the Net Proceeds.

Pledge of assets

At 31 December 2018, pledge of assets of the Group are set out in note 35 to the consolidated financial statements.

Acquisitions and disposals of subsidiaries, associates and joint venturers

For the year ended 31 December 2018, the Group has no material acquisitions and disposals of subsidiaries, associates and joint ventures.

Significant investments held

For the year ended 31 December 2018, the Group has no significant investments held.

Contingent liabilities

At 31 December 2018, the Group had no material contingent liability (2017: Nil).

Event occurring after the reporting period

To complete the shareholding reorganisation, Crystal Group Limited transferred all its shareholding in the Company to Mr. Kenneth Lo and Mrs. Yvonne Lo on equal basis. At 10 April 2019, each of Mr. Kenneth Lo and Mrs. Yvonne Lo holds 1,141,136,640 shares of the Company, directly under his/her own name. For details, please refer to the Voluntary Announcement "Reorganisation of Shareholding by the Controlling Shareholders" made on 18 March 2019.

Employment, training and development

The Group employed over 80,000 people at 31 December 2018. Total staff costs, including administrative and management staff, for the year ended 31 December 2018 equated to 24.8% of revenue compared to 24.2% in 2017. The increase was mainly due to an increase in the staff costs in the PRC, as a result of the RMB appreciation, and increase in incentive pay for factory labour, to cope with the shortage of labour. The Group will continue to migrate production facilities to low cost countries to counteract this trend. Nevertheless, the Group remunerates its staff according to their performance, qualifications and industry practices, and conducts regular reviews of its remuneration policy. Employees may receive discretionary bonuses and monetary rewards based on their ratings in annual performance appraisals. The Group also offers rewards or other incentives to motivate the personal growth and career development of employees, such as ongoing opportunities for training to enhance both their technical and product knowledge and their knowledge of industry quality standards. Each new employee of the Group is required to attend an introductory course, whilst continuous training is available to all employees of the Group.

DIRECTORS AND SENIOR MANAGEMENT

DIRECTORS

At 13 March 2019, the Board consisted of 9 directors, comprising 5 executive directors and 4 independent nonexecutive directors. The functions and duties of the Board include convening general meetings, implementing the resolutions passed at general meetings, determining strategy, business and investment plans, formulating the annual financial budget, reviewing and approving financial accounts, and formulating proposals for profit distributions as well as exercising other powers, functions and duties, as conferred by the Articles of Association.

Executive Directors

Mr. Lo Lok Fung Kenneth (羅樂風), aged 80, is the Chairman of the Board and an executive director. He is also the chairman of the Nomination Committee of the Company and a member of the Remuneration Committee. He co-founded the Group with Mrs. Yvonne Lo in 1970. Mr. Kenneth Lo has been a director of the Company since its establishment in January 1993. With over 60 years of experience in the apparel manufacturing industry, Mr. Kenneth Lo has been instrumental in developing the Group into a world leader. Mr. Kenneth Lo stepped down as our Chief Executive Officer in December 2007. As Chairman, Mr. Kenneth Lo has assumed the role of strategic thinker and change driver he devotes his time to anticipating and identifying opportunities and risks in the industry and how they may have an impact on the Group's business. In addition, Mr. Kenneth Lo is committed to developing and driving the corporate culture, business ethics and sustainability, which are memorialised in his book "For The Greater Good — Becoming The World's No. 1 Apparel Maker", published in 2016.

Mr. Kenneth Lo received the Industrialist of the Year Award of the Federation of Hong Kong Industries in 2012 for his contribution to industrial development and to society. He won the Ernst Young Entrepreneur of the Year China Award (Hong Kong/Macau Region) in 2014 and the DHL/SCMP Hong Kong Business Award (Owner-Operator Category) in 2016.

Mr. Kenneth Lo is currently an honorary fellow of the Vocational Training Council in Hong Kong, as well as a guest professor at Yunnan University (雲南 大學). He is also the honorary chairman of the CEO Club of The Hong Kong Polytechnic University, a fellow of the Hong Kong Management Association, the honorary president of the Hong Kong Woollen and Synthetic Knitting Manufacturers' Association, Limited, as well as a general committee member of the Textile Council of Hong Kong. In addition, Mr. Kenneth Lo involves in charity work and environmental protection. He has been a director and chairman of the Windshield Charitable Foundation (宏施慈善基金) since November 2001, and a director of World Green Organisation Limited since May 2013 and an honorary advisor to the Agency for Volunteer Service since September 2018.

Mr. Kenneth Lo is the husband of Mrs. Yvonne Lo, the Vice Chairman and executive director, and father of Mr. Andrew Lo, the executive director and Chief Executive Officer, and Mr. Howard Lo, a senior vice president of the Group.



23



Mrs. Lo Choy Yuk Ching Yvonne (羅蔡玉清), aged 74, is the Vice Chairman of the Board and an executive director. She co-founded the Group with Mr. Kenneth Lo in 1970. Mrs. Lo has been a director of the Company since its establishment in January 1993. Since the Group's establishment, Mrs. Yvonne Lo has overseen the finance and administrative functions and has over 50 years of business management experience. Mrs. Yvonne Lo was awarded an Honorary Fellowship by the Canadian Chartered Institute of Business Administration (CCIBA) and an Honorary Doctorate of Management by Lincoln University in September 2009. Mrs. Yvonne Lo was also awarded the title of Chinese Business Leader by the Asia College of Knowledge Management in 2016.

Apart from business management, Mrs. Yvonne Lo has also devoted herself to charity and social work. She established the Yuk Ching Charity Trust (玉清慈善基金) (now known as The Incorporated Trustees of Yuk Ching Charity Trust), which aims to help the education of students by, among other activities, providing financial support, and has been its donor and trustee since October 2004, and chairman since 2005. Since February 2017, Mrs. Yvonne Lo has been the Honorary Chairperson of The Hong Kong Federation of Women (香港 各界婦女聯合協進會).

Mrs. Yvonne Lo is the wife of Mr. Kenneth Lo, the Chairman and executive director and mother of Mr. Andrew Lo, the executive director and Chief Executive Officer, and Mr. Howard Lo, a senior vice president of the Group.

Mr. Lo Ching Leung Andrew (羅正亮), aged 53, is the Chief Executive Officer of the Group and has been an executive director since March 1994. With around 30 years of experience in the apparel manufacturing industry, Mr. Andrew Lo is now primarily responsible for formulating and overseeing the overall development strategies and operation of the Group. He first joined the Group in 1988 and started in the production department of the sweater division and has since risen through the ranks. He served as Deputy Chief Executive Officer of the Group from 2003 to 2007, and was promoted to Chief Executive Officer of the Group in 2008. He is also chairman of the Corporate Development Committee of the Company.

Mr. Andrew Lo served as a softgoods sub-committee member of The Hong Kong Exporters' Association from 2003 to 2007, as well as a director of the Hong Kong Research Institute of Textiles and Apparel from 2010 to 2016. He has been a director of the Textile Council of Hong Kong Limited since 2014. Mr. Andrew Lo was a member of the Textiles Advisory Board from 2013 to 2018. He has been a director of Law's Foundation Limited since 2018 and is currently a member of the Trade and Industry Advisory Board.

Mr. Andrew Lo was appointed as a member of the 5th committee of the Chinese People's Political Consultative Conference of Huicheng District, Huizhou City (中國政治協商會議惠州市惠城區委員會第五屆委員) and a council member of the Better Hong Kong Foundation in 2012. Since 2016, he has served as a member of the PolyU Court of Hong Kong Polytechnic University.

Mr. Andrew Lo graduated from the University of Toronto with a bachelor's degree in arts in June 1988. He is the son of Mr. Kenneth Lo, the Chairman and executive director, and Mrs. Yvonne Lo, the Vice Chairman and executive director, and brother of Mr. Howard Lo, a senior vice president of the Group.

Mr. Wong Chi Fai (王志輝), aged 58, has been an executive director of the Group since March 1994 and is mainly responsible for overseeing the Group's innovation development and productivity enhancement, supporting corporate functions and setting up strategies and governance policy. Mr. Frankie Wong joined the Group and served as the senior officer of the denim division from November 1982 and has since risen through the ranks. He then served as overseas plant manager from 1986 to 1988 and general manager of the denim division from 1988 to 1994. He was promoted to executive director of the Group in 1994 and was responsible for overseeing the lifestyle wear division until 2007 and the denim division until 2015. He is also a member of the Corporate Development Committee of the Company.

With over 30 years of experience in the apparel manufacturing industry, Mr. Frankie Wong currently serves as a member of the Board of The Hong Kong Research Institute of Textiles and Apparel Limited to which he was appointed in September 2016. He was also awarded the title of Honorary Citizen of Zhongshan City (中山市榮譽市民) in 2013 for his significant contributions to the economic and social development of the city.

Mr. Wong Sing Wah (黃星華), aged 55, has been an executive director of the Group since January 2011 and is primarily responsible for overseeing the lifestyle wear and the sweater divisions, supporting corporate functions and setting up strategies and governance policy. Mr. Dennis Wong initially joined the Group as an assistant merchandiser of the sweater division in May 1983, then serving as overseas sales manager from 1986 and later overseas operation manager until 1990. Mr. Dennis Wong re-joined the Group in June 1996 as sales manager of the lifestyle wear division, and has held various positions since then. He served as sales senior manager until March 2000, and successively as assistant general manager of the Japan operation until August 2003, deputy general manager of the Japan operation until January 2004, deputy general manager of operation until October 2004, general manager of sales and operations until June 2007 and subsequently, and the president until December 2011. He is also a member of the Corporate Development Committee of the Company.

Mr. Dennis Wong was awarded the title of "2013 Top Ten Economic Individual of Dongguan City" (2013年東莞十大經濟人物), and served as the vice chairman of the 1st supervisory committee of the Dongguan City Association of Enterprises with Foreign Investment Changping Branch (東莞市外商投資企業協會常平分會) in 2010.







Independent Non-executive Directors

Mr. Griffiths Anthony Nigel Clifton, aged 75, was appointed an independent non-executive director in September 2002. He is the chairman of the Audit Committee and a member of the Nomination Committee of the Company. Mr. Griffiths joined Shui On Group when it acquired Harbour Engineering and Construction Co., Ltd., where he was a director, in February 1982. He held various positions in the Shui On Group including finance and executive director until 1984 and managing director of certain subsidiaries until August 1986. When Shui On Construction and Materials Ltd. (currently known as SOCAM Development Limited) listed on the Stock Exchange in 1997 (stock code: 0983), he joined its board as an independent non-executive director. He was appointed the chairman of its audit committee and remuneration committee in 1998 and 2002 respectively, and continued in these capacities until May 2010 when he stepped down. From September 1986, Mr. Griffiths worked as the managing director at GML Consulting Ltd., a company engaged in general management and human resources consulting, until August 2002. He has served as an independent non-executive director of Manulife Provident Funds Trust Company Limited since May 2000 and was re-designated the independent director in December 2000. Mr. Griffiths has been a Fellow of The Hong Kong Institute of Directors since 2000. Mr. Griffiths has also been a member and Fellow of The Institute of Chartered Accountants in England and Wales since 1967 and a member of the executive committee of the Hong Kong Coalition of Service Industries from 1991 to 2002, as well as a vice chairman from 1997 to 2002.

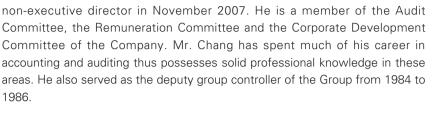
Mr. Tse Man Bun Benny (謝文彬), aged 76, was appointed an independent non-executive director in January 2005. He is a member of the Audit Committee and the Remuneration Committee of the Company. Mr. Tse has over 40 years' experience in the banking industry. He worked for The Hongkong and Shanghai Banking Corporation Limited, Hong Kong (HSBC) from 1968 until his retirement in 2002. During his service with HSBC, he held various key positions, including senior credit manager, district manager, managing director — Wayfoong Finance Limited and Wayfoong Credit Limited, area manager of Retail Banking, senior executive of Corporate and Institutional Banking and senior executive - Commercial Banking. After his retirement from HSBC, he served as a director and chief executive officer of Allied Banking Corporation (Hong Kong) Limited from April 2003 to October 2004. In December 2004, he joined SEA Holdings Limited, a company engaged in property investment and development which is listed on the Stock Exchange (Stock Code: 0251), serving as an executive director before being designated a non-executive director, until he stepped down in May 2009.



Mr. Tse is currently also an independent non-executive director of HSBC Insurance (Asia) Limited (appointed in August 2003), HSBC Life (International) Limited (appointed in August 2007) and Hong Kong International Construction Investment Management Group Co., Limited (formerly known as Tysan Holdings Limited), a company engaged in foundation piling, property investment and development, which is listed on the Stock Exchange (Stock Code: 0687) (appointed in September 2004). Since January 2006, he has served as an independent non-executive director of China Fishery Group Limited, which is listed on the Stock Exchange of Singapore (SGX: B0Z). According to the announcements published by China Fishery Group Limited, that company together with its various non-Peruvian subsidiaries, have filed voluntary petitions for relief under Chapter 11 of the United States Bankruptcy Code, while a consensual restructuring of its key Peruvian subsidiaries is being pursued in a transparent and sustainable manner in Peru. A trustee has been appointed for one of its subsidiaries which have filed for the Chapter 11 relief. At the date of this annual report, the plan of reorganization for the Chapter 11 proceedings is still on-going.

(27)





Mr. Chang George Ka Ki (張家騏), aged 66, was appointed an independent

Mr. Chang has been a director at Morningside Asia, a venture capital firm, since September 1991 and, since March 2015, a non-executive director of Hang Lung Group Limited, a company engaged in property development and investment, and listed on the Stock Exchange (Stock Code: 0010). Mr. Chang has been a certified public accountant recognised by the State of California, U.S. since 1980 and a member of the American Institute of Certified Public Accountants since 1984. He has also been an associate member of the Hong Kong Institute of Certified Public Accountants since 1984, and a chartered accountant and a member of the Institute of Chartered Accountants of Ontario since 1992. Mr. Chang graduated from the University of Wisconsin Madison and received a Master of Business Administration in December 1976.

Mr. Mak Wing Sum Alvin (麥永森), aged 66, was appointed an independent non-executive director on 1 July 2012. He is the chairman of the Remuneration Committee and a member of both the Nomination Committee and the Corporate Development Committee of the Company. After working in Citibank for over 26 years, Mr. Mak retired on 1 May 2012. He last served as the Head of Markets and Banking for Citibank Hong Kong, being the country business manager for corporate and investment banking business. In Citibank, he held various senior positions including Head of Global Banking responsible for managing all the coverage bankers. Prior to that, he also managed the Hong Kong corporate finance business, the regional asset management business and was the Chief Financial Officer of North Asia. Mr. Mak is also an independent non-executive director of the following companies which are all listed on the Hong Kong Stock Exchange: Luk Fook Holdings (International) Limited (Stock Code: 0590), I.T Limited (Stock Code: 0999), Lai Fung Holdings Limited (Stock Code: 1125), Hong Kong Television Network Limited (Stock Code: 1137) and Goldpac Group Limited (Stock Code: 3315).

Mr. Mak is a Chartered Accountant and a member of the Institute of Chartered Accountants of Ontario and a member of the Hong Kong Institute of Certified Public Accountants. He is a member of the Hong Kong Housing Society and a member of several of its committees. In September 2018, Mr. Mak was appointed as a member of the supervisory board and the chairman of the audit committee of the Hong Kong Housing Society. Mr. Mak graduated from the University of Toronto and obtained a bachelor's degree in commerce in 1976.



(29)

Changes in Directors' Biographical information

Changes in the information of Directors during the year and up to the date of this report, which are required to be disclosed pursuant to the Listing Rules, are set out below:

Name of Directors	Details of Changes
Mr. LO Lok Fung Kenneth	Appointed as
	 honorary advisor to the Agency for Volunteer Service on 13 September 2018
Mr. LO Ching Leung Andrew	Appointed as
	• a director of Law's Foundation Limited on 1 November 2018
	Ceased to act as
	• a member of the Textiles Advisory Board on 15 March 2018 following its functions being performed now by the Trade and Industry Advisory Board
Mr. MAK Wing Sum Alvin	Appointed as
	• a member of the supervisory board and the chairman of the audit committee of the Hong Kong Housing Society on 6 September 2018

In respect of the change in Directors' remuneration, please refer to the Corporate Governance Report on page 54.

SENIOR MANAGEMENT

The executive directors and senior management are responsible for the day-to-day management and operation of the business.

Mr. Li Wai Kwan (李偉君), aged 47, was appointed Chief Financial Officer and Company Secretary on 1 December 2018. He is a member of the Corporate Development Committee of the Company.

Prior to joining the Company, Mr. Li was the chief financial officer of Zhuhai Dahengqin Property Limited. Before that, Mr. Li worked in several companies listed on the Hong Kong Stock Exchange including China Agri-Industries Holdings Limited (stock code: 606) and Esprit Holdings Limited (stock code: 330), where he developed extensive experience in leading finance and accounting, mergers and acquisitions, treasury, investor relations and corporate governance functions.

Mr. Li graduated from the University of Toronto with a bachelor's degree in Commerce with distinction, and received a Master of Business Administration from York University, Canada. He is also a member of the Hong Kong Institute of Certified Public Accountants amongst his various professional qualifications.

Mr. Lo Wing Sing Eddie (盧永盛), aged 59, was appointed the president of the intimate division in May 2006 and is mainly responsible for overseeing the overall operation of the intimate division. Mr. Eddie Lo joined the Group in March 2003 and has held various positions. He served as the general manager from 2003 and was later promoted to president of the ACCI group. He was then transferred as acting president of the intimate division from June 2005 to April 2006. Mr. Eddie Lo was promoted to president of the intimate division in April 2006. Before joining the Group, Mr. Eddie Lo worked at Glorious Sun Enterprises Ltd., which is listed on the Stock Exchange (Stock Code: 0393), serving as the general manager and a director of its subsidiary Jeanswest Corporation Pty. Ltd., an apparel retailing company.

Mr. Wong Ho (黃河), aged 52, was appointed the president of the denim division in January 2016. Mr. Wong joined the Group as a quality control supervisor of the lifestyle wear division in October 1992 and has held various positions. He was transferred to the denim division and served as operation manager from 1999, prior to being promoted to general manager. Mr. Wong obtained a higher diploma in textiles and clothing studies from the Hong Kong Polytechnic (now known as The Hong Kong Polytechnic University) in 1989.

Mr. Lo Howard Ching Ho (羅正豪), aged 40, was appointed a senior vice president of sales and operations in April 2014. Mr. Howard Lo joined the Group as an executive trainee from September 2005 to March 2007. He was then transferred to the lifestyle wear division and served as assistant manager-merchandising from April 2007 to August 2007, assistant general manager of sales from September 2007 to July 2008, assistant general manager from August 2008 to December 2010 and the general manager of sales and operations from January 2011 to March 2014. Before joining the Group, Mr. Howard Lo worked at Citigroup from 2001 to 2005. He received one of the Young Industrialist Awards of Hong Kong in 2016.

Mr. Howard Lo graduated from the University of Toronto with a bachelor's degree in commerce in June 2001. Mr. Howard Lo is the son of Mr. Kenneth Lo, the Chairman and executive director, and Mrs. Yvonne Lo, the Vice Chairman and executive director, and the Chief Executive Officer.

COMPANY SECRETARY

Please see "--- Senior Management --- Mr. Li Wai Kwan (李偉君)" above.

REPORT OF THE DIRECTORS ⁽¹⁾

The Board is pleased to present this report together with the audited consolidated financial statements of the Group for the year ended 31 December 2018.

COMPANY INCORPORATION

The Company was initially incorporated in Bermuda on 4 January 1993. In anticipation of the listing of shares on the Stock Exchange, the Company re-domiciled and was registered by way of continuation as an exempted company in the Cayman Islands on 29 December 2016 under the Companies Law, Cap 22 (Law 3 of 1961, as consolidated and revised) of the Cayman Islands.

The Company's shares were listed on the Main Board of the Stock Exchange on 3 November 2017.

PRINCIPAL ACTIVITIES

The principal activity of the Company is investment holding and the principal activities of its principal subsidiaries are set out in note 38 to the consolidated financial statements.

BUSINESS REVIEW

A review of the business of the Group during the year and a discussion of the Group's future business development are set out in the Chairman's Statement as well as the Management Discussion and Analysis on pages 9 to 12 and pages 13 to 22 of this annual report. Commentary on the Group's relationships with its key stakeholders is given in the Chairman's Statement on pages 9 to 12 of this annual report. An analysis of the Group's performance during the year using key financial information is set out in the Financial Highlights on page 8 of this annual report. The Group has experienced no significant events after the end of the financial year ended 31 December 2018 and up to the date of this annual report that would materially affect the state of its financial affairs.

RESULTS AND DIVIDENDS

The results of the Group for the year ended 31 December 2018 are set out in the consolidated financial statements on pages 71 to 189 of this annual report.

The Board has recommended to pay the Shareholders a final dividend of HK8.4 cents per ordinary share for the year ended 31 December 2018, amounting to a total of approximately HK\$239,279,000 (equivalent to approximately US\$30,548,000). Subject to the approval of the proposed final dividend by the Shareholders at the Annual General Meeting to be held on Wednesday, 5 June 2019, the proposed final dividend is expected to be paid on Friday, 5 July 2019.

DIVIDEND POLICY

The Company has adopted a dividend policy ("**Dividend Policy**") which has been approved by the Board on 5 December 2018. According to the Dividend Policy, the Company may distribute dividends by way of cash or other means that the Board considers appropriate. Any proposed distribution of dividends would be subject to the discretion of the Board and the approval of the shareholders, taking into account the results of operations, financial condition, operating requirements, capital requirements, shareholders' interests and any other conditions that our Board may deem relevant. The declaration and payment of dividends may also be limited by legal restrictions and by loan or other agreements that the Company and the subsidiaries have entered into or may enter into in the future.

CLOSURE OF REGISTER OF MEMBERS FOR ENTITLEMENT TO ATTEND AND VOTE AT AGM AND TO FINAL DIVIDEND

The forthcoming AGM will be held on 5 June 2019. Notice of the AGM will be sent to its Shareholders in due course. For the purpose of determining Shareholder's eligibility to attend and vote at the AGM, the register of members of the Company will be closed from Friday, 31 May 2019 to Wednesday, 5 June 2019, both days inclusive, during which period no transfer of shares will be registered. In order to qualify to attend and vote at the AGM, all properly completed transfer forms accompanied by the relevant share certificates must be lodged for registration with the Company's Hong Kong share registrar, Computershare Hong Kong Investor Services Limited at Shops 1712–1716, 17th Floor, Hopewell Centre, 183 Queen's Road East, Wan Chai, Hong Kong no later than 4:30 p.m. on Thursday, 30 May 2019.

For the purpose of ascertaining Shareholders' entitlement to the proposed final dividend, the register of members of the Company will be closed from Thursday, 20 June 2019 to Monday, 24 June 2019, both days inclusive, during which period no transfer of shares will be registered. To qualify for the proposed final dividend, all properly completed transfer forms accompanied by the relevant share certificates must be lodged for registration with the Company's Hong Kong share registrar, Computershare Hong Kong Investor Services Limited at Shops 1712–1716, 17th Floor, Hopewell Centre, 183 Queen's Road East, Wan Chai, Hong Kong no later than 4:30 p.m. on Wednesday, 19 June 2019.

FINANCIAL SUMMARY

A summary of the published results and of the assets and liabilities of the Group for the last five years is set on page 190 of this annual report.

SHARE CAPITAL

Details of the movements in the share capital of the Company are set out in note 22 to the consolidated financial statements.

RESERVES

Details of the movements in the reserves of the Group and the Company during the year are set out in the consolidated statement of changes in equity and note 40 to the consolidated financial statements.

DISTRIBUTABLE RESERVES

At 31 December 2018, the reserves of the Company available for distribution to its Shareholders amounted to approximately US\$567 million (2017: US\$637 million).

DONATIONS

Charitable donations made by the Group during the year ended 31 December 2018 amounted to US\$1 million (2017: US\$1 million).

PRE-EMPTIVE RIGHTS

There is no provision for pre-emptive rights under the Articles of Association or the laws of the Cayman Islands which would oblige the Company to offer new shares on a pro rata basis to existing shareholders.

PURCHASE, SALE OR REDEMPTION OF LISTED SECURITIES OF THE COMPANY

Neither the Company nor any of its subsidiaries has purchased, sold or redeemed any of the Company's listed securities for the year ended 31 December 2018.

SUBSIDIARIES

Details of the Company's principal subsidiaries at 31 December 2018 are set out in note 38 to the consolidated financial statements.

MAJOR CUSTOMERS AND SUPPLIERS

During the year ended 31 December 2018, sales to the Group's five largest customers accounted for approximately 64.1% of the Group's total sales for the year (of which sales to the Group's largest customer accounted for approximately 36.9%). Purchases from the Group's five largest suppliers accounted for approximately 27.7% of the Group's total purchases for the year (of which purchases attributable to the largest supplier accounted for approximately 11.1%).

To the best knowledge of the Directors, none of the Directors nor any of their respective associates nor any shareholder owning more than 5% of the Company's issued share capital, had any interest in any of the Group's five largest customers or suppliers during the year ended 31 December 2018.

RETIREMENT BENEFIT SCHEMES

The Group operates a MPF Scheme for all qualifying employees in Hong Kong under the Mandatory Provident Fund Schemes Ordinance. The Group also participates in defined contribution retirement schemes organised by the relevant local government authorities in the PRC and other jurisdictions where the Group operates. The Group also operates one defined benefit retirement scheme (that is closed to new members) in the U.K. Particulars of the retirement benefit schemes are set out in note 25 to the consolidated financial statements.

DIRECTORS

The directors during the year ended 31 December 2018 and up to the date of this annual report are:

Executive Directors

Mr. LO Lok Fung Kenneth (*Chairman*) Mrs. LO CHOY Yuk Ching Yvonne (*Vice Chairman*) Mr. LO Ching Leung Andrew (*Chief Executive Officer*) Mr. WONG Chi Fai Mr. WONG Sing Wah

Independent Non-executive Directors

Mr. GRIFFITHS Anthony Nigel Clifton Mr. TSE Man Bun Benny Mr. CHANG George Ka Ki Mr. MAK Wing Sum Alvin

In accordance with Article 16.18 of the Articles of Association, Mr. Kenneth Lo, Mr. Dennis Wong and Mr. Griffiths shall retire at the AGM. All of the above retiring directors, being eligible, will offer themselves for re-election at the forthcoming AGM of the Company.

The Company has received confirmation from all independent non-executive directors of their independence pursuant to Rule 3.13 of the Listing Rules. The Company considers all the independent non-executive directors to be independent.

DIRECTORS', SENIOR MANAGEMENT'S AND COMPANY SECRETARY'S PROFILES

Profiles of the directors of the Company, the senior management and company secretary of the Group are set out on pages 23 to 30 of this annual report.

DIRECTORS' SERVICE AGREEMENTS

Each executive director has entered into a service agreement with the Company on 6 October 2017 and letters of appointment have been issued to each independent non-executive director. The service agreements with each executive director and the letters of appointment to each independent non-executive director are for an initial fixed term of one year commenced on 6 October 2017. The service agreements and the letters of appointment were automatically renewed for another twelve months on 6 October 2018. The service agreements and the letters of appointment are subject to termination in accordance with their respective terms. The service agreements and the letters of appointment may be renewed in accordance with the Articles of Association and the applicable Listing Rules.

The emoluments of directors have been determined with reference to the skills, knowledge and involvement in the Company's affairs, the performance of each director and prevailing market conditions during the year.

Save as disclosed above, none of the directors has entered, or has proposed to enter, a service agreement with any member of the Group (other than contracts expiring or determinable by the employer within one year without the payment of compensation (other than statutory compensation)).

MANAGEMENT CONTRACTS

No contracts concerning the management and administration of the whole or any substantial part of the business of the Company were entered into or existed during the year ended 31 December 2018.

SHARE AWARD SCHEMES

The Company's share award scheme ("**Share Award Scheme A**") was adopted pursuant to a resolution passed on 28 December 2016 for the primary purpose of providing incentives to eligible employees of the Group.

On 28 December 2016, 128 shares of the Company (the "**Incentive Shares**"), representing 1.067% of the issued shares of the Company were transferred from Crystal Group Limited, the ultimate holding company, to eligible employees pursuant to Share Award Scheme A. No consideration was paid by the grantees for the grant of the Incentive Shares. All Incentive Shares vested immediately as there was no vesting requirement under Share Award Scheme A.

The Company adopted a further share award scheme ("Share Award Scheme B") in April 2017 and appointed an independent professional trustee (the "Trustee") to assist with the administration and vesting of shares to be awarded pursuant to Share Award Scheme B. The purpose of Share Award Scheme B is to recognize the Group's existing and past executives, consultants or officers for their past service and contribution to the Group, to motivate and retain skilled and experienced personnel to strive for the future development and expansion of the Group and to provide the opportunity to own equity interests in the Company.

Share Award Scheme B is valid and effective for a period of ten years, commencing from the date of the first grant of shares under this scheme. During the year ended 31 December 2017, 13,062,000 shares have been granted to 93 persons who are eligible under Share Award Scheme B, details of which are set out in note 30 to the consolidated financial statements.

PERMITTED INDEMNITY PROVISION

Pursuant to the Articles of Association, every director shall be entitled to be indemnified out of the assets of the Company against all losses or liabilities which he/she may sustain or incur in or about the execution of the duties of his/ her office or otherwise in relation thereto.

DIRECTORS' MATERIAL INTERESTS IN TRANSACTIONS, ARRANGEMENTS AND CONTRACTS THAT ARE SIGNIFICANT IN RELATION TO THE COMPANY'S BUSINESS

Save for the related party transactions disclosed in note 36 to the consolidated financial statements, no Director and/or any of his/her connected entities had a material interest, whether directly or indirectly, in any transactions, arrangements or contracts of significance to the business of the Group to which the Company, its holding company, or any of its subsidiaries or fellow subsidiaries was a party at the end of the year or at any time during the year.

NON-EXEMPT CONTINUING CONNECTED TRANSACTIONS

A number of continuing agreements and arrangements with connected persons (as defined under Chapter 14A of the Listing Rules) have been entered into in the ordinary and usual course of business. Upon the listing of the shares on the Stock Exchange, the transactions disclosed under this section constituted non-exempt continuing connected transactions under Chapter 14A of the Listing Rules.

The following table sets out the amounts of the Group's non-exempt continuing connected transactions for the year ended 31 December 2018:

	Connected persons	Nature of transactions	Transaction amount US\$′000	Annual cap US\$′000
1.	Tanbo Development Limited	Expense paid/payable for lease of premises	69	
	Happy Field Company Limited	Expense paid/payable for lease of premises	689	
	Joint Access Limited	Expense paid/payable for lease of premises	536	
	Sinotex Corporation Limited	Expense paid/payable for lease of premises	1,830	
		Sub-total	3,124	3,200
2.	Masterknit Limited	Income received/receivable for provision of management services	264	1,920
3.	Masterknit Limited	Income received/receivable for subcontracting services	2,402	13,485
4.	Masterknit Limited	Income received/receivable for material sourcing	Nil	10,800
5.	Masterknit Limited	Expense paid/payable for lease of equipment	500	3,240

The following transactions between certain connected parties (as defined in the Listing Rules) and the Company constitute non-exempt continuing connected transactions under Chapter 14A of the Listing Rules.

1) Leases with Shareholders' Entities

On 1 January 2017, the Group, as tenants, entered into a lease with Sinotex Corporation Limited, an entity controlled by the Controlling Shareholders¹. On 1 April 2017, the Group, as tenants, entered into various leases with Tanbo Development Limited, Joint Access Limited and Happy Field Company Limited, entities controlled by the Controlling Shareholders¹ (the "**Shareholder Entities**"). Pursuant to the leases with the entities above (the "**Leases with Shareholders' Entities**"), the Shareholders' Entities, as landlords, agreed to lease the premises for office, warehouse and living quarters purposes, the lease terms of which are all not more than three years. Since the Shareholders' Entities are connected persons of the Company, and the transactions with these entities are of a similar nature, such transactions will be aggregated and treated as if they were one transaction, pursuant to Rules 14A.82(1) and 14A.83 of the Listing Rules.

The proposed annual cap for leasing arrangements under the Leases with the Shareholders' Entities for the year ending 31 December 2019 will be US\$3.2 million. In determining the annual cap for leasing the properties under the Leases with Shareholders' Entities as listed in the table above, the directors have considered the pricing terms of the lease agreements. DTZ Cushman & Wakefield Limited, the property valuer of the Company, has confirmed that the rent payable under the Leases with Shareholders' Entities reflects prevailing market rates. The directors confirm that the annual rent payable is determined on normal commercial terms and with reference to market price.

2) Agreements with Masterknit

Set out below are (a) provision of general services to Masterknit; (b) sub-contracting transactions between the Group as the sub-contractor and Masterknit as the customer; (c) materials sourcing transactions between the Group as the supplier and Masterknit as the purchaser; and (d) equipment leasing from Masterknit. There were no historical figures for the below transactions with Masterknit as (i) Masterknit and the Company were independent third parties until CGL, through its wholly-owned subsidiary, acquired a 60% interest in Masterknit in July 2017; (ii) the Company does not develop and manufacture shoe products and therefore did not have business relationships with Masterknit, that is mainly engaged in developing and producing flat knitted shoe upper products.

Note 1: "Controlling Shareholders" collectively refers to Mr. Kenneth Lo, Mrs. Yvonne Lo and CGL.



(a) the General Services Agreement

On 1 July 2017, the Group entered into a general services agreement with Masterknit, pursuant to which various services will be provided to Maskterknit including, among others, IT system support, data processing, analysis, general administrative services, human resource support, research and development and logistics. The term of the agreement is 1 July 2017 to 31 December 2019. The fees for general services are determined based on a percentage of Masterknit's quarterly revenue.

The directors have estimated that the maximum fee payable by Masterknit to the Group in relation to such general services provided to Masterknit for the year ending 31 December 2019 will not exceed US\$3,264,000. In determining the annual cap as listed in the table above, the directors have considered (i) the historical volume of orders placed by customers with Masterknit; (ii) the further increase of orders from Masterknit's existing customers; (iii) Masterknit's potential growth of new customer portfolios; and (iv) the Group's costs of a similar nature and Masterknit's historical costs.

(b) the Framework Sub-contracting Services Agreement

Parties: The Group (as the sub-contractor); and Masterknit (as the customer)

Principal terms: The Group has entered into a framework sub-contracting services agreement with Masterknit, pursuant to which the Group provides sub-contracting services to Masterknit from time to time. The term of the agreement is 1 October 2017 to 31 December 2019.

Reasons for the transaction: As the Group possesses expertise in garment manufacturing and the Group is moving into manufacture of sportswear and accessories, the cooperation with Masterknit will enable the Group to gain experience of knitted shoe upper manufacture while Masterknit, lacking its own manufacturing capability, requires reputable sub-contractors.

Pricing policy: The sub-contracting fees are determined with reference to comparable processing charges by third-party sub-contractors that are providing similar services to Masterknit.

Annual Cap: The maximum aggregate annual sub-contracting services fee payable by Masterknit for the respective period below shall not exceed the cap set out below:

	Year ended 31 December 2019
	US\$'000
Total sub-contracting amount	26,711

Basis of Cap: In determining the above annual cap, the directors have considered (i) the historical volume of orders placed by customers with Masterknit; (ii) the sales forecast from Masterknit's existing and new customers; (iii) the number of machines installed on available factory spaces; (iv) the estimates of output per machine per year and (v) the unit productivity and comparable processing charges.

(c) the Framework Materials Sourcing Agreement

Parties: The Group (as the supplier); and Masterknit (as the purchaser)

Principal terms: The Group has entered into a framework materials sourcing agreement with Masterknit, pursuant to which Masterknit will purchase various yarn related products. The term of the agreement is 1 October 2017 to 31 December 2019.

Reasons for the transaction: The Group has extensive experience and expertise in sourcing a broad range of materials. The materials sourcing service is primarily related to the sub-contracting services being provided to Masterknit. The Group is able to use its extensive sourcing network to reduce the cost of materials thus enhancing its cost competitiveness when subcontracting to Masterknit.

Pricing policy: The materials sourcing prices are determined with reference to market prices available from independent third parties and the estimated material costs of the different product mix to revenue percentages.

Annual Cap: The maximum aggregate annual sales amount to Masterknit for the respective period below shall not exceed the cap set out below:

	Year ended 31 December
	2019
	US\$'000
Total materials sourcing amount	18,360

Basis of Cap: In determining the above annual cap, the directors have considered (i) the historical volume of orders placed by customers with Masterknit; (ii) the sales forecast from Masterknit's existing and new customers; (iii) the estimated material costs of different product mix to turnover percentages; and (iv) the estimated amount of materials to be purchased directly from suppliers by Masterknit.

Since Masterknit is a connected person and the transactions with Masterknit under the categories of (a)–(c) above are of a similar nature, the transactions will be aggregated and treated as if they were one transaction pursuant to Rules 14A.82(1) and 14A.83 of the Listing Rules. Accordingly, the annual caps in respect of the above categories of transactions with Masterknit are aggregated, and such aggregate amount is used when calculating the relevant percentage ratios under Chapter 14 of the Listing Rules. As the applicable "percentage ratios" (other than the profits ratio) for the transactions under the above categories are more than 0.1% but below 5%, the transactions contemplated are exempted from the circular (including independent financial advice) and independent Shareholders' approval requirements, but are subject to the reporting, announcement and annual review requirements under Chapter 14A of the Listing Rules.



(d) the Equipment Leasing Agreement

The Group has entered into an equipment leasing agreement with Masterknit, under which Masterknit has agreed to lease to the Group various production equipment. As the sub-contracting services mentioned in (b) above require different types of production equipment, it is considered commercially sensible for Masterknit to lease the required equipment to the Group due to the reasons that (i) it being more cost effective for the relevant equipment to be leased instead of purchased since the Group is only providing subcontracting services regarding knitted shoe uppers to Masterknit and (ii) Masterknit dealing directly with its customers regarding product development that enables Masterknit to determine the most suitable equipment to be used to achieve the desired product quality. The term of the agreement is 1 October 2017 to 31 December 2019. The fees for equipment leasing are determined with reference to the cost of such production equipment and an agreed internal rate of return.

The directors have estimated the maximum fee payable to Masterknit in relation to equipment leasing for the year ending 31 December 2019 will not exceed US\$6,412,000. In determining the annual cap listed in the table above, the directors have considered (i) the cost of leasing the relevant equipment; (ii) the customer demand forecast; and (iii) the estimated number of machines to be installed.

As the applicable "percentage ratios" (other than the profits ratio) for the transaction are more than 0.1% but below 5%, the transaction described above is exempted from the circular (including independent financial advice) and independent shareholders' approval requirements, but are subject to the reporting, announcement and annual review requirements under Chapter 14A of the Listing Rules.

Waivers from the Stock Exchange

The transactions described in the section "Non-exempt Continuing Connected Transactions" above constitute the Group's non-exempt continuing connected transactions and would normally require reporting and announcement but are exempt from the requirement of independent shareholders' approval under Chapter 14A of the Listing Rules. The Stock Exchange has granted the Company a waiver for the above non-exempt continuing connected transactions from strict compliance with the announcements under Rule 14A.105 of the Listing Rules, subject to the condition that the annual transaction value shall not exceed the estimated annual cap (as stated above). The Company has complied with the applicable requirements under Chapter 14A of the Listing Rules during the reporting period, and will immediately inform the Stock Exchange if there are any changes to the non-exempt continuing connected transactions.

Annual Review of the Continuing Connected Transactions

The independent non-executive directors have reviewed the above continuing connected transactions and confirm that the transactions have been entered into:

- (a) in the ordinary and usual course of business of the Group;
- (b) on normal commercial terms or better; and
- (c) according to the agreements governing them on terms that are fair and reasonable and in the interests of the shareholders as a whole.

Pursuant to Rule 14A.56 of the Hong Kong Listing Rules, the Company's auditor was engaged to perform certain procedures in respect of the continuing connected transactions set out above in accordance with the Hong Kong Standard on Assurance Engagements 3000 "Assurance Engagements Other than Audits or Reviews of Historical Financial Information" and with reference to Practice Note 740 "Auditor's Letter on Continuing Connected Transactions under the Listing Rules" issued by the Hong Kong Institute of Certified Public Accountants. The auditor has issued an unqualified letter containing its findings and conclusions in respect of the continuing connected transactions.

RELATED PARTY TRANSACTIONS

Details of the material related party transactions undertaken by the Group in its normal course of business are set out in note 36 to the consolidated financial statements. During the year ended 31 December 2018, certain related party transactions constituted connected transactions or continuing connected transactions as defined in Chapter 14A of the Listing Rules and in compliance with the disclosure requirements under Chapter 14A of the Listing Rules.

DIRECTORS' INTERESTS IN COMPETING BUSINESS

At 31 December 2018, none of the Directors is interested in any business, apart from the Group's businesses, which competes or is likely to compete, either directly or indirectly, with the businesses of the Group.

RIGHTS TO ACQUIRE THE COMPANY'S SECURITIES AND EQUITY-LINKED AGREEMENTS

Save as otherwise disclosed in this annual report, at no time during the year was the Company, or any of its holding companies or subsidiaries, or any of its fellow subsidiaries, a party to any arrangement to enable the directors or chief executive of the Company or their respective associates (as defined under the Listing Rules) to have any right to subscribe for securities of the Company or any of its associated corporations as defined in the SFO or to acquire benefits by means of acquisition of shares in, or debentures of, the Company or any other body corporate, nor did the Company enter into any equity-linked agreement.

DIRECTORS' AND CHIEF EXECUTIVE'S INTERESTS AND SHORT POSITIONS IN SHARES, UNDERLYING SHARES AND DEBENTURES

At 31 December 2018, the interests or short positions of the Directors and chief executive of the Company in the shares, underlying shares and debentures of the Company or its associated corporations (within the meaning of Part XV of the SFO which were required to be notified to the Company and the Stock Exchange pursuant to Divisions 7 and 8 of Part XV of the SFO (including interests or short positions which they had taken or were deemed to have under such provisions of the SFO) or which were required, pursuant to Section 352 of the SFO, to be entered in the register referred to therein, or which were required, pursuant to the Model Code, to be notified to the Company and the Stock Exchange, were as follows:

(a) Interests in the Company

Name of Director	Nature of Interest	Number of shares ⁽¹⁾	Approximate percentage of shareholding in the Company (%)
Mr. Kenneth Lo ⁽²⁾	Interest in controlled corporation	2,282,273,280	80.00%
	Interest of spouse	760,000	0.03%
Mrs. Yvonne Lo ⁽³⁾	Interest in controlled corporation	2,282,273,280	80.00%
	Founder of a discretionary trust who can influence the trustee	760,000	0.03%
Mr. Andrew Lo ⁽⁴⁾	Beneficial Owner	8,074,080	0.28%
Mr. Dennis Wong(4)	Beneficial Owner	7,497,360	0.26%
Mr. Frankie Wong ⁽⁴⁾	Beneficial Owner	4,806,000	0.17%

Notes:

(1) All positions are long positions.

- (2) Mr. Kenneth Lo holds 50% of the shares of CGL, which in turn holds 2,282,273,280 shares of the Company. Accordingly, Mr. Kenneth Lo is deemed to be interested in the 2,282,273,280 shares held by CGL. Under the SFO, Mr. Kenneth Lo, as the spouse of Mrs. Yvonne Lo, is deemed to be interested in the same number of shares in which Mrs. Yvonne Lo is interested.
- (3) Mrs. Yvonne Lo holds 50% of the shares of CGL, which in turn holds 2,282,273,280 shares of the Company. Accordingly, Mrs. Yvonne Lo is deemed to be interested in the 2,282,273,280 shares held by CGL. Under the SFO, Mrs. Yvonne Lo, as the spouse of Mr. Kenneth Lo, is deemed to be interested in the same number of shares in which Mr. Kenneth Lo is interested. Mrs. Yvonne Lo and her spouse Mr. Kenneth Lo were interested in a total of 760,000 shares held by The Incorporated Trustees of Yuk Ching Charity Trust of which Mrs. Yvonne Lo is a founder and chairman.
- (4) These shares were acquired pursuant to Share Award Scheme A.

42

(b) Interests in Associated Corporations of the Company

Name of Director	Name of associated corporation	Nature of Interest	Number of shares held	Percentage of the issued share capital (%)
Mr. Kenneth Lo	CGL	Beneficial owner	12,000	100%
		Interest of spouse	,	
Mrs. Yvonne Lo	CGL	Beneficial owner Interest of spouse	12,000	100%
Mr. Kenneth Lo	Crystal Group (Hong Kong) Limited	Interest in controlled corporation Interest of spouse	2	100%
Mrs. Yvonne Lo	Crystal Group (Hong Kong) Limited	Interest in controlled corporation Interest of spouse	2	100%
Mr. Kenneth Lo	Crystal Holdings Limited	Interest in controlled corporation Interest of spouse	2	100%
Mrs. Yvonne Lo	Crystal Holdings Limited	Interest in controlled corporation Interest of spouse	2	100%
Mr. Kenneth Lo	Sinotex (Mauritius) Limited	Interest in controlled corporation Interest of spouse	5,000,000	100%
Mrs. Yvonne Lo	Sinotex (Mauritius) Limited	Interest in controlled corporation Interest of spouse	5,000,000	100%
Mr. Kenneth Lo	Jumbo Win Investment Limited	Interest in controlled corporation Interest of spouse	1	100%
Mrs. Yvonne Lo	Jumbo Win Investment	Interest in controlled corporation	1	100%
Mr. Kenneth Lo	Limited Billion Plus Enterprises Limited	Interest of spouse Interest in controlled corporation Interest of spouse	1	100%
Mrs. Yvonne Lo	Billion Plus Enterprises	Interest in controlled corporation Interest of spouse	1	100%
Mr. Kenneth Lo	Sinotex Corporation	Interest in controlled corporation Interest of spouse	1	100%
Mrs. Yvonne Lo	Sinotex Corporation Limited	Interest in controlled corporation Interest of spouse	1	100%
Mr. Kenneth Lo	Sinotex Exports Limited	Interest in controlled corporation Interest of spouse	12,000	100%
Mrs. Yvonne Lo	Sinotex Exports Limited	Interest in controlled corporation Interest of spouse	12,000	100%
Mr. Kenneth Lo	Fashion Fit Limited	Interest in controlled corporation Interest of spouse	1	100%
Mrs. Yvonne Lo	Fashion Fit Limited	Interest in controlled corporation Interest of spouse	1	100%
Mr. Kenneth Lo	Masterknit Limited	Interest in controlled corporation Interest of spouse	1,200,000	60%
Mrs. Yvonne Lo	Masterknit Limited	Interest in controlled corporation Interest of spouse	1,200,000	60%

CRYSTAL INTERNATIONAL GROUP LIMITED

Save as disclosed above, at 31 December 2018, none of the Directors or chief executive of the Company had any interest or short position in the shares or underlying shares or debentures of the Company or any of its associated corporations (within the meaning of Part XV of the SFO) which were required to be notified to the Company and the Stock Exchange pursuant to Divisions 7 and 8 of Part XV of the SFO (including interests or short positions which they had taken or were deemed to have under such provisions of the SFO) or which were required, pursuant to Section 352 of the SFO, to be entered in the register referred to therein, or which were required to be notified to the Company and the Stock Exchange pursuant to the Model Code.

SUBSTANTIAL SHAREHOLDERS' INTERESTS AND SHORT POSITIONS IN SHARES AND UNDERLYING SHARES

At 31 December 2018, the following persons (other than the Directors or chief executive of the Company), were directly or indirectly, interested in 5% or more of the shares or short positions in the shares and the underlying shares of the Company, which are required to be disclosed under provisions of Divisions 2 and 3 of Part XV of the SFO, or which were required, pursuant to Section 336 of the SFO, to be entered in the register referred to therein, were as follows:

Name	Nature of Interest	Number of shares ⁽¹⁾	Approximate percentage of shareholding in the Company (%)
CGL ⁽²⁾	Beneficial owner	2,282,273,280	80.00%

Notes:

(2) CGL is beneficially and wholly-owned by Mr. Kenneth Lo and Mrs. Yvonne Lo (each of them individually holding 50% of CGL's shares). By virtue of the SFO, Mr. Kenneth Lo and Mrs. Yvonne Lo are both deemed to be interested in the shares held by CGL.

Save as disclosed above, at 31 December 2018, the Directors are not aware of any other corporation or individual (other than the Directors or chief executive of the Company) who had an interest or a short position in the shares or underlying shares of the Company as recorded in the register of interests required to be kept pursuant to Section 336 of the SFO.

PUBLIC FLOAT

At the date of this annual report, based on the information that is publicly available to the Company and within the knowledge of the Directors, the Company has maintained the prescribed public float under the Listing Rules and as agreed with the Stock Exchange during the year ended 31 December 2018 and up to the date of this annual report.

CORPORATE GOVERNANCE

Principal corporate governance practices adopted by the Company are set out in the "Corporate Governance Report" section on pages 45 to 60 of this annual report.

AUDIT COMMITTEE

The Audit Committee, together with the management of the Company and the external auditor of the Company, conducted a review of the accounting principles and policies adopted by the Group and the financial statements for the year ended 31 December 2018.

⁽¹⁾ All positions are long positions.

AUDITOR

The consolidated financial statements for the year ended 31 December 2018 have been audited by Deloitte Touche Tohmatsu, who will retire and, being eligible, offer themselves for the re-appointment at the forthcoming AGM of the Company. A resolution for re-appointment of Deloitte Touche Tohmatsu as the independent auditor of the Company will be proposed at the forthcoming AGM.

ENVIRONMENTAL, SOCIAL AND GOVERNANCE REPORT

In 2018, the Group has complied with the "comply or explain" provisions set forth in the Environmental, Social and Governance Reporting Guide. For details, please refer to the 2018 Environmental, Social and Governance Report of Crystal International Group Limited to be published in accordance with the Listing Rules not later than 29 July 2019.

On Behalf of the Board **Lo Lok Fung Kenneth** Chairman 13 March 2019

CORPORATE GOVERNANCE REPORT

CORPORATE GOVERNANCE FRAMEWORK

The Group believes that good corporate governance can enhance its overall effectiveness, and thus create additional value for its shareholders. The Group is committed to maintaining high standards and has applied the Principles that are set out in the CG Code as set out in Appendix 14 of the Listing Rules. The Group's corporate governance practices are based on these Principles. The Board believes that good corporate governance standards are essential in contributing to the provision of a framework for the Group to safeguard the interests of its shareholders, enhance corporate value, formulate its business strategies and policies, and enhance transparency and accountability.

For the financial year ended 31 December 2018, the Group has been in compliance with all the code provisions under the CG Code.

MODEL CODE FOR SECURITIES TRANSACTIONS

The Group has adopted the Model Code set out in Appendix 10 to the Listing Rules as its code of conduct regarding directors' securities transactions. Upon specific enquiries being made of all directors, each of them has confirmed that they have complied with the required standards set out in the Model Code for the year ended 31 December 2018 and up to the date of this annual report.

The Group has established written guidelines for relevant employees with no less exacting terms than the Model Code in respect of securities transactions. No incident of non-compliance with the written guidelines was noted for the year ended 31 December 2018 and up to the date of this annual report.

BOARD OF DIRECTORS

Roles and Responsibilities

The Group endeavours to enhance corporate efficiency and profitability through the Board. The directors recognise their collective and individual responsibility to the shareholders and perform their duties diligently to contribute to positive results for the Group and maximise returns for shareholders.

The functions and duties of the Board include convening general meetings, reviewing and monitoring the training and continuous professional development of the directors and senior management, reviewing the Group's compliance with the Code and disclosures in the Corporate Governance Report, implementing the resolutions passed at general meetings, determining strategies, business and investment plans, formulating the annual financial budget and reviewing as well as approving the financial accounts, and formulating proposals for profit distributions as well as exercising other powers, functions and duties conferred by the Articles of Association. The Board is responsible for performing the functions set out in the code provision D.3.1 of the CG Code. During the year, the Board had reviewed the Company's corporate governance policies and practices, training and continuous professional development of directors and senior management, the Company's policies and practices on compliance with legal and regulatory requirements, the compliance of the Model Code, and the Company's compliance with the CG Code and disclosure in this Corporate Governance Report.

Board Composition

The Board continuously seeks to enhance its effectiveness and to maintain the highest standards of corporate governance. It recognises diversity at Board level is an essential element in maintaining competitive advantage and sustainable development. The Board considers it vital to have the appropriate balance of skills, experience and diversity of perspectives that are needed to support the execution of its business strategies.

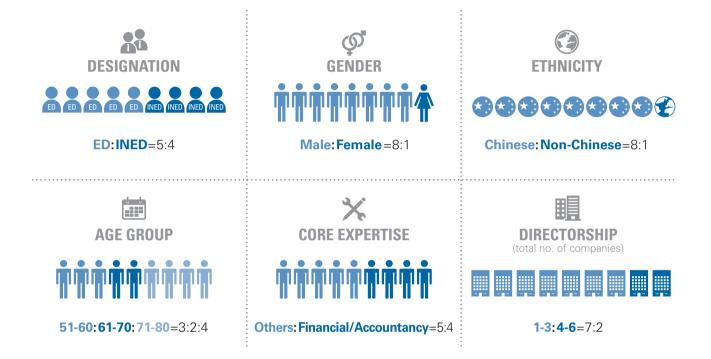
At 31 December 2018, the Board comprised five executive directors and four independent non-executive directors, whose biographical details and family relationships among certain directors are set out in the section headed "Directors and Senior Management" on pages 23 to 30 of this annual report. There are no other material financial, business or relevant relationships among the directors.

	Name of Directors		Relevant Board Committees
Executive Directors (EDs)	Mr. Kenneth Lo	Chairman	NC RC
	Mrs. Yvonne Lo	Vice Chairman	
	Mr. Andrew Lo	Chief Executive Officer	CDC
	Mr. Frankie Wong		CDC
	Mr. Dennis Wong		CDC
Independent Non-executive	Mr. Griffiths		AC NC
Directors (INEDs)	Mr. Tse		AC RC
	Mr. Chang		AC RC CDC
	Mr. Mak		NC RC CDC

The Company has received from all independent non-executive directors an annual confirmation of independence pursuant to Rule 3.13 of the Listing Rules and considers all independent non-executive directors to be independent.

BOARD DIVERSITY

The Group has reviewed and revised the Board Diversity Policy during the year ended 31 December 2018. In designing, reviewing and assessing the Board's composition, board diversity is considered from a number of perspectives, including but not limited to gender, age, cultural and educational background, industry experience, technical and professional skills and/or qualifications, knowledge, length of service and time to be devoted to being a director. The Board strives to ensure that it has the appropriate balance of skills, experience and diversity of perspectives that are required to support the execution of its business strategies and in order for it to be effective. The analysis of the Board's composition at 31 December 2018 is:



Note: Directorship (total number of companies) including the Company but excluding unlisted company(ies) in all countries.

Chairman and Chief Executive Officer ("CEO")

The Chairman of the Board is Mr. Kenneth Lo, and the CEO is Mr. Andrew Lo. The roles of Chairman and CEO are performed by separate individuals, and there is clear division of responsibilities between the Chairman and CEO to ensure a balance of power and authority.

Appointment and Re-election of Directors

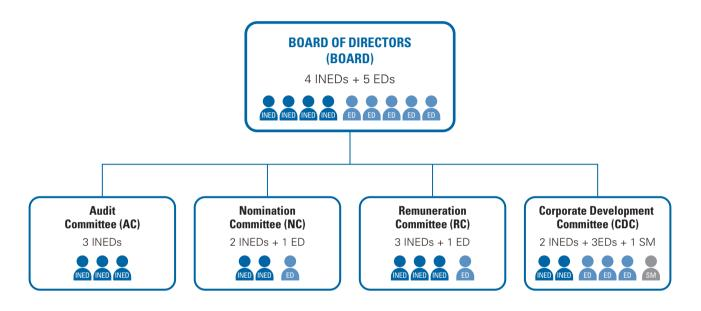
There is a written nomination policy and process (a formal, considered and transparent process) for the selection and appointment of new director(s) and there is a plan in place for orderly succession for appointments. All directors are subject to retirement by rotation at least once every three years.

The independent non-executive directors have letters of appointment from the Company for a fixed term of one year that commenced on 6 October 2017. The letters of appointment were automatically renewed for another twelve months on 6 October 2018. They are subject to retirement by rotation and are eligible for re-election at the AGM.

BOARD COMMITTEES

To oversee particular aspects of the Company's affairs and to assist in the execution of its responsibilities, the Board has established four Committees: the Audit Committee, the Remuneration Committee, the Nomination Committee and the Corporate Development Committee. The Audit Committee only comprises independent non-executive directors as members in order to ensure independence, while the Remuneration Committee and Nomination Committee comprise a majority of independent non-executive directors so that effective independent judgement can be exercised.

The following chart shows the corporate governance structure of the Board at 31 December 2018:



Note: Although the Chief Financial Officer is not a director, he is a member of senior management or senior manager (SM) and is a member of CDC.

The reports of each of the Audit Committee, Remuneration Committee, Nomination Committee and Corporate Development Committee for the year under review are set out on pages 49 to 53 of this report.

In order to comply with the Listing Rules and the CG Code, the terms of reference of each of the Audit Committee, Nomination Committee and Remuneration Committee of the Group and the list of directors and their roles and functions are regularly revised and updated, and are published on the websites of the Group and the Stock Exchange respectively.

49

AUDIT COMMITTEE REPORT

Committee Composition and Meetings

Throughout the year ended 31 December 2018, the Audit Committee comprised three members, each of whom is an independent non-executive director:

- Mr. GRIFFITHS Anthony Nigel Clifton (chairman)
- Mr. CHANG George Ka Ki
- Mr. TSE Man Bun Benny

The Board considers the Audit Committee to have appropriate, relevant financial experience and each member is independent as required by the Listing Rules. The Audit Committee met five times during the year and all members attended each meeting. The Chief Financial Officer and the Head of Internal Audit attend the meetings of the Audit Committee by invitation. There is active contact between the members of the Audit Committee between meetings.

Committee Purpose

The Board revised the terms of reference of the Audit Committee during the year to ensure they complied with the latest changes in the requirements for listed companies issued by the HKEx. In accordance with its current terms of reference (available on the websites of the HKEx and the Company), the main focus of the Audit Committee continues to be:

- Reviewing the financial results and reports.
- Monitoring the internal control environment.
- Assessing the state of the Group' risk management process.
- Receiving reports from the external and internal auditors.

Reviewing the financial results and reports

During the year ended 31 December 2018, the Audit Committee reviewed the Group's audited consolidated financial statements and reports relating to the year ended 31 December 2017 together with the external auditors satisfying itself as to the extent of work done by the external auditors, the consistent application of Group accounting policies, the appropriateness of financial judgements applied and the compliance with Board approved limits of connected party transactions. Similar work was conducted in respect of the unaudited condensed consolidated financial statements and reports issued by the Group for the six months ended 30 June 2018. In view of their material significance to the Group, the Audit Committee has given ongoing attention to the valuation of intangible assets. The Audit Committee was satisfied with the outcome of its various reviews.

The Audit Committee reviewed the Group's audited consolidated financial statements and reports relating to the year ended 31 December 2018 on 12 March 2019.

Monitoring the internal control environment

The Audit Committee reviewed reports from the Internal Audit Department, all of which related to the application of internal controls in different parts of the Group and the responses of management to the points raised. The Audit Committee was satisfied by the responses given and the remedial actions taken. The Audit Committee requires the Internal Audit Department to follow up on the actions proposed to be taken to ensure they have been and continue to be applied. When the Audit Committee considers it appropriate, relevant senior management is invited to meet the Audit Committee for further clarification, discussion and agreement of a programme of additional actions.

Assessing the state of the Group's risk management process

The Group's risk management process is overseen and supervised by the executive committee of the Company and, with the assistance of the Internal Audit Department, the Audit Committee checks that the process is actively in place. In addition, the Audit Committee meets the relevant general manager responsible for cyber security at least once per year to review the defences in place, the number, location and types of attacks that occur and their impact, if any, together with the remedial action taken to improve cyber defences. The Audit Committee also meets the relevant executive directors and the line presidents of the operating divisions annually to review with them at a macro level their issues and concerns with particular reference to risk, its nature, impact and mitigation. The Audit Committee reviews at every one of its regular meetings, the log of complaints raised by whistle blowers and satisfies itself as to the appropriateness of actions taken by management in response to the complaints.

Receiving reports from the external and internal auditors

External auditors

The Audit Committee twice met the external auditors during the year ended 31 December 2018, once without other management present. There was extensive review of the work undertaken by the external auditors and of the points recorded by them in their management letter issued after the audit of the annual consolidated financial statements for year ended 31 December 2017. The Audit Committee also satisfied itself regarding the actions taken and proposed to be taken by management to resolve the points raised. As part of its terms of reference, the Audit Committee reviewed with the external auditors their financial independence and was satisfied in that respect. The Audit Committee received management's comments on the fees proposed to be charged by the external auditors and satisfied itself they were reasonable for the scope of work being undertaken. Consequently, the Audit Committee recommended to the Board that the external auditors be reappointed and this recommendation was endorsed by the Board then confirmed at the Annual General Meeting during 2018.

Internal auditors

The Audit Committee reviews at the beginning of each year the work planned by the Head of Internal Audit for his Department for the year to ensure that, over a number of years, all areas of the Group are audited as regards financial and material internal controls. As the work is carried out, detailed reports are submitted to the Audit Committee for review and comment before being released more generally. The Audit Committee satisfies itself as to the quality and focus of the work done by the Internal Auditors, they have been given appropriate access and co-operation in conducting their work and that senior management is overseeing the implementation of any remedial actions required. Occasionally, the Chief Executive Officer or the Board may require the Internal Audit Department to focus on a short-term, urgent matter and the agreement of the Audit Committee is sought. The Audit Committee may from time to time recommend to the Chief Executive Officer proposals regarding the structure and staffing of the Internal Audit Department.

Other meetings

It is customary for the Audit Committee to meet the Chairman of the Board annually either in its own right or together with the fourth independent non-executive director to discuss its work and observations during the year as well as the major issues confronting the Group in implementing its strategy. In addition, the Audit Committee also meets the Chief Executive Officer annually to discuss its observation and any concerns it may have regarding the internal control system of the Group together with the effectiveness of the risk management process. It also discusses with him the performance of the Internal Audit Department and its Head.

Griffiths Anthony Nigel Clifton

On behalf of the Audit Committee 13 March 2019

REMUNERATION COMMITTEE REPORT

Committee Composition and Meetings

The Remuneration Committee comprises four members:

•	Mr. MAK Wing Sum Alvin (chairman)		independent non-executive director
•	Mr. CHANG George Ka Ki	—	independent non-executive director
•	Mr. TSE Man Bun Benny	_	independent non-executive director
•	Mr. LO Lok Fung Kenneth		executive director and chairman of the Board

The Remuneration Committee met three times during the year ended 31 December 2018 and all members attended each meeting.

Committee Purpose

In accordance with the Remuneration Committee's terms of reference (available on the websites of the HKEx and the Company). The Remuneration Committee has been established:

- To establish and review the policy and structure of the remuneration for the directors and senior management.
- To make recommendations to the Board on the remuneration packages of individual directors and senior management.

Work of the Committee

The Remuneration Committee works in accordance with its terms of reference that can be found on the Company's website.

During the year ended 31 December 2018, the Remuneration Committee discussed and agreed on (a) current remuneration structure and to be considered in determining remuneration for the executive directors and senior management; (b) 2017 and 2018 bonus to be paid to individual executive directors and senior management; and (c) 2018 and 2019 fees and annual salaries of individual independent non-executive directors, executive directors and senior management.

Mak Wing Sum Alvin

On behalf of the Remuneration Committee 13 March 2019

NOMINATION COMMITTEE REPORT

Committee Composition and Meetings

The Nomination Committee comprises three members:

- Mr. LO Lok Fung Kenneth (Chairman) executive director and chairman of the Board
 - Mr. GRIFFITHS Anthony Nigel Clifton independent non-executive director
- Mr. MAK Wing Sum Alvin
 independent non-executive director

The Nomination Committee met three times during the year ended 31 December 2018 and all members attended each meeting.

Committee Purpose

•

The Board revised the terms of reference of the Nomination Committee during the year. In accordance with its current terms of reference (available on the websites of the HKEx and the Company), the Nomination Committee has been established to examine and review for the Company:

Board composition
 Board diversity
 Board succession
 Board effectiveness

and to make recommendations to the Board in these areas for its consideration.

Work of the Committee

The Nomination Committee works in accordance with its current terms of reference that can be found on the Company's website. It keeps under continuous review the composition of the Board, inclusive of its diversity, and its succession.

During the year ended 31 December 2018, the Nomination Committee reviewed its terms of reference to ensure they complied with the latest changes in the requirements for listed companies issued by the Stock Exchange and its recommendations were accepted by the Board. In addition, the Nomination Committee developed a written nomination policy and process for selection and appointment of new director(s) ("**Nomination Policy**") and revised the Board Diversity Policy that were submitted to and approved by the Board during the year.

At least annually, the Nomination Committee reviews the present and future skills, experience, expertise, character and gender diversity the Board needs to possess for the Company to achieve its long-term strategic objectives and its business plans. When the Nomination Committee feels there are gaps in the collective skills, experience, expertise and character of the Board, it will notify the Board of its views and reasoning and also notify the Board of its recommendations as to what, if any, action needs to be taken and when.

In assessing the composition of the Board and its needs to perform effectively, the Nomination Committee has developed working papers on the skills and attributes needed within the Board and by individual Directors. These papers are being reviewed within the Group prior to their adoption by the Nomination Committee for its use in its work.

The Nomination Committee has made a preliminary review of succession within the Board and recommended to the Board the reappointment of various Directors at the Annual General Meeting during 2018. During 2019, the Nomination Committee intends to adopt and apply the skills and attributes papers in its assessment of Board composition, develop medium term succession plans for discussion with the Board and arrange a review of the effectiveness of the performance of the Board and its committees.

Lo Lok Fung Kenneth

On behalf of the Nomination Committee 13 March 2019

CORPORATE DEVELOPMENT COMMITTEE REPORT

Committee Composition and Meetings

The Corporate Development Committee comprises five directors and one senior management:

• Mr. LO Ching Leung Andrew (chairman)	—	executive director and Chief Executive Officer
• Mr. WONG Chi Fai	—	executive director
• Mr. WONG Sing Wah	—	executive director
• Mr. CHANG George Ka Ki	—	independent non-executive director
• Mr. MAK Wing Sum Alvin	—	independent non-executive director
• Mr. Li Wai Kwan	_	Chief Financial Officer, appointed as member on 1 December 2018

The Corporate Development Committee met twice during the year ended 31 December 2018 and all members (except Mr. Li) attended both meetings.

Committee Purpose

In accordance with the Corporate Development Committee's terms of reference, Corporate Development Committee has been established:

- To review and advise the Board on future development opportunities for the Group.
- To challenge the strategic directions in terms of profitability, risks and return on equity.
- To recommend any potential acquisition opportunities for the Board's consideration.
- To review strategies for business expansion, capital expenditure restructuring, organisational model and competency structure for the Board's consideration.

Work of the Committee

During the year ended 31 December 2018, the Corporate Development Committee reviewed the potential corporate development opportunities and strategies for business expansion.

Lo Ching Leung Andrew

On behalf of the Corporate Development Committee 13 March 2019

DIRECTORS' AND SENIOR MANAGEMENT'S REMUNERATION

Details of the emoluments paid or payable to the directors for the year ended 31 December 2018 are as follows:

	Fees US\$′000	Salaries and allowances US\$'000	Performance- based bonuses US\$'000 (note iii)	Retirement benefit schemes contributions US\$'000	Total US\$′000
For the year ended 31 December 2018					
Executive Directors (note i):					
Mr. Kenneth Lo	-	1,004	-	-	1,004
Mrs. Yvonne Lo	-	365	-	-	365
Mr. Andrew Lo (note iv)	-	956	478	23	1,457
Mr. Frankie Wong	-	583	247	32	862
Mr. Dennis Wong	-	791	423	42	1,256
Independent Non-executive Directors (note ii):					
Mr. Griffiths	74	-	-	-	74
Mr. Tse	50	-	-	-	50
Mr. Chang	52	-	-	-	52
Mr. Mak	56	-	-	-	56
	232	3,699	1,148	97	5,176

Notes:

54

(i) The executive directors' emoluments shown above were for their services in connection with the management of the affairs of the Company and the Group.

(ii) The independent non-executive directors' emoluments shown above were for their services as directors of the Company.

(iii) The amounts represent performance-based bonuses paid to the directors to reward their contributions to the Group, based on the performance of the Group.

(iv) Mr. Andrew Lo was also the Chief Executive Officer of the Company during the year ended 31 December 2018.

There was no arrangement under which a director waived or agreed to waive any remuneration for the year ended 31 December 2018.

55

FIVE HIGHEST PAID INDIVIDUALS' EMOLUMENTS AND SENIOR MANAGEMENT REMUNERATION

The five individuals with the highest emoluments in the Group include 3 directors of the Company. The emoluments of the five highest paid individuals are as follows:

	2018 US\$′000
Salaries and allowances	3,531
Performance-based bonuses (note)	1,828
Retirement benefits schemes contributions	95
Share-based payment expenses	194
Total	5,648

Note: The amounts represent performance-based bonuses paid to the five highest paid individuals to reward their contributions to the Group.

Their emoluments were within the following bands (presented in HK\$):

	Number of directors Number of employees	
HK\$6,500,001 to HK\$7,000,000	-	1
HK\$7,500,001 to HK\$8,000,000	1	_
HK\$8,000,001 to HK\$8,500,000	-	1
HK\$9,500,001 to HK\$10,000,000	1	-
HK\$11,000,001 to HK\$11,500,000	1	_
	3	2

During the year ended 31 December 2018, no emoluments were paid by the Group to any of the directors of the Company or the five highest paid individuals as an inducement to join or upon joining the Group or as compensation for loss of office. None of the directors of the Company has waived any emoluments during the year ended 31 December 2018.

SENIOR MANAGEMENT REMUNERATION BY BANDS

The remuneration of the Company's senior management, whose profiles are set out on page 30 of this annual report, for the year ended 31 December 2018 were within the following bands (presented in HK\$):

	Number of senior
	management
HK\$0 to HK\$1,000,000	1
HK\$3,500,001 to HK\$4,000,000	2
HK\$4,000,001 to HK\$4,500,000	1
HK\$6,500,001 to HK\$7,000,000	1

Note: The above remuneration included the remuneration of a resigned senior management and his replacement appointed during the year ended 31 December 2018.

DIRECTORS' CONTINUOUS PROFESSIONAL DEVELOPMENT

Directors participate in appropriate continuous professional development to develop and refresh their knowledge and skills to ensure that their contribution to the Board remains informed and relevant. All directors are encouraged to participate in continuous professional trainings at the Company's expenses. All directors participated in appropriate continuous professional development activities including the Company's in-house update training for directors during the year ended 31 December 2018, and relevant training records have been maintained by the Company for accurate and comprehensive record keeping.

DIRECTORS' ATTENDANCE AND DEVELOPMENT

Details of director's attendance at the Board, board committee meetings, annual general meeting and development program held during the year ended 31 December 2018 are set out in the table below:

Name of Directors	Board ⁽¹⁾	Audit Committee ⁽²⁾	Nomination Committee Numbe	Remuneration Committee er of Meetings Attend	Corporate Development Committee led/Held	2018 AGM	Development Program ⁽³⁾
Executive Directors (EDs)							
Mr. Kenneth Lo	4/4*		3/3*	3/3		1/1	1/1
Mrs. Yvonne Lo	4/4					1/1	1/1
Mr. Andrew Lo	4/4			3/3(4)	2/2*	1/1	1/1
Mr. Frankie Wong	4/4				2/2	1/1	1/1
Mr. Dennis Wong	4/4				2/2	1/1	1/1
Independent Non-executive Directors (INEDs)							
Mr. GRIFFITHS	4/4	5/5*	3/3			0/1	1/1
Mr. TSE	4/4	5/5		3/3		1/1	1/1
Mr. CHANG	4/4	5/5		3/3	2/2	1/1	1/1
Mr. MAK	4/4		3/3	3/3*	2/2	1/1	1/1
Approximate average duration per meeting (hour)	4	2	0.5	1.5	2	1	1.5

*: representing chairman of the Board or relevant board committees.

57

Notes:

- (1) The above figures exclude resolutions in writing signed by all directors, meetings between the Chairman and INEDs without the presence of EDs and the board meetings other than the regular board meetings held quarterly.
- (2) Excluding meetings with the Chairman, CEO, the relevant EDs and the line presidents of the operating divisions.
- (3) In-house update training or continuing professional development program for the Company's directors.
- (4) Although Mr. Andrew Lo is not the member of Remuneration Committee, he (being the CEO) was invited to attend three Remuneration Committee meetings and was prohibited from voting or being counted as part of the quorum.

EXTERNAL AUDITOR

The Group's independent external auditor is Deloitte Touche Tohmatsu. The external auditor is responsible for auditing and forming an independent opinion on the Group's annual consolidated financial statements.

The Audit Committee reviews and monitors the external auditor's independence and objectivity and the effectiveness of the audit process. It receives a report from the external auditor confirming its independence and objectivity and holds meetings with representatives of the external auditor to consider the scope of its fees, and the scope and appropriateness of non-audit services, if any, to be provided by it. The Audit Committee also makes recommendations to the Board on the appointment and retention of the external auditor.

For the year ended 31 December 2018, the total fee paid/payable in respect of services provided by Deloitte Touche Tohmatsu were US\$1.1 million, comprising fees for audit services US\$0.7 million and for non-audit services (including tax filing and advice) US\$0.4 million.

ACCOUNTABILITY AND AUDIT

The directors acknowledge their responsibility to present a balanced, clear and understandable assessment in the consolidated financial statements of the annual and interim reports, other price sensitive announcements and other financial disclosures required under the Listing Rules, and to report to the regulators as well as to disclose information required pursuant to statutory requirements. The statement of the external auditor about its reporting responsibilities on the financial statements is set out in the Independent Auditor's Report. The Group has selected appropriate accounting policies and has applied them consistently based on prudent and reasonable judgements and estimates. When the directors become aware of material uncertainties relating to events or conditions that might cast significant doubt upon the Group's ability to continue as a going concern, such uncertainties would be set out and discussed in detail in this Corporate Governance Report.

The statement of the independent auditor of the Company about its reporting responsibilities and opinion on the consolidated financial statements of the Company for the year ended 31 December 2018 is set out in the Independent Auditor's Report on page 63 of this annual report.

RISK MANAGEMENT AND INTERNAL CONTROL SYSTEMS

The Board is responsible for evaluating and determining the nature and extent of the risks it is willing to take in achieving the Group's strategic objectives, and ensuring the Group establishes and maintains appropriate and effective risk management and internal control systems. The Board oversees management in the design, implementation and monitoring of the risk management and internal control systems, and management provides a confirmation to the Board on the effectiveness of these systems.

The Board oversight of the Company's risk management and internal control systems is ongoing, and the effectiveness of the Company's risk management and internal control systems is reviewed at least annually then reported to the shareholders in a timely manner.

During the year ended 31 December 2018, the Board has conducted a review of the effectiveness of the risk management and internal control systems of the Company and considered them effective and adequate.

The Group has a written risk assessment process to identify, evaluate and manage significant risks. The Group uses a risk ranking process involving analysis of the likelihood of occurrence and impact of each identified risk to enable the management to prioritise the identified risks and assign risk owners. Based on the risk ranking classification, the management will analyse the measures that have been entered in the risk response table based on risk priorities. All high risk items are reduced or managed by mitigating actions while all medium risk items are considered for mitigation which is subject to a cost-and-benefit analysis. Risk strategies are then implemented by avoiding, transferring, mitigating or accepting the risk identified. The residual risk is evaluated and monitored. Key risks are reviewed by the executive committee chaired by the CEO on a semi-annual basis.

The Board has conducted its annual review of the effectiveness of the system of internal control (including financial, operational and compliance control) and risk management at 31 December 2018, has discovered no material defect in internal control, and considered the existing system to be effective and adequate. The Company also had adequate resources, qualified staff, training courses and budgets in its accounting, internal audit and financial reporting functions.

The Board acknowledges that it is responsible for the risk management and internal control systems and for reviewing their effectiveness and such systems have been designed to manage rather than eliminate the risk of failure to achieve business objectives, and can only provide reasonable and not absolute assurance against material misstatement or loss.

INTERNAL AUDIT

Reporting to the Audit Committee, the Internal Audit department provides necessary information to assist management and the Audit Committee to assess the effectiveness of the risk management and internal control systems in order to achieve the business objectives and corporate governance requirements of the Group. Internal auditors conduct or support investigations, as required or directed from time to time by the Board or the Audit Committee.

INSIDE INFORMATION

The Group has reviewed and revised the policy and procedures for the handling and dissemination of inside information during the year ended 31 December 2018. The policy provides a general guide to directors, officers, senior management and relevant employees in handling confidential information, monitoring information disclosure and replying to enquiries. Control procedures are implemented to ensure that unauthorised access and use of inside information are strictly prohibited.



COMPANY SECRETARY

Mr. Lee King Fai resigned as Company Secretary with effect from 1 December 2018 and Mr. Li is appointed as Company Secretary with effect from 1 December 2018. He reports directly to the Board and is responsible for providing updated and timely information to all Directors.

For the year ended 31 December 2018, Mr. Li has confirmed that he has complied with the training requirements under Rule 3.29 of the Listing Rules.

SHAREHOLDERS' RIGHTS

The Group aims to establish fair and transparent procedures to enable all shareholders an equal opportunity to exercise their rights in an informed manner and communicate efficiently with the Group. Under the Articles of Association and the relevant policies and procedures of the Group, the shareholders have, among others, the following rights:

Convene an Extraordinary General Meeting

General meetings shall be convened on the written requisition of any two or more members deposited at the principal office of the Company in Hong Kong (3/F, Crystal Industrial Building, 71 How Ming Street, Kwun Tong, Kowloon, Hong Kong) or, in the event the Company ceases to have a principal office, the registered office specifying the objects of the meeting and signed by the requisitionists, provided that such requisitionists held at the date of deposit of the requisition not less than one-tenth of the paid up capital of the Company carrying the right to vote at general meetings of the Company. General meetings may also be convened on the written requisition of any one member which is a recognised clearing house (or its nominee(s)) deposited at the principal office of the Company in Hong Kong (3/F, Crystal Industrial Building, 71 How Ming Street, Kwun Tong, Kowloon, Hong Kong) or, in the event the Company ceases to have a principal office, the registered office specifying the objects of the meeting and signed by the requisitionist, provided that such requisitionist held at the date of deposit of the requisition not less than one-tenth of the paid up capital of the Company carrying the right to vote at general meetings of the Company. If the Board does not within 21 days from the date of deposit of the requisition proceed duly to convene the meeting to be held within a further 21 days, the requisitionist(s) themselves or any of them representing more than one-half of the total voting rights of all of them, may convene the general meeting in the same manner, as nearly as possible, as that in which meetings may be convened by the Board provided that any meeting so convened shall not be held after the expiration of three months from the date of deposit of the requisition, and all reasonable expenses incurred by the requisitionist(s) as a result of the failure of the Board shall be reimbursed to them by the Company. The Company will take appropriate action and make all necessary arrangements in accordance with the requirements of Article 12.3 of the Company's Articles of Association once a valid requisition is received.

Propose a Person for Election as a Director

The Company has adopted the procedures for shareholders to propose a person for election as a director with effect from the Listing Date. The procedures are available on the Group's website.

COMMUNICATION WITH SHAREHOLDERS AND INVESTOR RELATIONS

Pursuant to the code provision E.1.2 as set out in the CG Code, the Company has invited representatives of the external auditor of the Company to attend the AGM of the Company to be convened on 5 June 2019 to answer shareholders' questions relating to the conduct of the audit, the preparation and content of the auditors' report, the accounting policies and auditor independence.

The Board recognises the importance of communication with its shareholders and investors. The Company has established an Investor Relations Department to communicate with research analysts, institutional investors and shareholders in an on-going and timely manner, providing them necessary information, data and services to understand the Company's operations, strategies and development. The Company also issues press releases from time to time and responds to requests for information and queries from the investment community. Current information about the Company including the annual report, announcements, circulars and press releases can be downloaded from the Company's website (www.crystalgroup.com). Enquiries may be put to the Board by either contacting the Investor Relations Department through email at ir@crystalgroup.com or raising questions at a general meeting.

CONSTITUTIONAL DOCUMENT

The Company's Memorandum and Articles of Association (M&A) were amended and restated at 6 October 2017 with effect from the Listing Date. There has been no change on the M&A during the year ended 31 December 2018 and a copy of the M&A is available on the websites of the Company and the Stock Exchange.

GLOSSARY ⁽¹⁾

"Annual General Meeting" or "AGM"	the annual general meeting of the Company
"Articles of Association"	the articles of association of the Company restated at 6 October 2017
"Audit Committee" or "AC"	the Audit Committee of the Company
"Board"	the board of directors of the Company
"Board Diversity Policy"	the policy on board diversity of the Company
"Chief Executive Officer" or "CEO"	chief executive officer of the Group
"CG Code"	the Corporate Governance Code
"CGL"	Crystal Group Limited
"Chairman"	the chairman of the Board (unless the context requires otherwise)
"Company Secretary"	company secretary of the Company
"Chief Financial Officer"	chief financial officer of the Group
"Corporate Development Committee" or "CDC"	the Corporate Development Committee of the Company
"СРТРР"	the Comprehensive and Progressive Agreement for Trans-Pacific Partnership
"Crystal International" or "Company", or "We", or "our", or "us"	Crystal International Group Limited, a company incorporated in Bermuda with limited liability and registered by way of continuation in the Cayman Islands with limited liability, the Shares of which are listed on the Main Board of the Stock Exchange
"Director(s)"	the director(s) of the Company
"Executive Directors" or "EDs"	executive directors of the Company (unless the context requires otherwise)
"Group" or "Crystal Group"	the Company and/or its subsidiaries
"HK\$"	Hong Kong dollars
"Hong Kong"	the Hong Kong Special Administrative Region of the People's Republic of China
"Incentive Shares"	128 shares of the Company transferred from Crystal Group Limited to eligible employees pursuant to Share Award Scheme A on 28 December 2016
"Independent Non-executive Directors" or "INEDs"	independent non-executive directors of the Company (unless the context requires otherwise)
"IPO"	Initial Public Offering
"LCMP"	Low Carbon Manufacturing Programme
"Leases with Shareholders' Entities"	the leases with the entities as listed in the table in page 35
"Listing Date"	3 November 2017
"Listing Rules"	the Rules Governing the Listing of Securities on the Stock Exchange
"Masterknit"	Masterknit Limited
"Model Code"	the Model Code for Securities Transactions by directors of Listed Companies
"MPF Scheme"	Mandatory Provident Fund Scheme
"Mr. Andrew Lo"	Mr. Lo Ching Leung Andrew

"Mr. Chang"	Mr. Chang George Ka Ki
"Mr. Dennis Wong"	Mr. Wong Sing Wah
"Mr. Eddie Lo"	Mr. Lo Wing Sing Eddie
"Mr. Frankie Wong"	Mr. Wong Chi Fai
"Mr. Griffiths"	Mr. Griffiths Anthony Nigel Clifton
"Mr. Howard Lo"	Mr. Lo Howard Ching Ho
"Mr. Kenneth Lo"	Mr. Lo Lok Fung Kenneth
"Mr. Li"	Mr. Li Wai Kwan
"Mr. Mak"	Mr. Mak Wing Sum Alvin
"Mr. Tse"	Mr. Tse Man Bun Benny
"Mr. Wong"	Mr. Wong Ho
"Mrs. Yvonne Lo"	Mrs. Lo Choy Yuk Ching Yvonne
"Nomination Committee" or "NC"	the Nomination Committee of the Company
"Nomination Policy"	a written nomination policy and process for selection and appointment of new director(s) of the Company
"Ordinary Share"	ordinary share(s) of HK\$0.01 each in the issued capital of the Company or if there has been a subsequent sub-division, consolidation, reclassification or reconstruction of the share capital of the Company, shares forming part of the ordinary equity share capital of the Company
"PRC" or "China"	the People's Republic of China
"Principles"	the principles of good corporate governance (unless the context requires otherwise)
"RMB"	the Renminbi
"SFO"	the Securities and Futures Ordinance
"Share Award Scheme A"	the Company's share award scheme adopted on 28 December 2016
"Share Award Scheme B"	the Company's share award scheme adopted in April 2017
"Remuneration Committee" or "RC"	the Remuneration Committee of the Company
"Shareholder Entities"	entitles controlled by the Controlling Shareholders (collectively refers to Mr. Kenneth Lo, Mrs. Yvonne Lo and CGL)
"Shareholder(s)"	the holder(s) of ordinary share(s) of HK\$0.01 each in the issued capital of the Company
"SM"	senior management or senior manager of the Company
"Stock Exchange", "Hong Kong Stock Exchange" or "HKEx"	the Stock Exchange of Hong Kong Limited
"Trustee"	independent professional trustee
"U.K."	the United Kingdom
"US\$"	US Dollars
"United States" or "USA" or "U.S."	the United States of America
"Vice Chairman"	vice chairman of the Board

INDEPENDENT AUDITOR'S REPORT 獨立核數師報告

Deloitte.

TO THE SHAREHOLDERS OF CRYSTAL INTERNATIONAL GROUP LIMITED

(incorporated in Bermuda with limited liability and registered by way of continuation in the Cayman Islands)

OPINION

We have audited the consolidated financial statements of Crystal International Group Limited (the "**Company**") and its subsidiaries (collectively referred to as the "**Group**") set out on pages 71 to 189, which comprise the consolidated statement of financial position at 31 December 2018, and the consolidated statement of profit or loss and other comprehensive income, consolidated statement of changes in equity and consolidated statement of cash flows for the year then ended, and notes to the consolidated financial statements, including a summary of significant accounting policies.

In our opinion, the consolidated financial statements give a true and fair view of the consolidated financial position of the Group at 31 December 2018, and of its consolidated financial performance and its consolidated cash flows for the year then ended in accordance with International Financial Reporting Standards ("**IFRSs**") and have been properly prepared in compliance with the disclosure requirements of the Hong Kong Companies Ordinance.

BASIS FOR OPINION

We conducted our audit in accordance with International Standards on Auditing ("**ISAs**"). Our responsibilities under those standards are further described in the Auditor's Responsibilities for the Audit of the Consolidated Financial Statements section of our report. We are independent of the Group in accordance with the International Ethics Standards Board for Accountants' Code of Ethics for Professional Accountants (the "**Code**"), and we have fulfilled our other ethical responsibilities in accordance with the Code. We believe that the audit evidence we have obtained is sufficient and appropriate to provide a basis for our opinion.



致晶苑國際集團有限公司各股東

(於百慕達註冊成立的有限公司並以存續方式 於開曼群島註冊)

意見

我們已審計載於第71至189頁的晶苑國際集 團有限公司(「貴公司」)及其附屬公司(統稱「貴 集團」)綜合財務報表,包括於二零一八年十二 月三十一日的綜合財務狀況表,及截至當日止 年度的綜合損益及其他全面收入表、綜合權益 變動表及綜合現金流量表,以及綜合財務報表 附註,包括主要會計政策概要。

我們認為,該等綜合財務報表已根據國際財務 報告準則(「**國際財務報告準則**」)真實而中肯地 反映了 貴集團於二零一八年十二月三十一日 的綜合財務狀況,以及其截至當日止年度的綜 合財務表現及綜合現金流量,並已遵照香港公 司條例的披露規定妥為擬備。

意見依據

我們已根據《國際審計準則》(「**國際審計準則**」) 進行審計。我們在該等準則下承擔的責任已在 本報告「核數師就審計綜合財務報表須承擔的 責任」一節作進一步闡述。根據國際會計師職 業道德準則理事會頒佈的《專業會計師職業道 德守則》(「**守則**」),我們獨立於 貴集團,並 已履行守則中的其他專業道德責任。我們相 信,我們所獲得的審計憑證能充足及適當地為 我們的審計意見提供基礎。

KEY AUDIT MATTERS

Key audit matters are those matters that, in our professional judgment, were of most significance in our audit of the consolidated financial statements of the current period. These matters were addressed in the context of our audit of the consolidated financial statements as a whole, and in forming our opinion thereon, and we do not provide a separate opinion on these matters.

Key audit matter 關鍵審計事項

Impairment assessment of goodwill and an intangible asset with indefinite useful life 商譽及具無限可使用年期無形資產的減值評估

We identified the impairment assessment of goodwill and an intangible asset with indefinite useful life, namely brand name, which are allocated to the cash-generating unit ("**CGU**") of Vista Corp Holdings Limited ("**Vista**") as a key audit matter because of the significance of the balances to the consolidated statement of financial position as a whole and the significant degree of judgment made by management in the assessment process.

我們已識別商譽及具無限可使用年期無形資產(即分配至Vista Corp Holdings Limited(「**Vista**」)的現金產生單位(「**現金產生單位**」)的品牌) 的減值評估作為關鍵審計事項,是由於結餘對綜合財務狀況表整體的 重要性以及管理層所作判斷在評估過程中的重要程度。

Determining whether goodwill and the intangible asset with indefinite useful life are impaired requires management's estimation of the value in use of the CGU business to which the goodwill and the intangible asset with indefinite useful life have been allocated. The value in use calculation requires the management of the Group to estimate the future cash flows expected to arise from the CGU which includes key assumptions for cash flow projections, including yearly growth rates of revenue, gross margin, discount rate and management's expectation of market conditions. Where the actual future cash flows are less than expected, a material impairment loss may arise.

在釐定商譽及具無限可使用年期無形資產是否減值時需要管理層作出 對已獲分配商譽及具無限可使用年期無形資產的現金產生單位業務使 用價值的估計。使用價值計算需要 貴集團管理層估計現金產生單位預 期會產生的未來現金流量,包括就現金流量預測的關鍵假設(包括收益 年增長率、毛利率、貼現率及管理層對市況的預期)。倘實際未來現金 流量少於預期,可能產生重大減值虧損。

關鍵審計事項

關鍵審計事項是根據我們的專業判斷,認為對 本期綜合財務報表的審計最為重要的事項。這 些事項是在我們審計整體綜合財務報表及出具 意見時進行處理的。我們不會對這些事項提供 單獨的意見。

How our audit addressed the key audit matter 我們的審計如何處理關鍵審計事項

Our procedures in relation to the impairment assessment of goodwill and the intangible asset with indefinite useful life included: 我們有關商譽及具無限可使用年期無形資產的 減值評估的審計程序包括:

 Understanding the entity's key control in relation to the impairment assessment of goodwill and the intangible asset with indefinite useful life, including the process of preparation of the future cash flow projections and key assumptions adopted by management in the cash flow projections;

> 了解實體對商譽及具無限可使用年期無 形資產的減值評估的關鍵控制,包括編 製未來現金流量預測的過程及管理層在 現金流量預測過程中採納的關鍵假設;

 Evaluating the appropriateness of the key assumptions in the cash flow projections, including yearly growth rates of revenue, gross margin and management's expectation of market conditions by reference to the historical performance, future business plan of the Group as well as industrial trends; 評估現金流量預測的關鍵假設(包括收益 年增長率、毛利率以及管理層參考過往 表現、 貴集團未來業務計劃及行業趨勢 後對市況的預期)是否適當;

INDEPENDENT AUDITOR'S REPORT 獨立核數師報告

Key audit matter 關鍵審計事項

Impairment assessment of goodwill and an intangible asset with indefinite useful life (Continued) 商譽及具無限可使用年期無形資產的減值評估(續)

As set out in notes 14 and 15 to the consolidated financial statements, the carrying amounts of goodwill and the intangible asset with indefinite useful life are US\$74,941,000 and US\$31,777,000, respectively, at 31 December 2018.

如綜合財務報表附註14及15所載,商譽及具無限可使用年期無形資產 於二零一八年十二月三十一日的賬面值分別為74,941,000美元及 31,777,000美元。

The management of the Group determined that there was no impairment in the CGU containing goodwill and the intangible asset with indefinite useful life during the year ended 31 December 2018. 貴集團管理層確定,截至二零一八年十二月三十一日止年度內含商譽 及具無限可使用年期無形資產的現金產生單位並無減值。 How our audit addressed the key audit matter 我們的審計如何處理關鍵審計事項

 Involving our internal valuation expert to evaluate the appropriateness of the valuation methodology and the reasonableness of the discount rate used by management by performing recalculations based on market data and certain company specific parameters; 邀請我們的內部估值專家通過以市場數 據及若干公司特定參數為基礎的重新計 算評估管理層採用的估值方法是否適當 及貼現率是否合理;

 Obtain the sensitivity analysis performed by management and assessing the extent of impact on the value in use; and 取得管理層進行的敏感度分析並評估對 使用價值的影響程度;及

 Evaluating the historical accuracy of the forecasted cash flows by comparing them to actual results in the current year.

> 通過將經預測現金流量與本年度實際結 果進行比較評估其過往準確性。

INDEPENDENT AUDITOR'S REPORT 獨立核數師報告

Key audit matter 關鍵審計事項

Assessment of the net realisable value of inventories 評估存貨的可變現淨值

We identified the assessment of the net realisable value of inventories as a key audit matter due to the significance of the balance to the consolidated statement of financial position as a whole and the management judgment involved in the determination of the net realisable value.

我們已識別存貨的可變現淨值評估為關鍵審計事項,是由於結餘對綜 合財務狀況表整體的重要性以及在釐定可變現淨值過程中所涉及的管 理層判斷的重要性。

As disclosed in notes 4 and 18 to the consolidated financial statements, inventories are carried at US\$277,807,000, which represent approximately 30% and 15% of the Group's current assets and total assets at 31 December 2018, respectively. An expense of US\$9,293,000 was recognised in profit or loss to write down the cost of inventories to their net realisable values during the year ended 31 December 2018.

如綜合財務報表附註4及18所披露,於二零一八年十二月三十一日, 存貨以277,807,000美元入賬,分別佔 貴集團流動資產及資產總值約 30%及15%。截至二零一八年十二月三十一日止年度,9,293,000美元 的開支於損益確認,撇減存貨成本至其可變現淨值。

As disclosed in note 4 to the consolidated financial statements, the management identified slow-moving and obsolete inventories based on the aged analysis of inventory and recent or subsequent usages/ sales and determined the write-down of inventories based on latest selling prices and market conditions.

如綜合財務報表附註4所披露,管理層根據存貨賬齡分析以及近期或其後的用途/銷售,識別滯銷及陳舊存貨,並根據最新售價及市況釐定存 貨的撇減。 How our audit addressed the key audit matter 我們的審計如何處理關鍵審計事項

Our procedures in relation to the assessment of the net realisable value of inventories included:

我們有關存貨的可變現淨值評估的審計程序包 括:

 Obtaining an understanding of the management's process in identifying slow-moving and obsolete inventories and determining the net realisable value of inventories;

> 了解管理層識別滯銷及陳舊存貨以及釐 定存貨的可變現淨值的過程;

- Engaging our internal IT specialists to test the accuracy of the inventories aging list in the system generated report and assessing whether slow-moving and obsolete inventories were properly identified after taking into account subsequent sales of finished goods and subsequent usage and consumption of raw materials and work in progress; 委聘我們的內部IT專家對系統生成報告 中的存貨賬齡名單的準確性進行測試, 並評估滯銷及陳舊存貨是否在計及製成 品其後銷量以及原材料及在製品其後用 途及消耗量後被妥善識別:
- Comparing the actual selling prices of finished goods subsequent to year end, on a sample basis, to their carrying amounts to check whether the finished goods are stated at the lower of cost and net realisable value; and 以抽樣法將製成品於年末後的實際售價 與其賬面值進行比較,核查製成品是否 按成本與可變現淨值中的較低者列賬; 及
- Assessing the historical accuracy of the write-down of inventories to evaluate the appropriateness of the basis used by management in the current year. 評估存貨撇減的過往準確性,以評估管 理層於本年度採用的基準是否適當。

OTHER INFORMATION

The directors of the Company are responsible for the other information. The other information comprises the information included in the annual report, but does not include the consolidated financial statements and our auditor's report thereon.

Our opinion on the consolidated financial statements does not cover the other information and we do not express any form of assurance conclusion thereon.

In connection with our audit of the consolidated financial statements, our responsibility is to read the other information and, in doing so, consider whether the other information is materially inconsistent with the consolidated financial statements or our knowledge obtained in the audit or otherwise appears to be materially misstated. If, based on the work we have performed, we conclude that there is a material misstatement of this other information, we are required to report that fact. We have nothing to report in this regard.

RESPONSIBILITIES OF DIRECTORS AND THOSE CHARGED WITH GOVERNANCE FOR THE CONSOLIDATED FINANCIAL STATEMENTS

The directors of the Company are responsible for the preparation of the consolidated financial statements that give a true and fair view in accordance with IFRSs and the disclosure requirements of the Hong Kong Companies Ordinance, and for such internal control as the directors determine is necessary to enable the preparation of consolidated financial statements that are free from material misstatement, whether due to fraud or error.

In preparing the consolidated financial statements, the directors are responsible for assessing the Group's ability to continue as a going concern, disclosing, as applicable, matters related to going concern and using the going concern basis of accounting unless the directors either intend to liquidate the Group or to cease operations, or have no realistic alternative but to do so.

Those charged with governance are responsible for overseeing the Group's financial reporting process.

其他資料

貴公司董事須對其他資料負責。其他資料包括 刊載於年報內的資料,但不包括綜合財務報表 及我們的核數師報告。

我們對綜合財務報表的意見並不涵蓋其他資 料,我們亦不對該等其他資料發表任何形式的 鑒證結論。

就我們對綜合財務報表的審計而言,我們的責 任是閱讀其他資料,在此過程中,考慮其他資 料是否與綜合財務報表或我們在審計過程中所 了解的情況存在重大抵觸或者似乎存在重大錯 誤陳述的情況。基於我們已執行的工作,如果 我們認為其他資料存在重大錯誤陳述,我們需 要報告該事實。在這方面,我們沒有任何報 告。

董事及治理層就綜合財務報 表須承擔的責任

貴公司董事須負責根據國際財務報告準則及香 港公司條例的披露規定擬備真實而中肯的綜合 財務報表,並對其認為為使綜合財務報表的擬 備不存在由於欺詐或錯誤而導致的重大錯誤陳 述所需的內部監控負責。

在擬備綜合財務報表時,董事負責評估 貴集 團持續經營的能力,並在適用情況下披露與持 續經營有關的事項,以及使用持續經營為會計 基礎,除非董事有意將 貴集團清盤或停止經 營,或別無其他實際的替代方案。

治理層須負責監督 貴集團的財務報告過程。

AUDITOR'S RESPONSIBILITIES FOR THE AUDIT OF THE CONSOLIDATED FINANCIAL STATEMENTS

Our objectives are to obtain reasonable assurance about whether the consolidated financial statements as a whole are free from material misstatement, whether due to fraud or error, and to issue an auditor's report that includes our opinion solely to you, as a body, in accordance with our agreed terms of engagement and for no other purpose. We do not assume responsibility towards or accept liability to any other person for the contents of this report. Reasonable assurance is a high level of assurance, but is not a guarantee that an audit conducted in accordance with ISAs will always detect a material misstatement when it exists. Misstatements can arise from fraud or error and are considered material if, individually or in the aggregate, they could reasonably be expected to influence the economic decisions of users taken on the basis of these consolidated financial statements.

As part of an audit in accordance with ISAs, we exercise professional judgment and maintain professional skepticism throughout the audit. We also:

- Identify and assess the risks of material misstatement of the consolidated financial statements, whether due to fraud or error, design and perform audit procedures responsive to those risks, and obtain audit evidence that is sufficient and appropriate to provide a basis for our opinion. The risk of not detecting a material misstatement resulting from fraud is higher than for one resulting from error, as fraud may involve collusion, forgery, intentional omissions, misrepresentations, or the override of internal control.
- Obtain an understanding of internal control relevant to the audit in order to design audit procedures that are appropriate in the circumstances, but not for the purpose of expressing an opinion on the effectiveness of the Group's internal control.
- Evaluate the appropriateness of accounting policies used and the reasonableness of accounting estimates and related disclosures made by the directors.

核數師就審計綜合財務報表 須承擔的責任

我們的目標,是對綜合財務報表整體是否不存 在由於欺詐或錯誤而導致的重大錯誤陳述取得 合理保證,並按照我們商定的業務條款僅向全 體股東出具包括我們意見的核數師報告。除此 以外,我們的報告不可用作其他用途。我們並 不就本報告之內容對任何其他人士承擔任何責 任或負上任何義務。合理保證是高水準的保 證,但不能保證按照國際審計準則進行的審 計,在某一重大錯誤陳述存在時總能發現。錯 誤陳述可以由欺詐或錯誤引起,如果合理預期 它們單獨或匯總起來可能影響綜合財務報表使 用者依賴財務報表所作出的經濟決定,則有關 的錯誤陳述可被視作重大。

在根據國際審計準則進行審計的過程中,我們 運用了專業判斷,保持了專業懷疑態度。我們 亦:

- 識別和評估由於欺詐或錯誤而導致綜合 財務報表存在重大錯誤陳述的風險,設 計及執行審計程序以應對這些風險,以 及獲取充足和適當的審計憑證,作為我 們意見的基礎。由於欺詐可能涉及串 謀、偽造、蓄意遺漏、虛假陳述,或凌 駕於內部監控之上,因此未能發現因欺 詐而導致的重大錯誤陳述的風險高於未 能發現因錯誤而導致的重大錯誤陳述的 風險。
- 了解與審計相關的內部監控,以設計適 當的審計程序,但目的並非對 貴集團 內部監控的有效性發表意見。
- 評價董事所採用會計政策的恰當性及作 出會計估計和相關披露的合理性。

INDEPENDENT AUDITOR'S REPORT 獨立核數師報告

- Conclude on the appropriateness of the directors' use of the going concern basis of accounting and, based on the audit evidence obtained, whether a material uncertainty exists related to events or conditions that may cast significant doubt on the Group's ability to continue as a going concern. If we conclude that a material uncertainty exists, we are required to draw attention in our auditor's report to the related disclosures in the consolidated financial statements or, if such disclosures are inadequate, to modify our opinion. Our conclusions are based on the audit evidence obtained up to the date of our auditor's report. However, future events or conditions may cause the Group to cease to continue as a going concern.
- Evaluate the overall presentation, structure and content of the consolidated financial statements, including the disclosures, and whether the consolidated financial statements represent the underlying transactions and events in a manner that achieves fair presentation.
- Obtain sufficient appropriate audit evidence regarding the financial information of the entities or business activities within the Group to express an opinion on the consolidated financial statements. We are responsible for the direction, supervision and performance of the group audit. We remain solely responsible for our audit opinion.

We communicate with those charged with governance regarding, among other matters, the planned scope and timing of the audit and significant audit findings, including any significant deficiencies in internal control that we identify during our audit.

We also provide those charged with governance with a statement that we have complied with relevant ethical requirements regarding independence, and to communicate with them all relationships and other matters that may reasonably be thought to bear on our independence, and where applicable, related safeguards.

- 對董事採用持續經營會計基礎的恰當性 作出結論。根據所獲取的審計憑證,確 定是否存在與事項或情況有關的重大不 確定性,從而可能導致對 貴集團的持 續經營能力產生重大疑慮。如果我們認 為存在重大不確定性,則有必要在核數 師報告中提請使用者注意綜合財務報表 中的相關披露。假若有關的披露不足, 則我們應當發表非無保留意見。我們的 結論是基於核數師報告日止所取得的審 計憑證。然而,未來事項或情況可能導 致 貴集團不能持續經營。
- 評價綜合財務報表的整體列報方式、結構和內容,包括披露,以及綜合財務報表是否中肯反映交易和事項。
- 就 貴集團內實體或業務活動的財務資料獲取充足、適當的審計憑證,以對綜合財務報表發表意見。我們負責 貴集團審計的方向、監督和執行。我們為審計意見承擔全部責任。

除其他事項外,我們與治理層溝通了計劃的審 計範圍、時間安排、重大審計發現等,包括我 們在審計中識別出內部監控的任何重大缺陷。

我們還向治理層提交聲明,說明我們已符合有 關獨立性的相關專業道德要求,並與他們溝通 有可能合理地被認為會影響我們獨立性的所有 關係和其他事項,以及在適用的情況下,相關 的防範措施。

INDEPENDENT AUDITOR'S REPORT 獨立核數師報告

From the matters communicated with those charged with governance, we determine those matters that were of most significance in the audit of the consolidated financial statements of the current period and are therefore the key audit matters. We describe these matters in our auditor's report unless law or regulation precludes public disclosure about the matter or when, in extremely rare circumstances, we determine that a matter should not be communicated in our report because the adverse consequences of doing so would reasonably be expected to outweigh the public interest benefits of such communication.

The engagement partner on the audit resulting in the independent auditor's report is Tse Fung Chun.

從與治理層溝通的事項中,我們確定哪些事項 對本期綜合財務報表的審計最為重要,因而構 成關鍵審計事項。我們在核數師報告中描述這 些事項,除非法律法規不允許公開披露這些事 項,或在極端罕見的情況下,如果合理預期在 我們報告中溝通某事項造成的負面後果超過產 生的公眾利益,我們決定不應在報告中溝通該 事項。

出具本獨立核數師報告的審計項目合夥人是謝 鳳珍。

Deloitte Touche Tohmatsu

Certified Public Accountants Hong Kong 13 March 2019 德勤●關黃陳方會計師行
 執業會計師
 香港
 二零一九年三月十三日

CONSOLIDATED STATEMENT OF PROFIT OR LOSS AND OTHER COMPREHENSIVE INCOME 綜合損益及其他全面收入表

For the year ended 31 December 2018 截至二零一八年十二月三十一日止年度

1

			2018	2017	
			二零一八年	二零一七年	
		Notes	US\$′000	US\$'000	
		附註	千美元	千美元	
Revenue	收益	5	2,495,966	2,177,994	
Cost of sales	銷售成本		(2,026,244)	(1,735,583)	
Gross profit	毛利		469,722	442,411	
Other income, gains or losses	其他收入、收益或虧損		15,164	9,297	
Selling and distribution expenses	銷售及分銷開支		(42,836)	(39,710)	
Administrative and other expenses	行政及其他開支		(255,814)	(218,393)	
Finance costs	融資成本		(17,859)	(16,565)	
Share of results of an associate	分佔一間聯營公司業績		1,623	(2,669)	
Profit before tax	除税前溢利	6	170,000	174,371	
Income tax expense	所得税開支	8	(20,808)	(25,854)	
Profit for the year	年內溢利		149,192	148,517	
i					
Other comprehensive (expense) income	其他全面(開支)收入				
Item that may be reclassified	其後可重新分類至損益的項目:				
subsequently to profit or loss:					
Exchange difference arising on translation of	換算海外業務產生的匯兑差額				
foreign operations			(23,266)	14,070	
Items that will not be reclassified	其後不會重新分類至損益的				
subsequently to profit or loss:	項目:				
Remeasurement of defined benefit liabilities			(178)	5,265	
Deferred tax expense arising on	定額福利負債產生的遞延税項			-,	
defined benefit liabilities	開支		(105)	(1,027)	
Surplus on revaluation of properties	物業重估盈餘		6,582	8,636	
Deferred tax expense arising on revaluation	物業重估產生的遞延税項開支				
of properties			(1,416)	(1,670)	
			4,883	11,204	
Other comprehensive (expense) income	年內其他全面(開支)收入				
for the year			(18,383)	25,274	
Total comprehensive income for the year	年內全面收入總額		130,809	173,791	

CONSOLIDATED STATEMENT OF PROFIT OR LOSS AND OTHER COMPREHENSIVE INCOME 综合損益及其他全面收入表

For the year ended 31 December 2018 截至二零一八年十二月三十一日止年度

			2018	2017
			二零一八年	二零一七年
		Note	US\$'000	US\$'000
		附註	千美元	千美元
Profit for the year attributable to:	以下人士應佔年內溢利: 本公司擁在 /		140 100	140,400
Owners of the Company	本公司擁有人		149,192	148,429
Non-controlling interests	非控股權益		-	88
			149,192	148,517
Total comprehensive income for the year attributable to:	以下人士應佔全面收入總額:			
Owners of the Company	本公司擁有人		130,809	173,703
Non-controlling interests	非控股權益		-	88
			130,809	173,791
Earnings per share for profit attributable to	本公司擁有人應佔溢利的			
the owners of the Company (US cents)	每股盈利(美仙)	9		
— basic	— 基本		5.24	6.20
-11	100 立立		F 00	0.00
— diluted	—— 攤薄		5.23	6.20
			·/	

CONSOLIDATED STATEMENT OF FINANCIAL POSITION 綜合財務狀況表

At 31 December 2018 於二零一八年十二月三十一日

73

			2018	2017
			二零一八年	二零一七年
		Notes	US\$′000	US\$'000
		附註	千美元	千美元
ASSETS	資產			
Non-current assets	夏 座 非流動資產			
Property, plant and equipment	物業、廠房及設備	11	670,731	574,438
Deposits paid for acquisition of property,	初来、 廠房 及 設備 就收購物業、 廠房 及 設備 支付	11	070,731	574,430
plant and equipment	机收购初来、顺方区设備又10 的訂金	12	6,419	12,145
Prepaid lease payments	預付租賃款項	12	37,298	34,752
Goodwill	」 商譽	13 14		74,941
			74,941	
Intangible assets	無形資產	15	95,693	100,610
Interest in an associate	於一間聯營公司的權益	16	16,638	15,196
Loan receivables	應收貸款	17	1,861	2,625
			903,581	814,707
Current assets	流動資產			
Inventories	存貨	18	277,807	249,372
Prepaid lease payments	預付租賃款項	13	960	879
Trade, bills and other receivables	貿易應收款項、應收票據及	10		0,0
	其他應收款項	19	337,220	337,597
Trade receivables at fair value through	按公平值計入其他全面收入	10	007,220	007,007
other comprehensive income	的貿易應收款項	20	10,697	_
Amount due from an associate	應收一間聯營公司款項	28	10,037	525
Amounts due from related companies	應收關聯公司款項	29	733	1,228
Loan receivables	應收貸款	17	674	696
Tax recoverable	可收回税項	17	5,954	
Bank balances and cash	最行結餘及現金	21	302,326	416,721
		<u>د ا</u>	502,520	710,721
			936,371	1,007,018
Total assets	資產總值		1,839,952	1,821,725
			~·	

CONSOLIDATED STATEMENT OF FINANCIAL POSITION 綜合財務狀況表

At 31 December 2018 於二零一八年十二月三十一日

			2018	2017
			二零一八年	二零一七年
		Notes	US\$′000	US\$'000
		附註	千美元	千美元
EQUITY AND LIABILITIES	權益及負債			
Capital and reserves	股本及儲備			
Share capital	股本	22	3,654	3,654
Reserves	儲備	22	1 1	
Reserves	1庙1角		982,785	907,114
Total equity	權益總額		986,439	910,768
Non-current liabilities	非流動負債			
Other payables	其他應付款項	23	4,190	8,933
Deferred taxation	遞延税項	24	32,685	31,254
Defined benefit liabilities	定額福利負債	25	-	265
Bank borrowings	銀行借款	26	-	23,000
			36,875	63,452
Current liabilities	流動負債			
Trade, bills and other payables	貿易應付款項、應付票據及			
	其他應付款項	23	360,246	321,004
Amount due to an associate	應付一間聯營公司款項	28	3,607	_
Derivative financial instruments	衍生金融工具	27	7,462	_
Tax liabilities	税項負債		10,911	19,177
Bank borrowings	銀行借款	26	434,412	507,324
			816,638	847,505
Total equity and liabilities	權益及負債總額		1,839,952	1,821,725

The consolidated financial statements on pages 71 to 189 were 第71至189頁的綜合財務報表於二零一九年 approved and authorised for issue by the Board of Directors on 13 March 2019 and are signed on its behalf by:

三月十三日獲董事會批准及授權刊發,並由以 下董事代為簽署:

LO Lok Fung Kenneth 羅樂風 DIRECTOR 董事

■CRYSTAL INTERNATIONAL GROUP LIMITED 晶苑國際集團有限公司

LO CHOY Yuk Ching Yvonne 羅蔡玉清 DIRECTOR 董事

CONSOLIDATED STATEMENT OF CHANGES IN EQUITY 综合權益變動表

For the year ended 31 December 2018 截至二零一八年十二月三十一日止年度

75

						to owners of tl 公司擁有人應佔	• •					
		Share capital 股本 US\$'000	Share premium 股份溢價 US\$'000	Property revaluation reserve 物業重估 儲備 US\$'000	Exchange reserve 匯兑儲備 US\$'000	Capital reserve 資本儲備 US\$'000	Share award reserve 股份獎勵 準備金 US\$'000	Other reserve 其他儲備 US\$'000	Retained profits 保留溢利 US\$'000	Sub-total 小計 US\$′000	Non- controlling interests 非控股權益 US\$'000	Total 總計 US\$′000
		千美元	千美元	千美元	千美元	千美元	千美元	千美元	千美元	千美元	千美元	千美元
At 1 January 2018	於二零一八年一月一日	3,654	499,808	63,096	(50,270)	9,903	773	(5,262)	389,066	910,768	-	910,768
Profit for the year	年內溢利	-	-	-	-	-	-	-	149,192	149,192	-	149,192
Exchange difference arising on translation of foreign operations	換算海外業務產生的匯兑差額	_	-	-	(23,266)	-	-	-	-	(23,266)	-	(23,266)
Remeasurement of defined benefit liabilities		-	-	-	-	-	-	-	(178)	(178)	-	(178)
Deferred tax expense arising on defined benefit liabilities	定額福利負債產生的遞延税項開支	_	_	-	_	_	_	_	(105)	(105)	-	(105)
Surplus on revaluation of properties Deferred tax expense arising on	物業重估盈餘 物業重估產生的遞延税項開支	-	-	6,582	-	-	-	-	-	6,582	-	6,582
revaluation of properties	初耒里怕産生的遞延忧視用又	-	-	(1,416)	-	-	-	-	-	(1,416)	-	(1,416)
Total comprehensive income (expense) for the year	年內全面收入(開支)總額	-	-	5,166	(23,266)	-	-	-	148,909	130,809	-	130,809
Recognition of equity-settled share-based payment expense (note 30) Vesting of shares in connection with	確認以權益結算以股份為基礎的 付款開支(附註30) 與股份獎勵計劃B有關的股份歸屬	-	-	-	-	-	3,940	-	-	3,940	-	3,940
Share Award Scheme B		-	3,042	-	-	-	(3,042)	-	-	-	-	-
Transfer upon strike-off of subsidiaries	剔除附屬公司時轉撥	-	-	-	-	-	-	5,262	(5,262)	-	-	-
Dividend paid (note 10)	已付股息(附註10)	-	-	-	-	-	-	-	(59,078)	(59,078)	-	(59,078)
At 31 December 2018	於二零一八年十二月三十一日	3,654	502,850	68,262	(73,536)	9,903	1,671	-	473,635	986,439	-	986,439

CONSOLIDATED STATEMENT OF CHANGES IN EQUITY

綜合權益變動表

For the year ended 31 December 2018 截至二零一八年十二月三十一日止年度

						to owners of th 公司擁有人應f						
		Share capital	Share premium	Property revaluation reserve	Exchange reserve	Capital reserve	Share award reserve	Other reserve	Retained profits	Sub-total	Non- controlling interests	Total
				物業重估			股份獎勵					
		股本 US\$'000	股份溢價 US\$'000	儲備 US\$'000	匯兑儲備 US\$'000	資本儲備 US\$'000	準備金 US\$'000	其他儲備 US\$'000	保留溢利 US\$'000	小計 US\$'000	非控股權益 US\$'000	總計 US\$'000
		- 千美元	- 133 000 千美元	1039000 千美元	- 千美元	- 千美元	1039000 千美元	1039000 千美元	133000 千美元	03,000 千美元	- 千美元	- 千美元
At 1 January 2017	於二零一七年一月一日	12	-	56,130	(64,340)	9,903	-	-	303,853	305,558	2,671	308,229
Profit for the year	年內溢利	_							148,429	148,429	88	148,517
Exchange difference arising on	換算海外業務產生的匯兑差額								110,120	110,120	00	110,017
translation of foreign operations		-	-	-	14,070	-	-	-	-	14,070	-	14,070
Remeasurement of defined benefit liabilities		-	-	-	-	-	-	-	5,265	5,265	-	5,265
Deferred tax expense arising on defined benefit liabilities	定額福利負債產生的遞延税項開支								(1,027)	(1,027)	_	(1,027)
Surplus on revaluation of properties	物業重估盈餘	-	-	8,636	-	-	-	-	(1,027)	8,636	-	8,636
Deferred tax expense arising on	初朱里口盈時 物業重估產生的遞延税項開支	-	-	0,000	-	-	-	-	-	0,030	-	0,000
revaluation of properties	初末主山庄工的起产加快加大	-	-	(1,670)	-	-	-	-	-	(1,670)	-	(1,670)
Total comprehensive income for the year	年內全面收入總額	-	-	6,966	14,070	-	-	-	152,667	173,703	88	173,791
Shares repurchased and cancelled	購回及註銷股份	(12)	-	-	-	-	-	-	12	-	-	-
Issue of shares pursuant to	根據重整面值發行股份											
re-denomination (note 22 (i))	(附註22(i))	2,954	-	-	-	-	-	-	(2,954)	-	-	-
ssue of shares on the Hong Kong Public Offering and the International Offering (the "Global Offering"), including exercise of over-allotment option (net of	香港公開發售及國際發售 (「全球發售」)時發行股份, 包括行使超額配股權 (扣除上市費用15,347,000美元)											
listing expenses of US\$15,347,000)	아프 이 바람이 나는 바람은 소프 모인 // 모모 /이 편/ /=	683	496,111	-	-	-	-	-	-	496,794	-	496,794
Issue of shares in connection with Share Award Scheme B (note 22(ii))	與股份獎勵計劃B有關的股份發行 (附註22(ji))	17	(17)	_	_	_	_	_	_	_	_	_
Recognition of equity-settled share-based	確認以權益結算以股份為基礎的		(17)									
payment expense (note 30)	付款開支(附註30)	-	-	-	-	-	4,487	-	-	4,487	-	4,487
Vesting of shares in connection with	與股份獎勵計劃B 有關的股份歸屬											
Share Award Scheme B		-	3,714	-	-	-	(3,714)	-	-	-	-	-
Acquisition of non-controlling interests of	收購附屬公司的非控股權益							(E.000)		/E 0.00\	(1.000)	17 100
subsidiaries Dividend paid to non-controlling	向附屬公司非控股權益派付股息	-	-	-	-	-	-	(5,262)	-	(5,262)	(1,838)	(7,100)
interests of subsidiaries	四的周厶刊升任欣傕並瓜的仮忌	_	_	_	_	_	_	_	_	_	(921)	(921)
Dividend paid (note 10)	已付股息(附註10)	-	-	-	-	-	-	-	(64,512)	(64,512)	(021)	(64,512)
At 31 December 2017	於二零一七年十二月三十一日	3,654	499,808	63,096	(50,270)	9,903	773	(5,262)	389,066	910,768	-	910,768

CONSOLIDATED STATEMENT OF CASH FLOWS 綜合現金流量表

For the year ended 31 December 2018 截至二零一八年十二月三十一日止年度

11

		2018	2017
		二零一八年	二零一七年
		US\$'000	US\$'000
		千美元	千美元
OPERATING ACTIVITIES	經營活動		
Profit before tax	除税前溢利	170,000	174,371
Adjustments for:	就以下各項作出調整:	170,000	174,071
Interest income	利息收入	(4,162)	(644)
Finance costs	融資成本	17,859	16,565
Depreciation of property, plant and equipment	物業、廠房及設備折舊	67,860	55,371
Amortisation of prepaid lease payments	预朱 藏房及設備近 預付租賃款項攤銷	1,004	939
Amortisation of intangible asset	」)但貝款項與朝 無形資產攤銷	4,917	4,917
-	₩№員産舞朝 衍生金融工具公平值變動/	4,517	4,917
Net loss arising from changes in fair value/			
derecognition of derivative financial	終止確認衍生金融工具	7.040	1.040
	產生的虧損淨額	7,340	1,648
Loss on disposals of property, plant and	出售物業、廠房及設備虧損	101	014
equipment		164	811
Share of results of an associate	分佔一間聯營公司業績	(1,623)	2,669
Reversal of impairment of other receivables	其他應收款項減值撥回	-	(1,552)
Write-down of inventories	存貨撇減	9,293	9,340
Impairment loss (reversal) recognised in respect	就物業、廠房及設備(撥回)		
of property, plant and equipment	確認的減值虧損	(4,732)	1,641
Reversal of allowance for trade receivables, net	貿易應收款項撥備撥回淨額	-	(842)
Share-based payment expense	以股份為基礎的付款開支	3,940	4,487
Operating cash flows before movements in	營運資金變動前經營現金流量		
working capital		271,860	269,721
Increase in inventories	存貨增加	(41,216)	(38,663)
Increase in trade, bills and other receivables	貿易應收款項、應收票據及	(41,210)	(00,000)
	其他應收款項增加	(4,569)	(44,161)
Increase in trade receivables at fair value through	按公平值計入其他全面收入的	(4,505)	(44,101)
other comprehensive income	贸易應收款項增加	(10,697)	
	貢勿應收款項增加 應收一間聯營公司款項減少	(10,037)	_
Decrease (increase) in amount due from		EDE	(EQE)
an associate	(增加) 應收開聯公司款預減小(逆加)	525	(525)
Decrease (increase) in amounts due from related	應收關聯公司款項減少(增加)	100	(1.000)
companies		493	(1,228)
Increase in trade, bills and other payables	貿易應付款項、應付票據及		10.004
	其他應付款項增加	45,636	10,834
Increase (decrease) in amount due to an associate	應付一間聯營公司款項增加(減少)	3,607	(2,235)
Decrease in defined benefit liabilities	定額福利負債減少	(449)	(37)
Cash generated from operations	經營所得現金	265,190	193,706
Profits tax paid	已付利得税	(34,289)	(20,903)
		(34,203)	(20,303)

CONSOLIDATED STATEMENT OF CASH FLOWS

綜合現金流量表

For the year ended 31 December 2018 截至二零一八年十二月三十一日止年度

		2018	2017
		二零一八年	二零一七年
		US\$′000	US\$'000
		千美元	千美元
INVESTING ACTIVITIES	投資活動		
Payment for property, plant and equipment	物業、廠房及設備的付款	(171,757)	(161,444)
New short-term bank deposit placed	新增短期銀行存款	(38,234)	(101,+++)
Purchase of prepaid lease payments	購買預付租賃款項	(4,526)	(1,911)
Withdrawal of short-term bank deposit	提取短期銀行存款	34,986	(1,011)
Interest received	已收利息	4,162	644
Proceeds on disposal of property,	出售物業、廠房及設備所得款項	4,102	044
plant and equipment		2,161	2,154
Loan receivables received	已收應收貸款	692	601
Receipts on settlement of derivative financial	上《》《《》》 結算衍生金融工具的收款		001
instruments		108	-
Acquisition of subsidiaries	收購附屬公司	_	(90,916)
NET CASH USED IN INVESTING ACTIVITIES	投資活動所用現金淨額	(172,408)	(250,872)
FINANCING ACTIVITIES	融資活動		
Repayment of bank borrowings	償還銀行借款	(552,816)	(613,858)
Dividend paid	已付股息	(59,078)	(64,512)
Interest paid	已付利息	(17,859)	(14,552)
New bank borrowings raised	新籌集的銀行借款	458,314	670,042
Repayment to ultimate holding company	向最終控股公司還款	-	(143,633)
Expenses on issue of shares	發行股份開支	-	(15,347)
Acquisition of non-controlling interests of	收購附屬公司的非控股權益		
subsidiaries		-	(7,100)
Dividend paid to non-controlling interests of	向附屬公司非控股權益派付股息		
subsidiaries		-	(921)
Repayment to related companies	向關聯公司還款	-	(152)
Proceeds from issue of shares on Global Offering,	全球發售發行股份所得款項,		
including exercise of over-allotment option	包括行使超額配股權	-	512,141
Advance from ultimate holding company	最終控股公司墊款	-	25,001
NET CASH (USED IN) FROM FINANCING	融資活動(所用)所得現金淨額		
ACTIVITIES		(171,439)	347,109

CONSOLIDATED STATEMENT OF CASH FLOWS

綜合現金流量表

79

For the year ended 31 December 2018 截至二零一八年十二月三十一日止年度

			~>	
			2018	2017
			二零一八年	二零一十年
		Note	US\$'000	US\$'000
		附註	千美元	千美元
		的註	一 一 天 儿	十天儿
NET (DECREASE) INCREASE IN	現金及現金等價物(減少)			
CASH AND CASH EQUIVALENTS	增加淨額		(112,946)	269,040
EFFECT OF FOREIGN EXCHANGE	匯率變動的影響			
RATE CHANGES			141	(445)
				(-1-10)
CASH AND CASH EQUIVALENTS	年初現金及現金等價物			
	牛初况亚及况亚寺俱初		412 000	144 101
AT BEGINNING OF THE YEAR			412,696	144,101
CASH AND CASH EQUIVALENTS	年末現金及現金等價物,			
AT END OF THE YEAR,	指			
represented by			299,891	412,696
Bank balances and cash	銀行結餘及現金		302,326	416,721
Bank overdrafts	銀行透支	26	(2,435)	(4,025)
				(1,020)
			299,891	412,696
			· · · · · · · · · · · · · · · · · · ·	

For the year ended 31 December 2018 截至二零一八年十二月三十一日止年度

1. GENERAL

The Company was previously incorporated in Bermuda as an exempted company with limited liability. Pursuant to a special resolution passed in prior year, the Company discontinued in Bermuda and registered by way of continuation in the Cayman Islands as an exempted company with limited liability. Its parent and ultimate holding company is Crystal Group Limited (previously incorporated in Bermuda and redomiciled in the Cayman Islands). The address of the registered office of the Company is Ugland House, P.O. Box 309, Grand Cayman KY1-1104, Cayman Islands and the principal place of business of the Company is 3/F, Crystal Industrial Building, 71 How Ming Street, Kwun Tong, Hong Kong.

The shares of the Company were listed on the Main Board of The Stock Exchange of Hong Kong Limited (the "**Stock Exchange**") on 3 November 2017 (the "**Listing Date**").

The consolidated financial statements are presented in United States dollars ("**US\$**"), which is also the functional currency of the Company.

The Company is an investment holding company and the principal activities of its principal subsidiaries and associate are set out in notes 38 and 16 respectively.

1. 一般資料

本公司先前在百慕達註冊成立為獲豁免 有限責任公司。根據過往年度通過的一 項特別決議案,本公司取消在百慕達註 冊並以存續方式於開曼群島註冊為獲豁 免有限責任公司。其母公司及最終控股 公司為Crystal Group Limited(先前在百 慕達註冊成立後遷冊至開曼群島)。本公 司的註冊辦事處地址為Ugland House, P.O. Box 309, Grand Cayman KY1-1104, Cayman Islands,而本公司的主要營業 地點為香港觀塘巧明街71號晶苑工業大 廈三樓。

本公司股份於二零一七年十一月三日 (「上市日期」)在香港聯合交易所有限公 司(「**聯交所**」)主板上市。

綜合財務報表乃以美元(「**美元**」)列值, 該貨幣亦為本公司的功能貨幣。

本公司為投資控股公司,其主要附屬公司及聯營公司的主要業務分別載於附註 38及16。

For the year ended 31 December 2018 截至二零一八年十二月三十一日止年度

2. APPLICATION OF NEW AND AMENDMENTS TO INTERNATIONAL FINANCIAL REPORTING STANDARDS ("IFRSs")

New and amendments to IFRSs that are mandatorily effective for the current year

IFRS 9

The Group has applied the following new and amendments to IFRSs issued by the International Accounting Standards Board ("**IASB**") for the first time in the current year:

Financial Instruments

IFRS 15	Revenue from Contracts with Customers and the related Amendments
IFRIC 22	Foreign Currency Transactions and Advance Consideration
Amendments to IAS 40	Transfers of Investment Property
Amendments to IAS 28	As part of the Annual Improvements to IFRS Standards 2014–2016 Cycle
Amendments to IFRS 2	Classification and Measurement of Share-based Payment Transactions
Amendments to IFRS 4	Applying IFRS 9 Financial Instruments with IFRS 4 Insurance Contracts

Except as described below, the application of the new and amendments to IFRSs in the current year has had no material impact on the Group's financial performance and position for the current and prior years and/or on the disclosures set out in the Group's consolidated financial statements. 除下文所述者外,於本年度應用新訂國 際財務報告準則及其修訂本對本集團本 年度及過往年度的財務表現及狀況 及/或對本集團綜合財務報表所載披露 事項並無重大影響。

應用新訂國際財務報告準 則(「國際財務報告準則」) 及其修訂本

於本年度強制生效的新訂國際財 務報告準則及其修訂本 於本年度,本集團已首次應用以下由國 際會計準則理事會頒佈的新訂國際財務 報告準則及其修訂本:

國際財務報告準則	金融工具
第9號 國際財務報告準則	客戶合約收益及
第15號	相關修訂本
國際財務報告詮釋	外幣交易及預付
委員會詮釋第22號	12 代價
國際會計準則	轉讓投資物業
第40號(修訂本)	
國際會計準則	作為國際財務報告
第28號(修訂本)	準則二零一四年
	至二零一六年
	週期年度改進的
	一部分
國際財務報告準則	以股份為基礎的
第2號(修訂本)	付款交易的分類
	及計量
國際財務報告準則	應用國際財務報告
第4號(修訂本)	準則第4號
	「保險合約」時
	一併應用國際
	財務報告準則
	第9號「金融工具」

For the year ended 31 December 2018 截至二零一八年十二月三十一日止年度

2. APPLICATION OF NEW AND AMENDMENTS TO INTERNATIONAL FINANCIAL REPORTING STANDARDS ("IFRSs") (Continued)

2.1 IFRS 15 "Revenue from Contracts with Customers"

The Group has applied IFRS 15 for the first time in the current year. IFRS 15 superseded International Accounting Standard ("**IAS**") 18 "Revenue", IAS 11 "Construction Contracts" and the related interpretations.

The Group recognises revenue from manufacturing and trading of garments at a point in time when the control of garments is transferred to the customers, being when the garments have been shipped to the specific location (delivery). Transportation and other related activities that occur before the customers obtain control of the related goods are considered as fulfilment activities.

IFRS 15 introduces a 5-step approach when recognising revenue:

- Step 1: Identify the contract(s) with a customer
- Step 2: Identify the performance obligations in the contract
- Step 3: Determine the transaction price
- Step 4: Allocate the transaction price to the performance obligations in the contract
- Step 5: Recognise revenue when (or as) the entity satisfies a performance obligation

Information about the Group's performance obligations and the accounting policies resulting from the application of IFRS 15 are disclosed in note 5 and 3 respectively.

The Group has performed an assessment of the impact of the adoption of IFRS 15 and concluded that the revenue from manufacturing and trading of garments is recognised at a point in time when the control of the goods is transferred to the customers which is the same as the revenue recognition used under IAS 18. Accordingly, the application of IFRS 15 does not have material financial impact on the timing and amounts of revenue recognised in prior and current years.

應用新訂國際財務報告準 則(「國際財務報告準則」) 及其修訂本(續)

2.1 國際財務報告準則第15號「客 戶合約收益」 本集團於本年度已首次應用國際財 務報告準則第15號。國際財務報 告準則第15號取替國際會計準則 第18號「收益」、國際會計準則第 11號「建築合約」及相關詮釋。

> 本集團於成衣控制權移交予客戶的 時間點(即成衣運往指定地點(交 付)時),確認來自成衣製造及貿易 的收益。於客戶獲得相關貨品控制 權前發生的運輸及其他相關活動均 被視為履約活動。

> 國際財務報告準則第15號引入五 個步驟確認收益:

- 第1步:確定與一名客戶的合約
- 第2步:確定合約的履約責任
- 第3步:釐定交易價格
- 第4步:將交易價格分配至合約內的履約責任
- 第5步:於實體履行履約責任
 時(或就此)確認收
 益

有關本集團因應用國際財務報告準 則第15號而導致的履約責任及會 計政策變動的資料分別於附註5及 3披露。

本集團已評估採納國際財務報告準 則第15號的影響,並認為成衣製 造及貿易的收益乃於貨品控制權轉 移予客戶的時間點確認,即與根據 國際會計準則第18號確認收益所 用者相同。因此,應用國際財務報 告準則第15號並無對過往年度及 本年度確認收益的時間及金額構成 重大財務影響。

For the year ended 31 December 2018 截至二零一八年十二月三十一日止年度

2. APPLICATION OF NEW AND AMENDMENTS TO INTERNATIONAL FINANCIAL REPORTING STANDARDS ("IFRSs") (Continued)

2.2 IFRS 9 "Financial Instruments"

In the current year, the Group has applied IFRS 9 "Financial Instruments" and the related consequential amendments to other IFRSs. IFRS 9 introduces new requirements for (1) the classification and measurement of financial assets and financial liabilities, (2) expected credit losses ("**ECL**") for financial assets and (3) general hedge accounting.

The Group has applied IFRS 9 in accordance with the transition provisions set out in IFRS 9, i.e. applied the classification and measurement requirements (including impairment under ECL model) retrospectively to instruments that have not been derecognised at 1 January 2018 (date of initial application) and has not applied the requirements to instruments that have already been derecognised at 1 January 2018. The difference between carrying amounts at 31 December 2017 and the carrying amounts at 1 January 2018 are recognised in the opening retained profits and other components of equity, without restating comparative information.

Accordingly, certain comparative information may not be comparable as comparative information was prepared under IAS 39 "Financial Instruments: Recognition and Measurement".

Accounting policies resulting from application of IFRS 9 are disclosed in note 3.

Classification and measurement of financial assets

The directors of the Company have reviewed and assessed the Group's financial assets at 1 January 2018 based on the facts and circumstances that existed at that date and concluded that there was no material impact on the Group's consolidated statement of financial position upon adoption of IFRS 9.

Impairment under ECL model

At 1 January 2018, the directors of the Company have reviewed and assessed the Group's existing financial assets for impairment using reasonable and supportable information that is available without undue cost or effort in accordance with the requirements of IFRS 9 and have concluded that no material financial impact exists, and therefore no adjustment to the opening retained profits at 1 January 2018 has been recognised.

應用新訂國際財務報告準 則(「國際財務報告準則」) 及其修訂本(續)

2.2 國際財務報告準則第9號「金 融工具」

於本年度,本集團已應用國際財務 報告準則第9號「金融工具」及對 其他國際財務報告準則作出的有關 相應修訂。國際財務報告準則第9 號引進有關(1)金融資產及金融負 債的分類及計量:(2)金融資產的預 期信貸虧損(「預期信貸虧損」);及 (3)一般對沖會計處理的新規定。

本集團已根據國際財務報告準則第 9號所載過渡條文應用國際財務報 告準則第9號,即對於二零一八年 一月一日(首次應用日期)尚未終止 確認的工具追溯應用分類及計量規 定(包括預期信貸虧損模式下的減 值),亦無對於二零一八年一月一 日已終止確認的工具應用有關規 定。於二零一七年十二月三十一日 的賬面值與於二零一八年一月一日 的賬面值之間的差額,於期初保留 溢利及權益的其他部分確認,毋須 重列比較資料。

由於比較資料乃按照國際會計準則 第39號「金融工具:確認及計量」 編製,因此,若干比較資料可能無 法用作比較。

因應用國際財務報告準則第9號導 致的會計政策變動於附註3披露。

金融資產的分類及計量

本公司董事已根據於二零一八年一 月一日已經存在的事實及情況審閱 及評估本集團於該日的金融資產, 並認為採納國際財務報告準則第9 號並無對本集團綜合財務狀況表構 成重大影響。

預期信貸虧損模式下的減值

於二零一八年一月一日,本公司董 事已根據國際財務報告準則第9號 規定,使用毋須付出過多成本或工 作即可得的合理可靠資料審閱及評 估本集團現有金融資產有否減值, 並認為並無存在任何重大財務影 響,因而並無就二零一八年一月一 日期初保留溢利的調整作出確認。

For the year ended 31 December 2018 截至二零一八年十二月三十一日止年度

2. APPLICATION OF NEW AND AMENDMENTS TO INTERNATIONAL FINANCIAL REPORTING STANDARDS ("IFRSs") (Continued)

New and amendments to IFRSs in issue but not yet effective

The Group has not applied early the following new and amendments to IFRSs and interpretations that have been issued but are not yet effective:

IFRS 16	Leases ¹
IFRS 17	Insurance Contracts ³
IFRIC 23	Uncertainty over Income Tax Treatments ¹
Amendments to IFRS 3	Definition of a Business ⁴
Amendments to IFRS 9	Prepayment Features with Negative Compensation ¹
Amendments to IFRS 10 and IAS 28	Sale or Contribution of Assets between an Investor and its Associate or Joint Venture ²
Amendments to IAS 1 and IAS 8	Definition of Material⁵
Amendments to IAS 19	Plan Amendment, Curtailment or Settlement ¹
Amendments to IAS 28	Long-term Interests in Associates and Joint Ventures ¹
Amendments to IFRSs	Annual Improvements to IFRS Standards 2015–2017 Cycle ¹

¹ Effective for annual periods beginning on or after 1 January 2019

² Effective for annual periods beginning on or after a date to be determined

³ Effective for annual periods beginning on or after 1 January 2021

Effective for business combinations and asset acquisitions for which the acquisition date is on or after the beginning of the first annual period beginning on or after 1 January 2020

⁵ Effective for annual periods beginning on or after 1 January 2020

Except for the new IFRS mentioned below, the directors of the Company anticipate that the application of all other new and amendments to IFRSs will have no material impact on the consolidated financial statements in the foreseeable future.

應用新訂國際財務報告準 則(「國際財務報告準則」) 及其修訂本(續)

已頒佈但尚未生效的新訂國際財 務報告準則及其修訂本 本集團並無提早應用以下已頒佈但尚未 生效的新訂國際財務報告準則及其修訂 本以及詮釋:

國際財務報告	租賃1
準則第16號	
國際財務報告 準則第17號	保險合約 ³
國際財務報告詮釋	所得税處理的
委員會詮釋第23號	不確定因素1
國際財務報告準則	業務的定義⁴
第3號(修訂本)	
國際財務報告準則	具有負補償的
第9號(修訂本)	預付款項特性1
國際財務報告準則	投資者與其聯營
第10號及國際	公司或合資企業
會計準則第28號	的資產出售
(修訂本)	或注資 ²
國際會計準則第1號	物料的定義⁵
及國際會計準則	
第8號(修訂本)	
國際會計準則	計劃修訂、縮減
第19號(修訂本)	或清償1
國際會計準則	於聯營公司及
第28號(修訂本)	合資企業的
	長期權益1
國際財務報告準則	國際財務報告準則
(修訂本)	二零一五年至
	二零一七年週期
	年度改進1

- 於二零一九年一月一日或之後開始的年度期 間生效
- 2 於待定日期或之後開始的年度期間生效
- 於二零二一年一月一日或之後開始的年度期 間生效
- 4 對收購日期為二零二零年一月一日或之後開 始的首個年度期間初或之後的業務合併及資 產收購生效
- 5 於二零二零年一月一日或之後開始的年度期間生效

除下文所述新訂國際財務報告準則外, 本公司董事預期,應用所有其他新訂國 際財務報告準則及其修訂本將不會於可 預見將來對綜合財務報表構成重大影響。

For the year ended 31 December 2018 截至二零一八年十二月三十一日止年度

2. APPLICATION OF NEW AND AMENDMENTS TO INTERNATIONAL FINANCIAL REPORTING STANDARDS ("IFRSs") (Continued)

IFRS 16 "Leases"

IFRS 16 introduces a comprehensive model for the identification of lease arrangements and accounting treatments for both lessors and lessees. IFRS 16 will supersede IAS 17 "Leases" and the related interpretations when it becomes effective.

IFRS 16 distinguishes lease and service contracts on the basis of whether an identified asset is controlled by a customer.

Distinctions of operating leases and finance leases are removed for lessee accounting, and are replaced by a model where a rightof-use asset and a corresponding liability have to be recognised for all leases by lessees, except for short-term leases and leases of low value assets.

The right-of-use asset is initially measured at cost and subsequently measured at cost (subject to certain exceptions) less accumulated depreciation and impairment losses, adjusted for any remeasurement of the lease liability. The lease liability is initially measured at the present value of the lease payments that are not paid at that date. Subsequently, the lease liability is adjusted for interest and lease payments, as well as the impact of lease modifications, amongst others. For the classification of cash flows, the Group currently presents upfront prepaid lease payments as investing cash flows in relation to leasehold lands for own use while other operating lease payments are presented as operating cash flows. Under IFRS 16, lease payments in relation to lease liability will be allocated between a principal and an interest portion which will be presented as financing cash flows except for the short-term lease payments, payments for leases of low value assets and variable lease payments not included in the measurement of the lease liability within operating cash flows.

Under IAS 17, the Group has already recognised the prepaid lease payments for leasehold lands where the Group is a lessee. The application of IFRS 16 may result in potential changes in classification of these assets depending on whether the Group presents right-of-use assets separately or within the same line item at which the corresponding underlying assets would be presented if they were owned.

應用新訂國際財務報告準 則(「國際財務報告準則」) 及其修訂本(續)

國際財務報告準則第16號「租賃」 國際財務報告準則第16號就識別出租人 及承租人的租賃安排及會計處理引入一 個綜合模式。當國際財務報告準則第16 號生效時,將取代國際會計準則第17號 「租賃」及相關詮釋。

國際財務報告準則第16號根據所識別資 產是否由客戶控制區分租賃及服務合約。

除短期租賃及低值資產租賃外,經營租 賃及融資租賃的差異在承租人會計處理 中剔除,並由承租人須就所有租賃確認 使用權資產及相應負債的模式替代。

使用權資產初步按成本計量,其後按成 本(除若干例外情況外)減累計折舊及減 值虧損計量,就任何重新計量租賃負債 作出調整。租賃負債初步按當日尚未支 付租賃付款的現值計量。其後,租賃負 債就(其中包括)利息及租賃付款以及租 賃修訂的影響作出調整。就現金流量分 類而言,本集團現時就自用租賃土地將 預付租賃付款呈列為投資現金流量,而 其他經營租賃付款則呈列為經營現金流 量。根據國際財務報告準則第16號,有 關租賃負債的租賃付款將於本金及利息 部分之間分配,並將呈列為融資現金流 量,惟短期租賃付款、低值資產租賃付 款和不包括在經營現金流量中的租賃負 債計量的可變租賃付款除外。

根據國際會計準則第17號,本集團已就 租賃土地(本集團為承租人)確認預付租 賃款項。應用國際財務報告準則第16號 或會導致該等資產分類出現潛在變動, 惟須視乎本集團是否分開呈列使用權資 產或在呈列對應相關資產(如擁有)的同 一項目呈列而定。 For the year ended 31 December 2018 截至二零一八年十二月三十一日止年度

APPLICATION OF NEW AND AMENDMENTS 2. TO INTERNATIONAL FINANCIAL REPORTING STANDARDS ("IFRSs") (Continued)

IFRS 16 "Leases" (Continued)

Other than certain requirements which are also applicable to the lessor, IFRS 16 substantially carries forward the lessor accounting requirements in IAS 17, and continues to require a lessor to classify a lease either as an operating lease or a finance lease.

Furthermore, extensive disclosures are required by IFRS 16.

At 31 December 2018, the Group has non-cancellable operating lease commitments of approximately US\$27,382,000 as disclosed in note 34 of which US\$27,137,000 had original lease terms over 1 year. A preliminary assessment indicates that these arrangements will meet the definition of a lease upon application of IFRS 16, and hence the Group will recognise a right-of-use asset and a corresponding liability in respect of all these leases unless they qualify for classification as low value or short-term leases.

應用新訂國際財務報告準 2. 則(「國際財務報告準則)) 及其修訂本(續)

國際財務報告準則第16號「租賃 | (續)

除同時適用於出租人的若干規定外,國 際財務報告準則第16號大致上沿用國際 會計準則第17號的出租人會計處理規 定,並繼續要求出租人將租賃分類為經 營租賃或融資租賃。

此外,國際財務報告準則第16號要求作 出詳盡披露。

於二零一八年十二月三十一日,如附註 34所披露,本集團的不可撤銷經營租賃 承 擔 約 為27,382,000美 元, 當 中 27,137,000美元的原租賃期限超過1年。 於應用國際財務報告準則第16號後,初 步評估顯示該等安排將符合租賃的定 義,因此,本集團將就所有該等租賃確 認使用權資產及相應負債,惟符合低值 或短期租賃分類者除外。

For the year ended 31 December 2018 截至二零一八年十二月三十一日止年度

2. APPLICATION OF NEW AND AMENDMENTS TO INTERNATIONAL FINANCIAL REPORTING STANDARDS ("IFRSs") (Continued)

IFRS 16 "Leases" (Continued)

In addition, the Group currently considers refundable rental deposits paid of US\$3,964,000 as rights and obligations under leases to which IAS 17 applies. Based on the definition of lease payments under IFRS 16, such deposits are not payments relating to the right to use the underlying assets; accordingly, the carrying amounts of such deposits may be adjusted to amortised cost. Adjustments of refundable rental deposits paid would be considered as additional lease payments and included in the carrying amount of right-of-use assets.

The application of new requirements may result in changes in measurement, presentation and disclosure as indicated above. The Group intends to elect the practical expedient to apply IFRS 16 to contracts that were previously identified as leases applying IAS 17 and not apply this standard to contracts that were not previously identified as containing a lease applying IAS 17. Therefore, the Group will not reassess whether the contracts are, or contain a lease which already existed prior to the date of initial application. Furthermore, the Group intends to elect the modified retrospective approach for the application of IFRS 16 as lessee and will recognise the cumulative effect of initial application to opening retained profits without restating comparative information.

應用新訂國際財務報告準 則(「國際財務報告準則」) 及其修訂本(續)

國際財務報告準則第16號「租賃」 (續)

此外,本集團現時認為已支付的可退回 租賃按金3,964,000美元為適用國際會計 準則第17號的租賃項下的權利及責任。 根據國際財務報告準則第16號項下租賃 付款的定義,該等按金並非與使用相關 資產權利有關的付款。因此,該等按金 的賬面值或會調整為攤銷成本。調整已 支付的可退回租賃按金被視為額外租賃 付款,並計入使用權資產的賬面值。

應用新規定或會導致出現上述計量、呈 列及披露變動。本集團擬選擇實際權宜 方式,將國際財務報告準則第16號應用 於先前應用國際會計準則第17號時識別 為租賃的合約,且不會將該準則應用於 先前應用國際會計準則第17號時並無別 別為包含租賃的合約。因此,本集團不 會重新評估合約是否屬或是否包含於首 次應用日期前已然存在的租賃。此外, 本集團(作為承租人)擬選擇經修訂追溯 法應用國際財務報告準則第16號,並將 在不重列比較資料的情況下確認首次應 用對期初保留溢利帶來的累計效應。

For the year ended 31 December 2018 截至二零一八年十二月三十一日止年度

3. SIGNIFICANT ACCOUNTING POLICIES

The consolidated financial statements have been prepared in accordance with IFRSs issued by the IASB. In addition, the consolidated financial statements include applicable disclosures required by the Rules Governing the Listing of Securities on the Stock Exchange and by the Hong Kong Companies Ordinance.

The consolidated financial statements have been prepared on the historical cost basis except for certain properties and financial instruments that are measured at revalued amounts or fair values at the end of each reporting period, as explained in the accounting policies set out below.

Historical cost is generally based on the fair value of the consideration given in exchange for goods and services.

Fair value is the price that would be received to sell an asset or paid to transfer a liability in an orderly transaction between market participants at the measurement date, regardless of whether that price is directly observable or estimated using another valuation technique. In estimating the fair value of an asset or a liability, the Group takes into account the characteristics of the asset or liability if market participants would take those characteristics into account when pricing the asset or liability at the measurement date. Fair value for measurement and/or disclosure purposes in these consolidated financial statements is determined on such a basis, except for sharebased payment transactions that are within the scope of IFRS 2 "Share-based Payment", leasing transactions that are within the scope of IAS 17, and measurements that have some similarities to fair value but are not fair value, such as net realisable value in IAS 2 "Inventories" or value in use in IAS 36 "Impairment of Assets".

A fair value measurement of a non-financial asset takes into account a market participant's ability to generate economic benefits by using the asset in its highest and best use or by selling it to another market participant that would use the asset in its highest and best use.

3. 重要會計政策

綜合財務報表乃根據由國際會計準則理 事會頒佈的國際財務報告準則編製。此 外,綜合財務報表包括聯交所證券上市 規則及香港公司條例規定的適用披露。

除若干物業及金融工具按於各報告期末 的重估金額或公平值計量外,綜合財務 報表乃根據歷史成本基準編製而成,按 下文所載的會計政策所闡釋。

歷史成本一般根據就交換貨品及服務而 付出的代價公平值計算。

公平值為於計量日期市場參與者於有序 交易中出售資產所收取或轉讓負債所支 付的價格,而不論該價格是直接觀察所 得抑或運用另一估值技術估計得出。在 估計資產或負債的公平值時,本集團會 考慮市場參與者於計量日期對資產或負 債定價時所考慮的資產或負債的特徵。 在綜合財務報表中計量及/或披露的公 平值均在此基礎上予以釐定,但國際財 務報告準則第2號「以股份為基礎的付款」 範圍內的以股份為基礎付款交易、國際 會計準則第17號範圍內的租賃交易以及 與公平值有若干類似之處但並非公平值 的計量(例如國際會計準則第2號「存貨」 中的可變現淨值或國際會計準則第36號 「資產減值|中的使用價值)除外。

非金融資產的公平值計量參考市場參與 者可從使用該資產得到的最高及最佳效 用,或將該資產售予另一可從使用該資 產得到最高及最佳效用的市場參與者以 產生經濟效益的能力。

For the year ended 31 December 2018 截至二零一八年十二月三十一日止年度

3. SIGNIFICANT ACCOUNTING POLICIES

(Continued)

In addition, for financial reporting purposes, fair value measurements are categorised into Level 1, 2 or 3 based on the degree to which the inputs to the fair value measurements are observable and the significance of the inputs to the fair value measurement in its entirety, which are described as follows:

- Level 1 inputs are quoted prices (unadjusted) in active markets for identical assets or liabilities that the entity can access at the measurement date;
- Level 2 inputs are inputs, other than quoted prices included within Level 1, that are observable for the asset or liability, either directly or indirectly; and
- Level 3 inputs are unobservable inputs for the asset or liability.

The principal accounting policies are set out below.

Basis of consolidation

The consolidated financial statements incorporate the financial statements of the Company and entities controlled by the Company and its subsidiaries. Control is achieved when the Company:

- has power over the investee;
- is exposed, or has rights, to variable returns from its involvement with the investee; and
- has the ability to use its power to affect its returns.

The Company reassesses whether or not it controls an investee if facts and circumstances indicate that there are changes to one or more of the three elements of control listed above.

Consolidation of a subsidiary begins when the Company obtains control over the subsidiary and ceases when the Company loses control of the subsidiary. Specifically, income and expenses of a subsidiary acquired or disposed of during the year are included in the consolidated statement of profit or loss and other comprehensive income from the date the Company gains control until the date when the Company ceases to control the subsidiary.

3. 重要會計政策(續)

此外,就財務報告而言,公平值計量根 據公平值計量的輸入數據可觀察性及公 平值計量的輸入數據對其整體的重要性 分類為第一層級、第二層級或第三層 級,詳情如下:

- 第一層級輸入數據為實體於計量日 期可以取得的相同資產或負債於活 躍市場的報價(未經調整);
- 第二層級輸入數據為就資產或負債 直接或間接地可觀察的輸入數據 (第一層級內包括的報價除外);及
- 第三層級輸入數據為資產或負債的 不可觀察輸入數據。

主要會計政策載列如下。

綜合基準

綜合財務報表包括本公司以及本公司及 其附屬公司控制的實體的財務報表。本 公司在下列情況下獲得控制權:

- 可對投資對象行使權力;
- 因參與投資對象的業務而可獲得或 有權獲得可變回報;及
- 能夠運用權力影響其回報。

倘有事實或情況顯示上述三項控制權因 素中有一項或以上出現變動,本公司會 重新評估其是否控制投資對象。

本公司於獲得附屬公司控制權時將附屬 公司綜合入賬,並於失去附屬公司控制 權時終止入賬。具體而言,於年內購入 或出售的附屬公司的收入及開支,自本 公司獲得附屬公司控制權當日起至本公 司失去控制權當日止,計入綜合損益及 其他全面收入表。

For the year ended 31 December 2018 截至二零一八年十二月三十一日止年度

3. SIGNIFICANT ACCOUNTING POLICIES

(Continued)

Basis of consolidation (Continued)

Profit or loss and each item of other comprehensive income are attributed to the owners of the Company and to the noncontrolling interests. Total comprehensive income of subsidiaries is attributed to the owners of the Company and to the noncontrolling interests even if this results in the non-controlling interests having a deficit balance.

When necessary, adjustments are made to the financial statements of subsidiaries to bring their accounting policies into line with the Group's accounting policies.

All intragroup assets and liabilities, equity, income, expenses and cash flows relating to transactions between members of the Group are eliminated in full on consolidation.

Non-controlling interests in subsidiaries are presented separately from the Group's equity therein, which represent present ownership interests entitling their holders to a proportionate share of net assets of the relevant subsidiaries upon liquidation.

Changes in the Group's interests in existing subsidiaries

Changes in the Group's interests in subsidiaries that do not result in the Group losing control over the subsidiaries are accounted for as equity transactions. The carrying amounts of the Group's relevant components of equity including reserves and the noncontrolling interests are adjusted to reflect the changes in their relative interests in the subsidiaries.

When the Group loses control of a subsidiary, the assets and liabilities of that subsidiary and non-controlling interests (if any) are derecognised. A gain or loss is recognised in profit or loss and is calculated as the difference between (i) the aggregate of the fair value of the consideration received and the fair value of any retained interest and (ii) the carrying amount of the assets (including goodwill), and liabilities of the subsidiary attributable to the owners of the Company. All amounts previously recognised in other comprehensive income in relation to that subsidiary are accounted for as if the Group had directly disposed of the related assets or liabilities of the subsidiary (i.e. reclassified to profit or loss or transferred to another category of equity as specified/ permitted by applicable IFRSs). The fair value of any investment retained in the former subsidiary at the date when control is lost is regarded as the fair value on initial recognition for subsequent accounting under IFRS 9/IAS 39, when applicable, as the cost on initial recognition of an investment in an associate or a joint venture.

3. 重要會計政策(續)

綜合基準(續)

損益及其他全面收入中的每一項均分配 予本公司擁有人及非控股權益。附屬公 司的全面收入總額分配予本公司擁有人 及非控股權益,即使會導致非控股權益 錄得虧絀結餘。

附屬公司的財務報表在有需要情況下作 出調整,以使其會計政策與本集團會計 政策一致。

所有集團內公司間資產及負債、權益、 收入、開支及現金流量(與本集團成員公 司間的交易有關)均在綜合賬目時全額抵 銷。

附屬公司的非控股權益與本集團於當中 的權益分開呈列,於清盤後相當於其持 有人有權按比例分佔相關附屬公司資產 淨值的現有擁有權權益。

本集團於現有附屬公司的權益變動

本集團於現有附屬公司的權益變動並無 導致本集團對附屬公司失去控制權,會 作為權益交易入賬。本集團權益的相關 部分(包括儲備)及非控股權益的賬面值 經調整以反映彼等於附屬公司的相關權 益變動。

倘本集團失去附屬公司控制權,該附屬 公司的資產及負債以及非控股權益(如 有)會終止確認。收益或虧損於損益確 認,並按(i)所收代價公平值及任何保留 權益公平值的總值與(ii)本公司擁有人應 佔附屬公司的資產(包括商譽)及負債賬 面值兩者之間的差額計算。先前有關該 附屬公司於其他全面收入確認的所有款 額,會按猶如本集團已直接出售該附屬 公司相關資產或負債入賬(即按適用的國 際財務報告準則規定/許可重新分類至 損益或轉撥至另一權益類別)。於失去控 制權當日在前附屬公司保留的任何投資 公平值,會根據國際財務報告準則第9 號/國際會計準則第39號(如適用)在其 後入賬時列作首次確認的公平值,首次 確認於聯營公司或合資企業的投資的成 本。

For the year ended 31 December 2018 截至二零一八年十二月三十一日止年度

3. SIGNIFICANT ACCOUNTING POLICIES

(Continued)

Goodwill

Goodwill arising on an acquisition of a business is carried at cost established at the date of the acquisition of the business less accumulated impairment losses, if any.

For the purposes of impairment testing, goodwill is allocated to each of the relevant cash-generating units ("**CGUs**") or groups of CGU that is expected to benefit from the synergies of the combination, which represents the lowest level at which the goodwill is monitored for internal management purposes and is not larger than an operating segment.

A CGU or groups of CGU to which goodwill has been allocated is tested for impairment annually or more frequently when there is indication that the unit may be impaired. For goodwill arising on an acquisition in a reporting period, the CGU or groups of CGU to which goodwill has been allocated is tested for impairment before the end of that reporting period. If the recoverable amount is less than the carrying amount, the impairment loss is allocated first to reduce the carrying amount of any goodwill and then to the other assets on a pro-rata basis based on the carrying amount of each asset in the unit or groups of CGU.

On disposal of the relevant CGU or any of the CGU within the groups of CGU, the attributable amount of goodwill is included in the determination of the amount of profit or loss on disposal. When the Group disposes of an operation within the CGU or a CGU within the groups of CGU, the amount of goodwill disposed of is measured on the basis of the relative values of the operation or the CGU disposed of and the portion of the CGU or the groups of CGU retained.

3. 重要會計政策(續)

商譽

收購業務產生的商譽以於收購業務日期 的成本減累計減值虧損(如有)列賬。

就減值測試而言, 商譽會分配至預期可 從合併的協同效益中獲益的各相關現金 產生單位(「現金產生單位」)或現金產生 單位組別, 其為就內部管理目的監控商 譽的最低水平且不大於經營分部的單位。

獲分配商譽的現金產生單位或現金產生 單位組別會每年進行減值測試,或於有 跡象顯示該單位可能出現減值時更頻密 進行減值測試。就於報告期間因收購產 生的商譽而言,獲分配商譽的現金產生 單位或現金產生單位組別會於該報告期 末前進行減值測試。倘可回收金額少於 其廠譽的賬面值,其後則按該單位或現 金產生單位組別內各項資產賬面值的比 例分配至其他資產。

於出售相關現金產生單位或現金產生單 位組別內任何現金產生單位時, 商譽應 佔金額於釐定出售時的損益金額時計入 在內。當本集團出售現金產生單位或現 金產生單位組別內現金產生單位旗下的 業務時,所出售商譽金額按所出售業務 或現金產生單位與所保留現金產生單位 或現金產生單位組別部分的相對價值計 量。

For the year ended 31 December 2018 截至二零一八年十二月三十一日止年度

3. SIGNIFICANT ACCOUNTING POLICIES

(Continued)

Investment in an associate

An associate is an entity over which the Group has significant influence. Significant influence is the power to participate in the financial and operating policy decisions of the investee but is not control or joint control over those policies.

The results and assets and liabilities of an associate are incorporated in these consolidated financial statements using the equity method of accounting. The financial statements of an associate used for equity accounting purposes are prepared using accounting policies that are uniform with those of the Group for like transactions and events in similar circumstances. Under the equity method, investment in an associate is initially recognised in the consolidated statement of financial position at cost and adjusted thereafter to recognise the Group's share of the profit or loss and other comprehensive income of the associate. Changes in net assets of the associate other than profit or loss and other comprehensive income are not accounted for unless such changes resulted in changes in ownership interest held by the Group. When the Group's share of losses of an associate equals or exceeds its interest in that associate (which includes any long-term interests that, in substance, form part of the Group's net investment in the associate), the Group discontinues recognising its share of further losses. Additional losses are recognised only to the extent that the Group has incurred legal or constructive obligations or made payments on behalf of the associate.

An investment in an associate is accounted for using the equity method from the date on which the investee becomes an associate. On acquisition of the investment in an associate, any excess of the cost of the investment over the Group's share of the net fair value of the identifiable assets and liabilities of the investee is recognised as goodwill, which is included within the carrying amount of the investment. Any excess of the Group's share of the net fair value of the identifiable assets and liabilities over the cost of the investment, after reassessment, is recognised immediately in profit or loss in the period in which the investment is acquired.

3. 重要會計政策(續)

於聯營公司的投資

聯營公司乃本集團對其有重大影響的實 體。重大影響乃參與投資對象的財務及 經營決策的權力,但並非對該等政策具 有控制權或共同控制權。

聯營公司的業績、資產及負債乃以會計 權益法計入該等綜合財務報表。就權益 會計而言,聯營公司財務報表的編製使 用本集團於類似情況下就相近交易及事 件的統一會計政策。根據權益法,於聯 營公司的投資乃按成本於綜合財務狀況 表中首次確認,其後就確認本集團分佔 該聯營公司的損益及其他全面收入作出 調整。於聯營公司資產淨值(損益及其他 全面收入除外)的變動並無入賬,除非有 關變動導致本集團所持擁有權權益有 變。當本集團分佔聯營公司的虧損等於 或超出本集團於該聯營公司的權益(包括 任何長期權益,而該長期權益實質上構 成本集團於該聯營公司的投資淨額的一 部分),則本集團不再繼續確認其分佔的 進一步虧損。額外虧損僅以本集團已產 生法定或推定責任或代表該聯營公司付 款者為限而確認。

於投資對象成為聯營公司當日起,於聯 營公司的投資採用權益法入賬。於收購 一間聯營公司的投資時,投資成本超過 本集團分佔該投資對象可識別資產及負 債公平淨值的任何部分乃確認為商譽, 並計入投資的賬面值。於重新評估後, 本集團分佔可識別資產及負債公平淨值 超過投資成本的任何部分,會於收購投 資期間即時於損益確認。

For the year ended 31 December 2018 截至二零一八年十二月三十一日止年度

3. SIGNIFICANT ACCOUNTING POLICIES

(Continued)

Investment in an associate (Continued)

The Group assesses whether there is objective evidence that the interest in an associate may be impaired. When any objective evidence exists, the entire carrying amount of the investment (including goodwill) is tested for impairment in accordance with IAS 36 as a single asset by comparing its recoverable amount (higher of value in use and fair value less costs of disposal) with its carrying amount. Any impairment loss recognised forms part of the carrying amount of the investment. Any reversal of that impairment loss is recognised in accordance with IAS 36 to the extent that the recoverable amount of the investment subsequently increases.

When the Group ceases to have significant influence over an associate, it is accounted for as a disposal of the entire interest in the investee with a resulting gain or loss being recognised in profit or loss. When the Group retains an interest in the former associate and the retained interest is a financial asset within the scope of IFRS 9/IAS 39, the Group measures the retained interest at fair value at that date and the fair value is regarded as its fair value on initial recognition. The difference between the carrying amount of the associate and the fair value of any retained interest and any proceeds from disposal of the interest in the associate is included in the determination of the gain or loss on disposal of the associate. In addition, the Group accounts for all amounts previously recognised in other comprehensive income in relation to that associate on the same basis as would be required if that associate had directly disposed of the related assets or liabilities. Therefore, if a gain or loss previously recognised in other comprehensive income by that associate would be reclassified to profit or loss on the disposal of the related assets or liabilities, the Group reclassifies the gain or loss from equity to profit or loss (as a reclassification adjustment) upon disposal/partial disposal of the relevant associate.

The Group continues to use the equity method when an investment in an associate becomes an investment in a joint venture or an investment in a joint venture becomes an investment in an associate. There is no remeasurement to fair value upon such changes in ownership interests.

3. 重要會計政策(續)

於聯營公司的投資(續)

本集團評估有否客觀證據顯示於聯營公 司的權益可能出現減值。倘存在任何客 觀證據,則根據國際會計準則第36號對 投資(包括商譽)的全部賬面值按單一資 產進行減值測試,方法為將其可收回金 額(以使用價值與公平值減出售成本的較 高者為準)與其賬面值進行比較。任何已 確認減值虧損屬於該投資賬面值的一部 分。根據國際會計準則第36號確認的減 值虧損作出的任何撥回以該投資其後所 增加的可收回金額為限。 93

倘本集團不再對聯營公司有重大影響, 則列作出售投資對象的全部權益,產生 的收益或虧損於損益確認。倘本集團保 留前聯營公司的權益,而保留權益屬國 際財務報告準則第9號/國際會計準則 第39號範圍內的金融資產,則本集團按 該日的公平值計量保留權益,而公平值 被視為其於首次確認時的公平值。聯營 公司的賬面值與任何保留權益的公平值 及出售聯營公司權益的任何所得款項之 間的差額,計入出售聯營公司收益或虧 損的釐定過程。此外,本集團計入所有 先前就該聯營公司於其他全面收入確認 的金額所用基準,與該聯營公司直接出 售有關資產或負債時規定須採用的基準 相同。因此,倘該聯營公司先前於其他 全面收入確認的收益或虧損會在出售有 關資產或負債時重新分類至損益,則本 集團於出售/部分出售相關聯營公司 時,將有關收益或虧損由權益重新分類 至損益(作為重新分類調整)。

當於聯營公司投資變成於合資企業投 資,或於合資企業投資變成於聯營公司 投資,則本集團會繼續使用權益法。於 此等擁有權權益出現變動時,毋須重新 計量公平值。

For the year ended 31 December 2018 截至二零一八年十二月三十一日止年度

3. SIGNIFICANT ACCOUNTING POLICIES (Continued)

Investment in an associate (Continued)

When the Group reduces its ownership interest in an associate but the Group continues to use the equity method, the Group reclassifies to profit or loss the proportion of the gain or loss that had previously been recognised in other comprehensive income relating to that reduction in ownership interest if that gain or loss would be reclassified to profit or loss on the disposal of the related assets or liabilities.

When a group entity transacts with an associate of the Group, profits and losses resulting from the transactions with the associate are recognised in the Group's consolidated financial statements only to the extent of interest in the associate that are not related to the Group.

Revenue from contracts with customers (upon application of IFRS 15)

Under IFRS 15, the Group recognises revenue when (or as) a performance obligation is satisfied, i.e. when "control" of the goods or services underlying the particular performance obligation is transferred to the customer.

A performance obligation represents a good or service (or a bundle of goods or services) that is distinct or a series of distinct goods or services that are substantially the same.

Control is transferred over time and revenue is recognised over time by reference to the progress towards complete satisfaction of the relevant performance obligation if one of the following criteria is met:

- the customer simultaneously receives and consumes the benefits provided by the Group's performance as the Group performs;
- the Group's performance creates and enhances an asset that the customer controls as the Group performs; or
- the Group's performance does not create an asset with an alternative use to the Group and the Group has an enforceable right to payment for performance completed to date.

Otherwise, revenue is recognised at a point in time when the customer obtains control of the distinct good or service.

3. 重要會計政策(續)

於聯營公司的投資(續)

當本集團減少於聯營公司的擁有權權 益,但本集團繼續使用權益法時,本集 團會將先前就該項擁有權權益削減在其 他全面收入確認的收益或虧損部分重新 分類至損益,前提為該筆收益或虧損在 有關資產或負債出售時亦會重新分類至 損益。

當集團實體與本集團聯營公司進行交易 時,所產生溢利或虧損只在有關聯營公 司的權益與本集團無關的情況下,方會 於本集團的綜合財務報表確認。

客戶合約收益(應用國際財務報 告準則第**15**號後)

根據國際財務報告準則第15號,本集團 於履行履約責任時(或就此)確認收益, 即與特定履約責任相關的貨品或服務的 「控制權」轉移予客戶時。

履約責任指某項特定貨品或服務(或一批 貨品或服務)或大致上相同的一系列特定 貨品或服務。

倘符合以下其中一項條件,控制權於一 段時間內轉移,而收益則參考履行相關 履約責任的進度於一段時間內確認:

- 客戶於本集團履約時同時接收及使 用本集團履約帶來的利益;
- 本集團履約創造及加強客戶隨著本 集團履約而控制的資產;或
- 本集團履約並未創造對本集團而言 另有用途的資產,而本集團享有可 強制執行的權利就迄今所履行的履 約獲得付款。

除此之外,收益於客戶取得特定貨品或 服務控制權的時間點確認。

For the year ended 31 December 2018 截至二零一八年十二月三十一日止年度

3. SIGNIFICANT ACCOUNTING POLICIES

(Continued)

Revenue from contracts with customers (upon application of IFRS 15) (Continued)

A contract asset represents the Group's right to consideration in exchange for goods or services that the Group has transferred to a customer that is not yet unconditional. It is assessed for impairment in accordance with IFRS 9. In contrast, a receivable represents the Group's unconditional right to consideration, i.e. only the passage of time is required before payment of that consideration is due.

A contract liability represents the Group's obligation to transfer goods or services to a customer for which the Group has received consideration (or an amount of consideration is due) from the customer.

A contract asset and a contract liability relating to a contract are accounted for and presented on a net basis.

Revenue from sales of garments

The Group sells garments directly to its customers and revenue is recognised when control of the goods has transferred, being when the goods have been shipped to the specific location (delivery). Transportation and other related activities that occur before the customers obtain control of the related goods are considered as fulfilment activities. Following delivery, the customer has full discretion over the manner of distribution and price to sell the goods, has the primary responsibility when onselling the goods and bears the risks of obsolescence and loss in relation to the goods. The Group allows credit periods ranging from 15 to 120 days to its trade customers.

Revenue recognition (prior to 1 January 2018)

Revenue is measured at the fair value of the consideration received or receivable. Revenue is reduced for estimated customer returns, rebates and sales related tax.

Revenue is recognised when the amount of revenue can be reliably measured; when it is probable that future economic benefits will flow to the Group and when specific criteria have been met for each of the Group's activities, as described below.

Revenue from the sale of goods is recognised when the goods are delivered and title has passed.

3. 重要會計政策(續)

客戶合約收益(應用國際財務報 告準則第15號後)(續)

合約資產指本集團就向客戶換取本集團 已轉讓的貨品或服務而收取代價的權利 (尚未成為無條件),並根據國際財務報 告準則第9號評估減值。相反,應收款 項指本集團收取代價的無條件權利,即 代價到期支付前只須待時間流逝。

合約負債指本集團因已自客戶收取代價 (或到期收取的代價)而須向客戶轉讓貨 品或服務的責任。

與合約有關的合約資產及合約負債按淨 額基準入賬及呈列。

銷售成衣收益

本集團直接向客戶銷售成衣及收益於貨 品控制權轉移時確認,即貨品運往指定 地點(交付)時。於客戶獲得相關貨品控 制權前發生的運輸及其他相關活動均被 視為履約活動。於交付後,客戶可全權 酌情決定銷售貨品的分銷方式及價格, 於銷售貨品時負上主要責任,並承擔與 貨品相關的陳舊及遺失風險。本集團給 予其貿易客戶的信用期為15至120天。

收益確認(於二零一八年一月一 日前)

收益按已收或應收代價的公平值計量。 收益就估計客戶退貨、返利及銷售相關 税項作出扣減。

收益於收益金額能可靠計量;未來經濟 效益將可能流入本集團及本集團各業務 活動的特定條件達成(如下文所述)時確 認。

銷售貨品收益於貨品付運及所有權轉移 時確認。

For the year ended 31 December 2018 截至二零一八年十二月三十一日止年度

3. SIGNIFICANT ACCOUNTING POLICIES

Revenue recognition (prior to 1 January 2018) (Continued)

Interest income is accrued on a time basis, by reference to the principal outstanding and at the effective interest rate applicable, which is the rate that exactly discounts estimated future cash receipts through the expected life of the financial asset to that asset's net carrying amount on initial recognition.

Dividend income from investments is recognised when the shareholders' rights to receive payment have been established.

Property, plant and equipment

Property, plant and equipment including land and buildings held for use in the production or supply of goods or services, or for administrative purposes (other than construction in progress) are stated in the consolidated statement of financial position at cost or fair value less subsequent accumulated depreciation and accumulated impairment losses, if any.

Any revaluation increase arising on the revaluation of land and buildings is recognised in other comprehensive income and accumulated in property revaluation reserve, except to the extent that it reverses a revaluation decrease of the same asset previously recognised in profit or loss, in which case the increase is credited to profit or loss to the extent of the deficit previously charged. A decrease in net carrying amount arising on revaluation of an asset is recognised in profit or loss to the extent that it exceeds the balance, if any, on the property revaluation reserve relating to a previous revaluation of that asset. On the subsequent sale or retirement of a revalued asset, the attributable revaluation surplus is transferred to retained profits.

Depreciation is recognised to write off the cost or revalued amounts of items of property, plant and equipment (other than construction in progress and freehold land) less their residual values over their estimated useful lives, using the straight line method. The estimated useful lives, residual values and depreciation method are reviewed at the end of the reporting period, with the effect of any changes in estimate accounted for on a prospective basis.

3. 重要會計政策(續)

收益確認(於二零一八年一月一 日前)(續)

利息收入以時間基準並參考未償還本金 及適用實際利率計算,而該利率乃透過 金融資產的預期年期完全貼現估計未來 現金收入至首次確認時的資產賬面淨值 的利率。

來自投資的股息收入於股東收取款項的 權利確立時確認。

物業、廠房及設備

物業、廠房及設備(包括為用於生產或供 應貨品或服務或作行政用途而持有的土 地及樓宇,在建工程除外)按成本或公平 值減其後累計折舊及累計減值虧損(如 有)在綜合財務狀況表入賬。

任何因重估土地及樓宇所產生的重估增 值於其他全面收入確認,並於物業重估 儲備累計,惟撥回同一資產先前於損益 確認的重估減值除外,在此情況下,增 值將計入損益內(以先前扣除的虧絀為 限)。因資產重估而產生的賬面淨值減值 於損益確認,如其超出結餘(如有),則 於涉及先前重估該資產的物業重估儲備 確認。其後出售或終止使用重估資產 時,應佔重估盈餘撥入保留溢利。

折舊採用直線法確認,以撇銷成本或物 業、廠房及設備項目(在建工程及永久業 權土地除外)的成本或重估金額,並減去 估計可使用年期內的剩餘價值。估計可 使用年期、剩餘價值及折舊方法於報告 期末檢討,以使任何估計變動可按預期 基準列賬。

For the year ended 31 December 2018 截至二零一八年十二月三十一日止年度

3. SIGNIFICANT ACCOUNTING POLICIES

(Continued)

Property, plant and equipment (Continued)

Properties in the course of construction for production, supply or administrative purposes are carried at cost, less any recognised impairment loss. Costs include professional fees and, for qualifying assets, borrowing costs capitalised in accordance with the Group's accounting policy. Such properties are classified to the appropriate categories of property, plant and equipment when completed and ready for intended use. Depreciation of these assets, on the same basis as other property assets, commences when the assets are ready for their intended use.

An item of property, plant and equipment is derecognised upon disposal or when no future economic benefits are expected to arise from the continued use of the asset. Any gain or loss arising on the disposal or retirement of an item of property, plant and equipment is determined as the difference between the sales proceeds and the carrying amount of the asset and is recognised in profit or loss.

Prepaid lease payments

When a lease includes both land and building elements, the Group assesses the classification of each element as a finance or an operating lease separately based on the assessment as to whether substantially all the risks and rewards incidental to ownership of each element have been transferred to the Group, unless it is clear that both elements are operating leases in which case the entire lease is classified as an operating lease. Specifically, the minimum lease payments (including any lump-sum upfront payments) are allocated between the land and the building elements in proportion to the relative fair values of the leasehold interests in the land element and building element of the lease at the inception of the lease.

To the extent the allocation of the lease payments can be made reliably, interest in leasehold land that is accounted for as an operating lease is presented as "prepaid lease payments" in the consolidated statement of financial position and is amortised over the lease terms on a straight line basis. When the lease payments cannot be allocated reliably between the land and building elements, the entire lease is generally classified as a finance lease and accounted for as property, plant and equipment.

3. 重要會計政策(續)

物業、廠房及設備(續)

擬用於生產、供應或作行政用途的在建 物業按成本減任何已確認減值虧損列 賬。成本包括專業費用及(就合資格資產 而言)根據本集團會計政策資本化的借款 成本。該等物業在完工並可用作擬定用 途時分類至物業、廠房及設備的適當類 別。該等資產在可用作擬定用途時,開 始按與其他物業資產相同的基準計算折 舊。

物業、廠房及設備項目於出售或預期繼 續使用該資產不會帶來任何未來經濟利 益時終止確認。因出售或終止使用物 業、廠房及設備項目而產生的任何收益 或虧損按出售資產所得款項與其賬面值 的差額釐定,並於損益確認。

預付租賃款項

當租賃包括土地及樓宇時,本集團基於 各部分所有權的絕大部分風險及回報是 否轉移至本集團的評估,獨立評估各部 分作為融資或經營租賃進行的分類,除 非明確知悉各部分均屬經營租賃,在此 情況下整項租賃分類為經營租賃。具體 而言,最低租賃款項(包括任何一次性預 付款)在租賃期開始時,按租賃土地部分 及樓宇部分的租賃利益的相對公平值比 例分配至土地及樓宇部分。

租賃款項能夠可靠分配時,經營租賃的 租賃土地權益應在綜合財務狀況報表列 為「預付租賃款項」,按直線基準在租賃 期攤銷。倘租賃款項無法可靠分配至土 地及樓宇部分,整項租賃一般分類為融 資租賃,並入賬列作物業、廠房及設備。

For the year ended 31 December 2018 截至二零一八年十二月三十一日止年度

3. SIGNIFICANT ACCOUNTING POLICIES

(Continued)

Research and development expenditure

Expenditure on research activities is recognised as an expense in the period in which it is incurred. Expenditure on development activities is recognised as an expense in the period in which it is incurred when there is no internally-generated intangible asset arising from development activities.

Intangible assets

Intangible assets acquired in a business combination

Intangible assets acquired in a business combination are recognised separately from goodwill and are initially recognised at their fair value at the acquisition date (which is regarded as their cost).

Subsequent to initial recognition, intangible assets acquired in a business combination with finite useful lives are reported at cost less accumulated amortisation and any accumulated impairment losses, on the same basis as intangible assets that are acquired separately. Alternatively, intangible assets acquired in a business combination with indefinite useful lives are carried at cost less any subsequent accumulated impairment losses (see the accounting policy in respect of impairment losses on tangible and intangible assets below).

Derecognition of intangible assets

An intangible asset is derecognised on disposal, or when no future economic benefits are expected from use or disposal. Gains and losses arising from derecognition of an intangible asset, measured as the difference between the net disposal proceeds and the carrying amount of the asset, are recognised in profit or loss when the asset is derecognised.

Impairment losses on tangible and intangible assets other than goodwill (see the accounting policy in respect of goodwill above)

At the end of the reporting period, the Group reviews the carrying amounts of its tangible and intangible assets with finite useful lives to determine whether there is any indication that those assets have suffered an impairment loss. If any such indication exists, the recoverable amount of the asset is estimated in order to determine the extent of the impairment loss (if any).

3. 重要會計政策(續)

研發開支

研究活動開支於其產生期間確認為開 支。倘開發活動並無產生內部產生的無 形資產,則於產生開發活動支出期間將 其確認為開支。

無形資產

業務合併中收購的無形資產

業務合併中收購的無形資產與商譽分開 確認,初步按收購日期的公平值確認且 被視為其成本。

於初步確認後,業務合併中收購具有限 可使用年期的無形資產根據與獨立收購 的無形資產相同的基準按成本減累計攤 銷及任何累計減值虧損列賬。另外,業 務合併中收購具無限可使用年期的無形 資產則按成本減任何其後累計減值虧損 列賬(請參閱下文有關有形及無形資產減 值虧損的會計政策)。

終止確認無形資產

無形資產於出售或預期使用或出售有關 資產不會產生未來經濟利益時終止確 認。終止確認無形資產的收益及虧損按 出售所得款項淨額與資產賬面值的差額 計量,於資產終止確認時在損益確認。

有形及無形資產(商譽(見上文有 關商譽的會計政策)除外)的減值 虧損

於報告期末,本集團檢討其有形及具有 限可使用年期的無形資產的賬面值,以 釐定有否跡象顯示該等資產出現減值虧 損。倘出現任何有關跡象,則須估計資 產的可收回金額,以釐定減值虧損(如 有)的程度。

For the year ended 31 December 2018 截至二零一八年十二月三十一日止年度

3. SIGNIFICANT ACCOUNTING POLICIES (Continued)

Impairment losses on tangible and intangible assets other than goodwill (see the accounting policy in respect of goodwill above) (Continued)

The recoverable amount of tangible and intangible assets are estimated individually, when it is not possible to estimate the recoverable amount of an individual asset, the Group estimates the recoverable amount of the CGU to which the asset belongs. When a reasonable and consistent basis of allocation can be identified, corporate assets are also allocated to individual CGUs, or otherwise they are allocated to the smallest group of CGUs for which a reasonable and consistent allocation basis can be identified.

Intangible assets with indefinite useful lives and intangible assets not yet available for use are tested for impairment at least annually, and whenever there is an indication that they may be impaired.

The recoverable amount is the higher of fair value less costs of disposal and value in use. In assessing value in use, the estimated future cash flows are discounted to their present value using a pre-tax discount rate that reflects current market assessments of the time value of money and the risks specific to the asset (or a CGU) for which the estimates of future cash flows have not been adjusted.

If the recoverable amount of an asset (or a CGU) is estimated to be less than its carrying amount, the carrying amount of the asset (or CGU) is reduced to its recoverable amount. In allocating the impairment loss, the impairment loss is allocated first to reduce the carrying amount of any goodwill (if applicable) and then to the other assets on a pro-rata basis based on the carrying amount of each asset in the unit. The carrying amount of an asset is not reduced below the highest of its fair value less costs of disposal (if measurable), its value in use (if determinable) and zero. The amount of the impairment loss that would otherwise have been allocated to the asset is allocated pro rata to the other assets of the unit. An impairment loss is recognised immediately in profit or loss, unless the relevant asset is carried at a revalued amount under another standard, in which case the impairment loss is treated as a revaluation decrease under that standard.

3. 重要會計政策(續)

有形及無形資產(商譽(見上文有 關商譽的會計政策)除外)的減值 虧損(續)

有形及無形資產的可收回金額乃個別地 進行估計,倘無法估計個別資產的可收 回金額,則本集團會估計該資產所屬現 金產生單位的可收回金額。倘可識別合 理及一致的分配基準,則企業資產亦會 分配至個別現金產生單位,或分配至可 按合理及一致分配基準識別的最小組別 現金產生單位。

具無限可使用年期的無形資產及尚未可 供使用的無形資產乃至少每年及每當有 跡象顯示可能減值時進行減值測試。

可收回金額為公平值減出售成本與使用 價值兩者中的較高值。於評估使用價值 時,乃以反映目前市場對金錢時間價值 及估計未來現金流量未調整的資產(或現 金產生單位)的獨有風險的税前貼現率將 估計未來現金流量貼現至現值。

倘估計資產(或現金產生單位)的可收回 金額少於其賬面值,資產(或現金產生單 位)的賬面值下調至其可收回金額。於分 配減值虧損時,首先分配減值虧損以減 少任何商譽的賬面值(如適用),然後 定 以仍根據該單位各資產的賬面值分配 其他資產。資產販面值不得減至低於 其他 資產(如可計量)及零三者中的最高值。 原可另行分配至資產的減值虧損金額損 即時於損益確認,除非相關資產根據另 一準則按重估值入賬,在此情況下減值 虧損根據該準則以重估值減少處理。

For the year ended 31 December 2018 截至二零一八年十二月三十一日止年度

3. SIGNIFICANT ACCOUNTING POLICIES (Continued)

Impairment losses on tangible and intangible assets other than goodwill (see the accounting policy in respect of goodwill above) (Continued)

Where an impairment loss subsequently reverses, the carrying amount of the asset (or CGU) is increased to the revised estimate of its recoverable amount, but so that the increased carrying amount does not exceed the carrying amount that would have been determined had no impairment loss been recognised for the asset (or CGU) in prior years. A reversal of an impairment loss is recognised immediately in profit or loss, unless the relevant asset is carried at a revalued amount under another standard, in which case the reversal of the impairment loss is treated as a revaluation increase under that standard.

Inventories

Inventories are stated at the lower of cost and net realisable value. Cost of inventories is determined on the weighted average method. Net realisable value represents the estimated selling price for inventories less all estimated costs of completion and costs necessary to make the sale.

Leasing

The Group as lessee

Operating lease payments, including the cost of acquiring land held under operating leases, are recognised as an expense on a straight line basis over the lease terms, except where another systematic basis is more representative of the time pattern in which economic benefits from the leased asset are consumed. Contingent rentals arising under operating leases are recognised as an expense in the period in which they are incurred.

In the event that lease incentives are received to enter into operating leases, such incentives are recognised as a liability. The aggregate benefit of incentives is recognised as a reduction of rental expense on a straight line basis, except where another systematic basis is more representative of the time pattern in which economic benefits from the leased asset are consumed.

3. 重要會計政策(續)

有形及無形資產(商譽(見上文有 關商譽的會計政策)除外)的減值 虧損(續)

倘減值虧損於其後撥回,則該項資產(或 現金產生單位)的賬面值會增加至其經修 訂的估計可收回金額,惟增加後的賬面 值不得超出假設過往年度並無就該項資 產(或現金產生單位)確認減值虧損時原 應釐定的賬面值。減值虧損撥回即時於 損益確認,除非相關資產根據另一準則 按重估值入賬,在此情況下減值虧損根 據該準則以重估值增加處理。

存貨

存貨按成本值與可變現淨值的較低者列 賬。存貨成本按加權平均法釐定。可變 現淨值按存貨估計售價減所有估計完成 成本及銷售所需成本計算。

租賃

本集團作為承租人

經營租賃付款(包括收購根據經營租約持 有的土地的成本)以直線法,按租期確認 為開支,除非另有系統性基準較時間性 模式更能展現租賃資產經濟效益的消 耗。經營租賃下的或然租金在產生當期 確認為開支。

倘訂立經營租賃可以獲得租賃優惠,該 等優惠作為負債確認。優惠整體利益以 直線法沖減租金開支,除非另有系統性 基準較時間性模式更能展現租賃資產經 濟效益的消耗。

For the year ended 31 December 2018 截至二零一八年十二月三十一日止年度

3. SIGNIFICANT ACCOUNTING POLICIES

(Continued)

Foreign currencies

In preparing the financial statements of each individual group entity, transactions in currencies other than the functional currency of that entity (foreign currencies) are recognised at the rates of exchange prevailing on the dates of the transactions. At the end of the reporting period, monetary items denominated in foreign currencies are retranslated at the rates prevailing on the date when the fair value was determined. Non-monetary items that are measured in terms of historical cost in a foreign currency are not retranslated.

Exchange differences arising on the settlement of monetary items, and on the retranslation of monetary items, are recognised in profit or loss in the period in which they arise except for exchange differences on monetary items receivable from or payable to a foreign operation of which settlement is neither planned nor likely to occur (therefore forming part of the net investment in the foreign operation), which are recognised initially in other comprehensive income and reclassified from equity to profit or loss on disposal or partial disposal of the Group's interests.

For the purposes of presenting the consolidated financial statements, the assets and liabilities of the Group's foreign operations are translated into the presentation currency of the Group (i.e. US\$) using exchange rates prevailing at the end of the reporting period. Income and expenses items are translated at the average exchange rates for the period, unless exchange rates fluctuate significantly during that period, in which case the exchange rates at the dates of the transactions are used. Exchange differences arising, if any, are recognised in other comprehensive income and accumulated in equity under the heading of exchange reserve.

On the disposal of a foreign operation (i.e. a disposal of the Group's entire interest in a foreign operation, or a disposal involving loss of control over a subsidiary that includes a foreign operation, or a partial disposal of an interest in an associate that includes a foreign operation of which the retained interest becomes financial assets), all of the exchange differences accumulated in equity in respect of that operation attributable to the owners of the Company are reclassified to profit or loss.

3. 重要會計政策(續)

外幣

編製個別集團實體的財務報表時,以該 實體功能貨幣以外的貨幣(外幣)所進行 交易乃按交易當日的當前匯率確認。於 報告期末,以外幣列值的貨幣項目乃按 釐定公平值當日的當前匯率重新換算。 以外幣歷史成本計量的非貨幣項目則不 予重新換算。

因結算貨幣項目及重新換算貨幣項目而 產生的匯兑差額,於其產生期間在損益 內確認,惟應收或應付海外業務而結算 並無計劃亦不可能發生(因此構成海外業 務投資淨額的一部分)的貨幣項目匯兑差 額除外,該等匯兑差額初步於其他全面 收入內確認,並於出售或部分出售本集 團權益時自權益重新分類至損益。

就呈列綜合財務報表而言,本集團的海 外業務資產及負債按報告期末當時的匯 率換算為本集團的呈列貨幣美元。收益 及開支按期內平均匯率換算,除非該期 間匯率大幅波動,在此情況下則會使用 交易日的匯率換算。所產生匯兑差額(如 有)於其他全面收入確認並於匯兑儲備項 下權益中累計。

於出售海外業務(即出售本集團於海外業 務的全部權益或涉及失去對一間附屬公 司(包括海外業務)的控制權或出售一間 聯營公司(包括保留權益成為金融資產的 海外業務)的部分權益)時,則本公司擁 有人應佔該業務相關所有權益累計的匯 兑差額將重新分類至損益。

For the year ended 31 December 2018 截至二零一八年十二月三十一日止年度

3. SIGNIFICANT ACCOUNTING POLICIES

(Continued)

Foreign currencies (Continued)

In addition, in relation to a partial disposal of a subsidiary that includes a foreign operation that does not result in the Group losing control over the subsidiary, the proportionate share of accumulated exchange differences are re-attributed to noncontrolling interests and are not recognised in profit or loss. For all other partial disposals (i.e. partial disposal of associates that do not result in the Group losing significant influence), the proportionate share of the accumulated exchange differences is reclassified to profit or loss.

Goodwill and fair value adjustments on identifiable assets acquired and liabilities assumed through acquisition of a foreign operation are treated as assets and liabilities of the foreign operation and translated at the rate of exchange prevailing at the end of the reporting period. Exchange differences arising are recognised in other comprehensive income and accumulated in equity.

Taxation

Income tax expense represents the sum of the tax currently payable and deferred tax.

The tax currently payable is based on taxable profit for the year. Taxable profit differs from "profit before tax" as reported in the consolidated statement of profit or loss and other comprehensive income because of items of income or expense that are taxable or deductible in other years and items that are never taxable or deductible. The Group's liability for current tax is calculated using tax rates that have been enacted or substantively enacted by the end of the reporting period.

Deferred tax is recognised on temporary differences between the carrying amounts of assets and liabilities in the consolidated financial statements and the corresponding tax bases used in the computation of taxable profit. Deferred tax liabilities are generally recognised for all taxable temporary differences. Deferred tax assets are generally recognised for all deductible temporary differences to the extent that it is probable that taxable profits will be available against which those deductible temporary differences can be utilised. Such deferred tax assets and liabilities are not recognised if the temporary difference arises from goodwill or from the initial recognition (other than in a business combination) of other assets and liabilities in a transaction that affects neither the taxable profit nor the accounting profit. In addition, deferred tax liabilities are not recognised if the temporary difference arises from the initial recognition of goodwill.

3. 重要會計政策(續)

外幣(續)

另外,出售一間附屬公司(包括海外業務)部分權益而並無導致本集團失去對該 附屬公司的控制權時,相應比例的累計 匯兑差額重新撥入非控股權益,但並不 會於損益中確認。至於所有其他部分出 售(即部分出售聯營公司而並無導致本集 團失去重大影響力),相應比例的累計匯 兑差額重新分類至損益。

透過收購海外業務而產生商譽以及所收 購可識別資產及所承擔負債公平值的調 整,被視作海外業務的資產及負債處 理,並以報告期末當前匯率換算。匯兑 差額於其他全面收入中確認及於權益中 累計。

税項

所得税開支指現時應付税項及遞延税項 的總和。

現時應付税項按年內應課税溢利計算。 應課税溢利與綜合損益及其他全面收入 表所報 [除税前溢利]不同,此乃由於在 其他年度應課税或可扣減的收支項目從 未課税或扣税。本集團即期税項負債採 用於報告期末已實施或大致上已實施的 税率計量。

For the year ended 31 December 2018 截至二零一八年十二月三十一日止年度

3. SIGNIFICANT ACCOUNTING POLICIES

(Continued)

Taxation (Continued)

Deferred tax liabilities are recognised for taxable temporary differences associated with investments in subsidiaries and interest in an associate, except where the Group is able to control the reversal of the temporary difference and it is probable that the temporary difference will not reverse in the foreseeable future. Deferred tax assets arising from deductible temporary differences associated with such investments and interest are only recognised to the extent that it is probable that there will be sufficient taxable profits against which to utilise the benefits of the temporary differences and they are expected to reverse in the foreseeable future.

The carrying amount of deferred tax assets is reviewed at the end of the reporting period and reduced to the extent that it is no longer probable that sufficient taxable profits will be available to allow all or part of the assets to be recovered.

Deferred tax assets and liabilities are measured at the tax rates that are expected to apply in the period in which the liability is settled or the asset is realised, based on tax rates (and tax laws) that have been enacted or substantively enacted by the end of the reporting period.

The measurement of deferred tax liabilities and assets reflects the tax consequences that would follow from the manner in which the Group expects, at the end of the reporting period, to recover or settle the carrying amount of its assets and liabilities.

Deferred tax assets and liabilities are offset when there is a legally enforceable right to set off current tax assets against current tax liabilities and when they relate to income taxes levied by the same taxation authority and the Group intends to settle its current tax assets and liabilities on a net basis.

Current and deferred tax are recognised in profit or loss, except when they relate to items that are recognised in other comprehensive income or directly in equity, in which case, the current and deferred tax are also recognised in other comprehensive income or directly in equity respectively. Where current tax or deferred tax arises from the initial accounting for a business combination, the tax effect is included in the accounting for the business combination.

3. 重要會計政策(續)

税項(續)

遞延税項負債乃按因於附屬公司的投資 與於一間聯營公司的權益引致的應課税 暫時性差額而確認,惟倘本集團可控制 暫時性差額的撥回及暫時性差額很可能 於可見將來無法撥回的情況除外。與該 等投資相關的可扣税暫時性差額所產生 的遞延税項資產,僅於很可能有足夠應 課税溢利可抵銷暫時性差額且預計於可 見將來可以撥回時確認。

遞延税項資產的賬面值於報告期末進行 審閱,並於不再有足夠應課税溢利可用 以收回所有或部分資產時作出相應扣減。

遞延税項資產和負債,以報告期末已頒 佈或實質上已頒佈的税率(和税法)為基 礎,按預期清償該負債或變現該資產當 期的税率計量。

遞延税項負債和資產的計量反映本集團 在報告期末預期收回或清償其資產和負 債賬面金額的方式所導致的納税後果。

倘有可依法執行權利以即期税項資產抵 銷即期税項負債,而遞延税項與由同一 税務機構徵收的所得税相關,且本集團 有意以淨額基準結算其即期税項資產及 負債,則遞延税項資產及遞延税項負債 可相互抵銷。

即期和遞延税項於損益中確認,除非其 與於其他全面收入確認或直接於權益確 認的項目相關,在此情況下,即期和遞 延税項亦分別於其他全面收入確認或直 接於權益確認。倘業務合併初始會計列 賬產生即期税項或遞延税項,則税項影 響計入業務合併的會計列賬。

For the year ended 31 December 2018 截至二零一八年十二月三十一日止年度

3. SIGNIFICANT ACCOUNTING POLICIES

(Continued)

Borrowing costs

Borrowing costs directly attributable to the acquisition, construction or production of qualifying assets, which are assets that necessarily take a substantial period of time to get ready for their intended use or sale, are added to the cost of those assets until such time as the assets are substantially ready for their intended use or sale.

Investment income earned on the temporary investment of specific borrowings pending their expenditure on qualifying assets is deducted from the borrowing costs eligible for capitalisation.

All other borrowing costs are recognised in profit or loss in the period in which they are incurred.

Retirement benefit costs and termination benefits

Payments to defined contribution retirement benefit plans, statemanaged retirement benefit schemes and the Mandatory Provident Fund Scheme are recognised as an expense when employees have rendered service entitling them to have the contributions made.

For the defined benefit plan, the cost of providing benefits is determined using the projected unit credit method, with actuarial valuations being carried out at the end of the annual reporting period.

Defined benefit costs are categorised as service cost (including current service cost, past service cost, as well as gains and losses on curtailments and settlements), net interest expense or income and remeasurement.

The Group presents the first two components of defined benefit costs in profit or loss. Curtailment gains and losses are accounted for as past service costs. Past service cost is the change in the present value of the defined benefit obligation resulting from a plan amendment or curtailment and is recognised in profit or loss in the period of a plan amendment. Net interest is calculated by applying the discount rate at the beginning of the period to the net defined benefit liability or asset.

3. 重要會計政策(續)

借款成本

收購、興建或生產合資格資產(為需要頗 長時間方可用作擬定用途或出售的資產) 直接應佔的借款成本乃計入該等資產的 成本,直至資產大體上可用作擬定用途 或出售。

將該借款用於合資格資產前所作暫時投 資賺取的投資收入,乃自可用作資本化 的借款成本中扣除。

所有其他借款成本乃於產生的期間於損 益確認。

退休福利成本及離職福利

向定額供款退休福利計劃、國家管理的 退休福利計劃及強制性公積金計劃作出 的款項於僱員因提供服務而享有供款時 確認為開支。

就定額福利計劃而言,提供福利的成本 按預計單位福利法釐定,並於年度報告 期末進行精算評估。

定額福利成本分為服務成本(包括當期服 務成本、過往服務成本,以及縮減及結 算的收益及虧損),淨利息開支或收入及 重新計量。

本集團於損益呈列首兩部分定額福利成 本。縮減收益及虧損入賬列作過往服務 成本。過往服務成本乃計劃修訂或縮減 導致的定額福利責任現值變動,於計劃 作出修訂期間內在損益確認。淨利息採 用期初貼現率按定額福利負債或資產淨 值計算。

For the year ended 31 December 2018 截至二零一八年十二月三十一日止年度

3. SIGNIFICANT ACCOUNTING POLICIES (Continued)

Retirement benefit costs and termination benefits (Continued)

Remeasurement, comprising actuarial gains and losses, and the return on plan assets (excluding amounts included in net interest on the net defined benefit liabilities/assets), is reflected immediately in the consolidated statement of financial position with a charge or credit recognised in other comprehensive income in the period in which they occur. Remeasurement recognised in other comprehensive income is reflected immediately in retained profits and will not be reclassified to profit or loss.

The retirement benefit obligation or asset recognised in the consolidated statement of financial position represents the actual deficit or surplus in the Group's defined benefit plan. Any such surplus is limited to the present value of any economic benefits available in the form of refunds or reductions in future contributions to the plans.

Termination benefits result from either the Group's decision to terminate the employment or an employee's decision to accept the Group's offer of benefits in exchange for termination of employment. The Group recognises a liability for benefits at the earlier of when the Group entity can no longer withdraw the offer of the termination benefit and when it recognises any related restructuring costs.

Short-term employee benefits

Short-term employee benefits are recognised at the undiscounted amount of the benefits expected to be paid as and when employees render the services. All short-term employee benefits are recognised as an expense unless another IFRS requires or permits the inclusion of the benefit in the cost of an asset.

A liability is recognised for benefits accruing to employees (such as wages and salaries, annual leave and sick leave) after deducting any amount already paid.

3. 重要會計政策(續)

退休福利成本及離職福利(續)

重新計量包括精算收益及虧損及計劃資 產(不包括計入定額福利負債/資產淨值 的淨利息的金額)回報,即時於發生期間 在綜合財務狀況表反映及於其他全面收 入確認收入或支出。於其他全面收入確 認的重新計量即時於保留溢利反映,不 會重新分類為損益。

於綜合財務狀況表確認的退休福利責任 或資產指本集團定額福利計劃的實際虧 損或盈餘。任何相關盈餘以未來計劃供 款中可以退款或減少形式使用的任何經 濟福利現值為限。

離職福利因本集團決定終止僱傭或僱員 決定接受本集團以福利交換終止僱傭的 要約而產生。本集團於集團實體無法撤 回終止福利要約或確認任何相關重組成 本時(以較早者為準)確認福利負債。

短期僱員福利

短期僱員福利在僱員提供服務時按預期 支付福利的未貼現金額確認。所有短期 僱員福利均被確認為開支,除非另有國 際財務報告準則要求或允許在資產成本 中納入福利則作別論。

僱員應得福利(如工資及薪金、年假及病 假等)經扣除任何已付金額後確認為負 債。 For the year ended 31 December 2018 截至二零一八年十二月三十一日止年度

3. SIGNIFICANT ACCOUNTING POLICIES (Continued)

Share-based payment arrangements

Equity-settled share-based payments to employees and others providing similar services are measured at the fair value of the equity instruments at the grant date.

The fair value determined at the grant date of the equity-settled share-based payments is expensed to profit or loss on a straight line basis over the vesting period, based on the Group's estimate of equity instruments that will eventually vest, with a corresponding increase in equity (capital reserve or share award reserve). At the end of the reporting period, the Group revises its estimate of the number of equity instruments expected to vest based on assessment of all relevant non-market vesting conditions. The impact of the revision of the original estimates, if any, is recognised in profit or loss such that the cumulative expense reflects the revised estimate, with a corresponding adjustment to the share award reserve.

For grants of shares that vest immediately at the date of grant, the fair value of the awarded shares is recognised immediately in profit or loss.

When the awarded shares vest and are transferred to the awardees, the amount previously recognised in the share award reserve will be transferred to share premium.

Financial instruments

Financial assets and financial liabilities are recognised when a group entity becomes a party to the contractual provisions of the instrument. All regular way purchases or sales of financial assets are recognised and derecognised on a trade date basis. Regular way purchases or sales are purchases or sales of financial assets that require delivery of assets within the time frame established by regulation or convention in the market place.

Financial assets and financial liabilities are initially measured at fair value except for trade receivables arising from contracts with customers, which are initially measured in accordance with IFRS 15 since 1 January 2018. Transaction costs that are directly attributable to the acquisition or issue of financial assets and financial liabilities (other than financial assets and financial liabilities at fair value through profit or loss) are added to or deducted from the fair value of the financial assets or financial liabilities, as appropriate, on initial recognition. Transaction costs directly attributable to the acquisition of financial assets or financial liabilities at fair value through profit or loss are recognised immediately in profit or loss.

3. 重要會計政策(續)

以股份為基礎支付安排

以權益結算並以股份為基礎支付予員工 的款項及其他提供的類似服務按授出日 期股本工具的公平值計量。

於以權益結算並以股份為基礎支付的授 出日期釐定的公平值,基於本集團預計 將最終歸屬的股本工具按直線法於歸屬 期內在損益支銷,而權益(資本儲備或股 份獎勵儲備)亦相應增加。於報告期末, 本集團根據所有相關非市場歸屬條件的 評估修訂其對預期歸屬的股本工具數目 的估計。修訂原有估計的影響(如有)於 損益內確認,致使累計開支能反映經修 訂估計,股份獎勵儲備亦作出相應調整。

就於授出日期即時歸屬的股份授出而 言,已授出股份的公平值即時於損益確 認。

於獎勵股份歸屬及轉撥至受獎人,過往 於股份獎勵儲備確認的金額將轉至股份 溢價。

金融工具

金融資產及金融負債會於集團實體成為 工具合約性條文的訂約方時確認。所有 以常規方式購入或出售的金融資產均按 買賣日期基準確認及終止確認。以常規 方式購入或出售指須於市場規定或慣例 所訂時限內交付資產的金融資產購入或 出售。

金融資產及金融負債初步按公平值計 量,惟自二零一八年一月一日起,客戶 合約產生的貿易應收款項初步按國際財 務報告準則第15號計量。收購或發行金 融資產及金融負債(透過損益按公平值列 賬的金融資產及金融負債除外)直接應佔 的交易成本乃於初步確認時加入金融資 產或金融負債(按適用者)的公平 值扣除。收購透過損益按公平值列賬的 金融資產或金融負債直接應佔的交易成 本會即時於損益內確認。

For the year ended 31 December 2018 截至二零一八年十二月三十一日止年度

3. SIGNIFICANT ACCOUNTING POLICIES

(Continued)

Financial instruments (Continued)

The effective interest method is a method of calculating the amortised cost of a financial asset or financial liability and of allocating interest income and interest expense over the relevant period. The effective interest rate is the rate that exactly discounts estimated future cash receipts and payments (including all fees paid or received that form an integral part of the effective interest rate, transaction costs and other premiums or discounts) through the expected life of the financial asset or financial liability, or, where appropriate, a shorter period, to the net carrying amount on initial recognition.

Financial assets

Classification and subsequent measurement of financial assets (upon application of IFRS 9 in accordance with transitions in note 2)

Financial assets that meet the following conditions are subsequently measured at amortised cost:

- the financial asset is held within a business model whose objective is to collect contractual cash flows; and
- the contractual terms give rise on specified dates to cash flows that are solely payments of principal and interest on the principal amount outstanding.

Financial assets that meet the following conditions are subsequently measured at fair value through other comprehensive income ("**FVTOCI**"):

- the financial asset is held within a business model whose objective is achieved by both collecting contractual cash flows and selling; and
- the contractual terms give rise on specified dates to cash flows that are solely payments of principal and interest on the principal amount outstanding.

All other financial assets are subsequently measured at fair value through profit or loss ("**FVTPL**").

3. 重要會計政策(續)

金融工具(續)

實際利率法乃計算金融資產或金融負債 攤銷成本及按有關期間攤分利息開支的 方法。實際利率乃於初步確認時將估計 未來現金收入及付款(包括構成實際利率 一部分的所有已付及已收費用、交易成 本及其他溢價或折讓)按金融資產或金融 負債的預期可使用年期,或(視乎情況而 定)較短期間準確貼現至賬面淨值的利 率。

金融資產

金融資產的分類及後續計量(按照附註**2** 的過渡條文應用國際財務報告準則第**9** 號)

符合以下條件的金融資產其後按攤銷成 本計量:

- 在旨在收回合約現金流量的業務模 式下持有的金融資產;及
- 合約條款於特定日期產生僅為支付 本金及尚未償還本金的利息的現金 流量。

符合以下條件的金融資產其後按公平值 計入其他全面收入(「**按公平值計入其他 全面收入**」)計量:

- 在旨在收回合約現金流量及銷售的 業務模式下持有的金融資產;及
- 合約條款於特定日期產生僅為支付
 本金及尚未償還本金的利息的現金
 流量。

所有其他金融資產其後按公平值計入損 益(「**按公平值計入損益**」)計量。

3. SIGNIFICANT ACCOUNTING POLICIES

(Continued)

Financial instruments (Continued) Financial assets (Continued) *Classification and subsequent measurement of financial assets (upon application of IFRS 9 in accordance with transitions in note 2)* (Continued)

(i) Amortised cost and interest income Interest income is recognised using the effective interest method for financial assets measured subsequently at amortised cost and receivables subsequently measured at FVTOCI. Interest income is calculated by applying the effective interest rate to the gross carrying amount of a financial asset, except for financial assets that have subsequently become credit-impaired (see below). For financial assets that have subsequently become creditimpaired, interest income is recognised by applying the effective interest rate to the amortised cost of the financial asset from the next reporting period. If the credit risk on the credit-impaired financial instrument improves so that the financial asset is no longer credit-impaired, interest income is recognised by applying the effective interest rate to the gross carrying amount of the financial asset from the beginning of the reporting period following the determination that the asset is no longer credit-impaired.

(ii) Receivables classified as at FVTOCI

Subsequent changes in the carrying amounts for receivables classified as at FVTOCI as a result of interest income calculated using the effective interest method are recognised in profit or loss. All other changes in the carrying amount of these receivables are recognised in other comprehensive income ("**OCI**"). Impairment allowances are recognised in profit or loss with corresponding adjustment to OCI without reducing the carrying amounts of these receivables. The amounts that are recognised in profit or loss are the same as the amounts that would have been recognised in profit or loss if these receivables had been measured at amortised cost. When these receivables are derecognised, the cumulative gains or losses previously recognised in other comprehensive income are reclassified to profit or loss.

3. 重要會計政策(續)

金融工具(續) 金融資產(續) 金融資產的分類及後續計量(按照附註2 的過渡條文應用國際財務報告準則第9

號)(續)

(j)

- 攤銷成本及利息收入 其後按攤銷成本計量的金融資產及 其後按公平值計入其他全面收入計 量的應收款項採用實際利率法確認 利息收入。利息收入乃透過將實際 利率應用於金融資產的賬面值而計 算,惟其後出現信貸減值的金融資 產則除外(見下文)。就其後出現信 貸減值的金融資產而言,利息收入 按將實際利率應用於自下個報告期 起計的金融資產攤銷成本予以確 認。倘出現信貸減值金融工具的信 貸風險降低,令金融資產不再維持 信貸減值,則利息收入在斷定資產 不再維持信貸減值後,按將實際利 率應用於自報告期初起計的金融資 產賬面總值予以確認。
- 分類為按公平值計入其他全面收入 (ii) 的應收款項 因採用實際利率法計算利息收入, 導致分類為按公平值計入其他全面 收入的應收款項的賬面值其後變動 於損益內確認。該等應收款項的賬 面值的所有其他變動乃於其他全面 收入(「其他全面收入」)確認。於損 益內確認的減值撥備連同其他全面 收入的相應調整並無扣減該等應收 款項的賬面值。倘該等應收款項已 按攤銷成本計量,則於損益內確認 的金額與原應於損益內確認的金額 相同。倘終止確認該等應收款項, 則先前於其他全面收入確認的累計 收益或虧損將重新分類至損益。

For the year ended 31 December 2018 截至二零一八年十二月三十一日止年度

3. SIGNIFICANT ACCOUNTING POLICIES

(Continued)

Financial instruments (Continued) *Financial assets* (Continued) *Classification and subsequent measurement of financial assets (upon application of IFRS 9 in accordance with transitions in note 2)* (Continued)

(iii) Financial assets at FVTPL Financial assets that do not meet the criteria for being measured at amortised cost or FVTOCI or designated at FVTOCI are measured at FVTPL.

Financial assets at FVTPL are measured at fair value at the end of the reporting period, with any fair value gains or losses recognised in profit or loss. The net gain or loss recognised in profit or loss incorporates any dividend or interest earned on the financial asset and is included in the "other income, gains or losses" line item.

Impairment of financial assets (upon application of IFRS 9 in accordance with transitions in note 2)

The Group recognises a loss allowance under ECL on financial assets which are subject to impairment under IFRS 9 (including trade, bills and other receivables, trade receivables at FVTOCI, loan receivables, amounts due from an associate/related companies and bank balances). The amount of ECL is updated at each reporting date to reflect changes in credit risk since initial recognition.

Lifetime ECL represents the ECL that will result from all possible default events over the expected life of the relevant instrument. In contrast, 12-months' ECL ("**12m ECL**") represents the portion of lifetime ECL that is expected to result from default events that are possible within 12 months after the reporting date. Assessments are made based on the Group's historical credit loss experience, adjusted for factors that are specific to the debtors, general economic conditions and an assessment of both the current conditions at the reporting date as well as the forecast of future conditions.

The Group always recognises lifetime ECL for trade receivables without any significant financing component. The ECL on these assets is assessed individually for debtors with significant balances.

3. 重要會計政策(續)

金融工具(續) 金融資產(續)

金融資產的分類及後續計量(按照附註**2** 的過渡條文應用國際財務報告準則第**9** 號)(續)

(iii) 按公平值計入損益的金融資產 不符合按攤銷成本或按公平值計入 其他全面收入或指定為按公平值計 入其他全面收入計量準則的金融資 產按公平值計入損益計量。

> 按公平值計入損益的金融資產於報 告期末按公平值計量,並於損益內 確認任何公平值收益或虧損。於損 益確認的收益或虧損淨額包括就金 融資產賺取的任何股息或利息,並 計入「其他收入、收益或虧損」項 下。

金融資產減值(按照附註**2**的過渡條文應 用國際財務報告準則第**9**號)

本集團就須根據國際財務報告準則第9 號計提減值的金融資產(包括貿易應收款 項、應收票據及其他應收款項、按公平 值計入其他全面收入的貿易應收款項、 應收貸款、應收一間聯營公司款項/關 聯公司款項及銀行結餘)的預期信貸虧損 確認虧損撥備。預期信貸虧損金額於各 報告日期更新,以反映自初始確認以來 信貸風險的變動。

永久預期信貸虧損指於相關工具預期年 期內發生的所有可能違約事件所導致的 預期信貸虧損。相反,12個月預期信貸 虧損(「12個月預期信貸虧損」)指預期於 報告日期後12個月內可能發生的違約事 件所導致的部分永久預期信貸虧損。評 估根據本集團過往信貸虧損經驗進行, 並根據應收賬款特定因素、整體經濟狀 況以及於報告日期對當前狀況及未來狀 況預測的評估而作出調整。

本集團一直就並無重大融資部分的貿易 應收款項確認永久預期信貸虧損。該等 資產的預期信貸虧損乃就具重大結餘的 應收賬款進行個別評估。

3. SIGNIFICANT ACCOUNTING POLICIES

(Continued)

Financial instruments (Continued) **Financial assets** (Continued) **Impairment of financial assets (upon application of IFRS 9 in accordance with transitions in note 2)** (Continued)

For all other instruments, the Group measures the loss allowance equal to 12m ECL, unless there has been a significant increase in credit risk since initial recognition, in which case the Group recognises lifetime ECL. The assessment of whether lifetime ECL should be recognised is based on significant increases in the likelihood or risk of a default occurring since initial recognition.

(i) Significant increase in credit risk

In assessing whether the credit risk has increased significantly since initial recognition, the Group compares the risk of a default occurring on the financial instrument at the reporting date with the risk of a default occurring on the financial instrument at the date of initial recognition. In making this assessment, the Group considers both quantitative and qualitative information that is reasonable and supportable, including historical experience and forward-looking information that is available without undue cost or effort.

In particular, the following information is taken into account when assessing whether credit risk has increased significantly:

- an actual or expected significant deterioration in the financial instrument's external (if available) or internal credit rating;
- significant deterioration in external market indicators of credit risk, e.g. a significant increase in the credit spread, the credit default swap prices for the debtor;
- existing or forecast adverse changes in business, financial or economic conditions that are expected to cause a significant decrease in the debtor's ability to meet its debt obligations;
- an actual or expected significant deterioration in the operating results of the debtor;
- an actual or expected significant adverse change in the regulatory, economic, or technological environment of the debtor that results in a significant decrease in the debtor's ability to meet its debt obligations.

3. 重要會計政策(續)

金融工具(續)

金融資產(續)

金融資產減值(按照附註**2**的過渡條文應 用國際財務報告準則第**9**號)(續)

就所有其他工具而言,本集團計量虧損 撥備等於12個月預期信貸虧損,除非當 信貸風險自初始確認以來顯著增加,則 本集團確認永久預期信貸虧損。應否確 認永久預期信貸虧損乃根據自初始確認 以來有否出現違約的可能性或風險顯著 增加而進行評估。

(i) 信貸風險顯著增加 於評估信貸風險自初始確認以來有 否顯著增加時,本集團比較金融工 具於報告日期出現違約的風險與該 金融工具於初始確認日期出現違約 的風險。作此評估時,本集團會考 慮合理可靠的定量及定性資料,包 括過往經驗及毋須花費不必要成本 或工作即可獲得的前瞻性資料。

> 尤其是,評估信貸風險有否顯著增 加時會考慮下列資料:

- 金融工具外界(如有)或內部
 信貸評級的實際或預期出現
 重大惡化;
- 信貸風險的外界市場指標出 現重大惡化,例如信貸息差 大幅增加,債務人的信貸違 約掉期價格大幅上升;
- 業務、財務或經濟狀況的現 有或預測不利變動,預期將 導致債務人履行其債務責任 的能力大幅下降;
- 債務人經營業績的實際或預 期出現重大惡化;
- 債務人監管、經濟或技術環 境的實際或預期重大不利變 動,導致債務人履行其債務 責任的能力大幅下降。

For the year ended 31 December 2018 截至二零一八年十二月三十一日止年度

3. SIGNIFICANT ACCOUNTING POLICIES

(Continued)

Financial instruments (Continued) *Financial assets* (Continued) *Impairment of financial assets (upon application of IFRS 9 in accordance with transitions in note 2)* (Continued)

(i) Significant increase in credit risk (Continued)

Irrespective of the outcome of the above assessment, the Group presumes that the credit risk has increased significantly since initial recognition when contractual payments are more than 30 days past due, unless the Group has reasonable and supportable information that demonstrates otherwise.

Despite the foregoing, the Group assumes that the credit risk on a financial asset has not increased significantly since initial recognition if the financial asset is determined to have low credit risk at the end of the reporting period. A financial asset is determined to have low credit risk if (i) it has a low risk of default, (ii) the borrower has a strong capacity to meet its contractual cash flow obligations in the near term and (iii) adverse changes in economic and business conditions in the longer term may, but will not necessarily, reduce the ability of the borrower to fulfil its contractual cash flow obligations. The Group considers a financial asset to have low credit risk when it has an internal or external credit rating of 'investment grade' in accordance with globally understood definitions.

The Group considers that default has occurred when the instrument is more than 90 days past due unless the Group has reasonable and supportable information to demonstrate that a more lagging default criterion is more appropriate.

(ii) Definition of default

For internal credit risk management, the Group considers an event of default occurs when information developed internally or obtained from external sources indicates that the debtor is unlikely to pay its creditors, including the Group, in full (without taking into account any collaterals held by the Group).

Irrespective of the above assessment, the Group considers that default has occurred when a financial asset is more than 90 days past due unless the Group has reasonable and supportable information to demonstrate that a more lagging default criterion is more appropriate.

3. 重要會計政策(續)

金融工具(續) 金融資產(續) 金融資產減值(按照附註2的過渡條文應 用國際財務報告準則第9號)(續)

(i) 信貸風險顯著增加(續) 無論上述評估結果如何,本集團假 設倘合約付款逾期超過30天,則 信貸風險自初始確認以來已大幅增 加,惟本集團擁有合理可靠資料顯 示情況並非如此,則作別論。

> 儘管存在上述情況,倘金融資產於 報告期末釐定為具有低信貸風險, 本集團假設該金融資產的信貸風險 自初始確認以來並無大幅增加。倘 (i)金融資產的違約風險偏低;(ii) 意入有強大能力於短期內應付其合 約現金流量責任;及(iii)較長期內 經濟及業務狀況存在不利變動,他 未必會削鉛借款人達成其合約現 。當金融 資產的內部或外界信貸評級按照引 」,則 本集團會視該金融資產的信貸風險 偏低。

> 本集團認為,倘該工具逾期超過90 天,則發生違約事件,除非本集團 有能説明較寬鬆的違約標準更為合 適的合理可靠資料,則作別論。

(ii) 違約定義 於內部信貸風險管理方面,本集團 認為當內部生成或自外部來源獲得 的資料顯示債務人不太可能向其債 權人(包括本集團)悉數還款(不計 及本集團持有的任何抵押品)時, 則發生違約事件。

> 無論上述評估結果如何,本集團認為,當金融資產逾期超過90日時 便已發生違約,除非本集團有合理 有據的資料顯示更滯後的違約準則 更為適合則作別論。

For the year ended 31 December 2018 截至二零一八年十二月三十一日止年度

3. SIGNIFICANT ACCOUNTING POLICIES

(Continued)

Financial instruments (Continued) *Financial assets* (Continued) *Impairment of financial assets (upon application of IFRS 9 in accordance with transitions in note 2)* (Continued)

(iii) Credit-impaired financial assets

A financial asset is credit-impaired when one or more events of default that have a detrimental impact on the estimated future cash flows of that financial asset have occurred. Evidence that a financial asset is credit-impaired includes observable data about the following events:

- (a) significant financial difficulty of the issuer or the borrower;
- (b) a breach of contract, such as a default or past due event;
- (c) the lender(s) of the borrower, for economic or contractual reasons relating to the borrower's financial difficulty, having granted to the borrower a concession(s) that the lender(s) would not otherwise consider; or
- (d) it is becoming probable that the borrower will enter bankruptcy or other financial reorganisation.

(iv) Write-off policy

The Group writes off a financial asset when there is information indicating that the counterparty is in severe financial difficulty and there is no realistic prospect of recovery, for example, when the counterparty has been placed in liquidation or has entered into bankruptcy proceedings. Financial assets written off may still be subject to enforcement activities under the Group's recovery procedures, taking into account legal advice where appropriate. A write-off constitutes a derecognition event. Any subsequent recoveries are recognised in profit or loss.

3. 重要會計政策(續)

金融工具(續) 金融資產(續) 金融資產減值(按照附註2的過渡條文應 用國際財務報告準則第9號)(續)

- (iii) 出現信貸減值的金融資產 金融資產在發生一項或以上對該金 融資產的估計未來現金流量構成不 利影響的違約事件時出現信貸減 值。金融資產出現信貸減值的證據 包括有關下列事件的可觀察數據:
 - (a) 發行人或借款人遭遇重大財困;
 - (b) 違反合約(如違約或逾期事件);
 - (c) 借款人的貸款人因涉及借款 人財困的經濟或合約理由而 向借款人批出貸款人不會另 行考慮的優惠;或
 - (d) 借款人將可能陷入破產或其 他財務重組。
- (iv) 撤銷政策 當有資料顯示對手方處於嚴重財困 及並無實際復原跡象(如對手方已 被清盤或已陷入破產程序)時,本 集團會撤銷金融資產。經考慮法律 意見後(如合適),已撤銷的金融資 產可能仍須按本集團收回程序強制 處理。撤銷構成終止確認事項。任 何其後收回在損益中確認。

For the year ended 31 December 2018 截至二零一八年十二月三十一日止年度

3. SIGNIFICANT ACCOUNTING POLICIES

(Continued)

Financial instruments (Continued) Financial assets (Continued) *Impairment of financial assets (upon application of IFRS 9 in accordance with transitions in note 2)* (Continued)

(v) Measurement and recognition of ECL

The measurement of ECL is a function of the probability of default, loss given default (i.e. the magnitude of the loss if there is a default) and the exposure at default. The assessment of the probability of default and loss given default is based on historical data adjusted by forward-looking information. Estimation of ECL reflects an unbiased and probability-weighted amount that is determined with the respective risks of default occurring as the weights.

Generally, the ECL is estimated as the difference between all contractual cash flows that are due to the Group in accordance with the contract and the cash flows that the Group expects to receive, discounted at the effective interest rate determined at initial recognition.

Interest income is calculated based on the gross carrying amount of the financial asset unless the financial asset is credit impaired, in which case interest income is calculated based on the amortised cost of the financial asset.

Except for trade receivables at FVTOCI, the Group recognises an impairment gain or loss in profit or loss for all financial instruments by adjusting their carrying amounts, with the exception of trade receivables where the corresponding adjustment is recognised through a loss allowance account. For trade receivables at FVTOCI, the loss allowance is recognised in OCI and accumulated in the financial instruments revaluation reserve without reducing the carrying amount of these receivables.

Classification and subsequent measurement of financial assets (before application of IFRS 9 on 1 January 2018)

Financial assets are classified into loans and receivables. The classification depends on the nature and purpose of the financial assets and is determined at the time of initial recognition. All regular way purchases or sales of financial assets are recognised and derecognised on a trade date basis. Regular way purchases or sales are purchases or sales of financial assets that require delivery of assets within the time frame established by regulation or convention in the marketplace.

3. 重要會計政策(續)

金融工具(續) 金融資產(續) 金融資產減值(按照附註2的過渡條文應 用國際財務報告準則第9號)(續)

(v) 預期信貸虧損的計量及確認 預期信貸虧損的計量依據為違約概 率、違約損失率(即違約時的損失 程度)及違約風險的函數。評估違 約概率及違約損失率的依據為過往 數據,並按前瞻性資料調整。預期 信貸虧損的估計反映以發生相關違 約風險的金額作為加權數值而確定 的公允概率加權金額。

> 一般而言,預期信貸虧損按根據合約應付本集團的所有合約現金流量 與本集團預計收取的所有現金流量 (按於初始確認時釐定的實際利率 折現)之間的差額作出估計。

> 利息收入根據金融資產的賬面總值 計算,惟金融資產為信貸減值的情 況除外,於該情況下,利息收入根 據金融資產的攤銷成本計算。

> 除按公平值計入其他全面收入的貿 易應收款項外,本集團藉由調整所 有金融工具的賬面值於損益中確認 其減值收益或虧損,惟相應調整於 虧損撥備賬中確認的貿易應收款項 除外。就按公平值計入其他全面收 入的貿易應收款項而言,虧損撥備 於其他全面收入確認,並於金融工 具的重估儲備中累計而毋須扣減該 等應收款項的賬面值。

金融資產的分類及後續計量(於二零一八年 一月一日應用國際財務報告準則第**9**號前)

金融資產分類為貸款及應收款項。有關 分類視乎金融資產的性質及目的而定並 於初步確認時予以釐定。所有以常規方 式購入或出售的金融資產均按買賣日期 基準確認及終止確認。以常規方式購入 或出售指須於市場規定或慣例所訂時限 內交付資產的金融資產購入或出售。

3. SIGNIFICANT ACCOUNTING POLICIES

(Continued)

Financial instruments (Continued) Financial assets (Continued)

Loans and receivables

Loans and receivables are non-derivative financial assets with fixed or determinable payments that are not quoted in an active market. Loans and receivables (including trade, bills and other receivables, amounts due from an associate/related companies, loan receivables, and bank balances and cash) are recorded at amortised cost using the effective interest method, less any impairment.

Interest income is recognised by applying the effective interest rate, except for short-term receivables where the recognition of interest would be immaterial.

Impairment of financial assets (before application of IFRS 9 on 1 January 2018)

Financial assets are assessed for indicators of impairment at the end of the reporting period. Financial assets are considered to be impaired when there is objective evidence that, as a result of one or more events that occurred after the initial recognition of the financial asset, the estimated future cash flows of the financial assets have been affected.

For loans and receivables, objective evidence of impairment could include:

- significant financial difficulty of the issuer or counterparty;
- breach of contract, such as default or delinquency in interest or principal payments; or
- it becoming probable that the borrower will enter bankruptcy or financial reorganisation.

Objective evidence of impairment for a portfolio of receivables could include the Group's past experience of collecting payments, an increase in the number of delayed payments in the portfolio past the average credit period, as well as observable changes in national or local economic conditions that correlate with default on receivables.

3. 重要會計政策(續)

金融工具(續) 金融資產(續) 貸款及應收款項

貸款及應收款項為並無活躍市場報價而 附帶固定或可議定付款的非衍生金融資 產。貸款及應收款項(包括貿易應收款 項、應收票據及其他應收款項、應收一 間聯營公司/關聯公司款項、應收貸款 以及銀行結餘及現金)乃使用實際利率 法,按攤銷成本減任何減值計量。

利息收入採用實際利率確認,惟倘確認的利息微乎其微,則短期應收款項除外。

金融資產減值(於二零一八年一月一日應 用國際財務報告準則第**9**號前)

金融資產於報告期末進行評估,以確認 有否出現減值跡象。倘有客觀證據顯 示,於金融資產初步確認後發生一件或 多件事件,令金融資產估計的未來現金 流量受到影響,則確認金融資產出現減 值。

就貸款及應收款項而言,客觀減值證據 包括:

- 發行人或對手方遇到重大財務困 難;
- 違反合約,例如逾期或拖欠利息或 本金還款;或
- 借貸方很可能破產或進行財務重 組。

應收款項組合出現減值的客觀證據可能 包括本集團過往收款經驗、組合內逾期 超過平均信貸期間的還款數目上升、與 應收款項逾期償還有關的國家或地區經 濟狀況出現明顯變動。

For the year ended 31 December 2018 截至二零一八年十二月三十一日止年度

3. SIGNIFICANT ACCOUNTING POLICIES

(Continued)

Financial instruments (Continued) *Financial assets* (Continued) *Impairment of financial assets (before application of IFRS 9 on 1 January 2018)* (Continued)

For financial assets carried at amortised cost, the amount of the impairment loss recognised is the difference between the asset's carrying amount and the present value of the estimated future cash flows discounted at the financial asset's original effective interest rate.

The carrying amount of the financial asset is reduced by the impairment loss directly for all financial assets with the exception of trade receivables, where the carrying amount is reduced through the use of an allowance account. Changes in the carrying amount of the allowance account are recognised in profit or loss. When a trade receivable is considered uncollectible, it is written off against the allowance account. Subsequent recoveries of amounts previously written off are credited to profit or loss.

For financial assets measured at amortised cost, if, in a subsequent period, the amount of impairment loss decreases and the decrease can be related objectively to an event occurring after the impairment was recognised, the previously recognised impairment loss is reversed through profit or loss to the extent that the carrying amount of the investment at the date the impairment is reversed does not exceed what the amortised cost would have been had the impairment not been recognised.

Derecognition of financial assets

The Group derecognises a financial asset only when the contractual rights to the cash flows from the asset expire, or when it transfers the financial asset and substantially all the risks and rewards of ownership of the asset to another entity. If the Group neither transfers nor retains substantially all the risks and rewards of ownership and continues to control the transferred asset, the Group recognises its retained interest in the asset and an associated liability for amounts it may have to pay. If the Group retains substantially all the risks and rewards of ownership and continues to recognise the financial asset, the Group continues to recognise the financial asset and also recognises a collateralised borrowing for the proceeds received.

On derecognition of a financial asset measured at amortised cost, the difference between the asset's carrying amount and the sum of the consideration received and receivable is recognised in profit or loss.

3. 重要會計政策(續)

金融工具(續)
 金融資產(續)
 金融資產減值(於二零一八年一月一日應
 用國際財務報告準則第9號前)(續)

就按攤銷成本計值的金融資產而言,確 認的減值虧損的數額以資產的賬面值與 估計未來現金流量的現值(以該金融資產 的原始實際利率折現)間的差額計量。

所有金融資產的賬面值直接扣除減值虧 損,惟使用撥備賬扣減賬面值的貿易應 收賬款除外。撥備賬賬面值的變動於損 益確認。當貿易應收賬款被認為屬不可 收回,則自撥備賬撇減。此後收回之先 前撇減的數額則計入損益。

就按攤銷成本計值的金融資產而言,倘 於隨後期間減值虧損數額減少,且與減 值虧損確認後發生的某一事件客觀相 關,則此前確認的減值虧損將於損益撥 回,惟資產於減值撥回當日之賬面值不 得超過並未確認減值時的攤銷成本。

終止確認金融資產

倘從資產收取現金流量的合約權利已到 期,或金融資產已轉讓且本集團已將其 於金融資產擁有權的絕大部分風險及回 報轉移至另一實體,則金融資產將破 調。倘若本集團並無轉讓或保留 續。倘若本集團並無轉讓或保留 續。倘若本集團會確認 制已較保留權益及可能需要支付的 續 資債 辦有權的絕大部分風險及回報, 算 債 辦有權的絕大部分風險及回報 則 之集團繼續確認金融資產並同時就所得 收益確認抵押借款。

於終止確認按攤銷成本計量的金融資產 時,資產賬面值與已收及應收代價的總 和的差額,將於損益中確認。

3. SIGNIFICANT ACCOUNTING POLICIES

(Continued)

Financial instruments (Continued) **Financial liabilities and equity Classification as debt or equity**

Debt and equity instruments are classified as either financial liabilities or as equity in accordance with the substance of the contractual arrangements and the definitions of a financial liability and an equity instrument.

Equity instruments

An equity instrument is any contract that evidences a residential interest in the assets of an entity after deducting all of its liabilities. Equity instruments issued by the Company are recognised as the proceeds received, net of direct issue costs.

Financial liabilities at amortised cost

Financial liabilities other than derivatives (including trade, bills and other payables, amount due to an associate and bank borrowings) are subsequently measured at amortised cost using the effective interest method.

Derivative financial instruments

Derivatives are initially recognised at fair value at the date when derivative contracts are entered into and are subsequently remeasured to their fair value at the end of the reporting period. The resulting gain or loss is credited or charged to profit or loss.

Derecognition of financial liabilities

The Group derecognises financial liabilities when, and only when, the Group's obligations are discharged, cancelled or have expired. The difference between the carrying amount of the financial liability derecognised and the consideration paid and payable is recognised in profit or loss.

Provisions

Provisions are recognised when the Group has a present obligation (legal or constructive) as a result of a past event, it is probable that the Group will be required to settle that obligation, and a reliable estimate can be made of the amount of the obligation.

The amount recognised as a provision is the best estimate of the consideration required to settle the present obligation at the end of the reporting period, taking into account the risks and uncertainties surrounding the obligation. When a provision is measured using the cash flows estimated to settle the present obligation, its carrying amount is the present value of those cash flows (where the effect of the time value of money is material).

3. 重要會計政策(續)

金融工具(續) 金融負債及權益 *分類為債務或權益*

債務及股本工具根據合約安排內容及金 融負債及股本工具的定義分類為金融負 債或權益。

股本工具

股本工具指任何經扣除實體所有負債後 其資產仍有剩餘權益的合約。本公司已 發行的股本工具按已收所得項款扣除直 接發行成本後確認。

按攤銷成本列賬的金融負債

衍生工具以外的金融負債(包括貿易應付 款項、應付票據及其他應付款項、應付 一間聯營公司款項及銀行借款)隨後使用 實際利率法按攤銷成本計量。

衍生金融工具

衍生工具初步按衍生工具合約簽訂日期 的公平值確認,隨後於報告期末按其公 平值重新計量。所產生的收益或虧損計 入損益或自損益扣除。

終止確認金融負債

當及僅當本集團責任已被解除、註銷或 屆滿時,本集團方會終止確認金融負 債。終止確認金融負債賬面值與已付或 應付代價差額於損益確認。

撥備

倘本集團因過往事件承擔現有法律或推 定責任,而本集團可能須履行該責任, 並能可靠估計該責任的金額,則確認撥 備。

確認為撥備的金額乃按各報告期末履行 現時責任所需代價的最佳估計計量,並 經考慮圍繞責任的風險及不明朗因素。 當撥備按履行現時責任估計所需現金流 量計量時,其賬面值為該等現金流量的 現值(倘貨幣時間價值影響重大)。

4

For the year ended 31 December 2018 截至二零一八年十二月三十一日止年度

4. KEY SOURCES OF ESTIMATION UNCERTAINTY

In the application of the Group's accounting policies, which are described in note 3, the directors of the Company are required to make judgments, estimates and assumptions about the carrying amounts of assets and liabilities that are not readily apparent from other sources. The estimates and associated assumptions are based on historical experience and other factors that are considered to be relevant. Actual results may differ from these estimates.

The estimates and underlying assumptions are reviewed on an on-going basis. Revisions to accounting estimates are recognised in the period in which the estimate is revised if the revision affects only that period, or in the period of the revision and future periods if the revision affects both current and future periods.

The following are the key assumptions concerning the future, and other key sources of estimation uncertainty at the end of the reporting period, that have a significant risk of causing a material adjustment to the carrying amounts of assets and liabilities within the next financial year.

Impairment assessment of goodwill and intangible assets

Customer relationships with finite useful lives are reviewed for impairment when events or circumstances indicate the carrying value may not be recoverable at the end of the reporting period. In the opinion of the directors of the Company, there are no indicators of impairment (including adverse changes to financial performance such as profit margin, adverse changes to continuing customer portfolios etc.) identified for customer relationships at 31 December 2018.

Goodwill and brand name with an indefinite useful life are reviewed for impairment annually, irrespective of whether there is any indication that they may be impaired. Determining whether goodwill and intangible assets are impaired requires an estimation of the recoverable amount of the CGU to which goodwill and intangible assets have been allocated. The recoverable amount of the CGU at the end of the reporting period is based on the higher of the fair value less costs of disposal and value in use. The value in use calculation requires the management of the Group to estimate the future cash flows expected to arise from the CGU which includes key assumptions for cash flow projections including yearly growth rates of revenue, gross margin, discount rate and management's expectation of market conditions. Where the actual future cash flows are less than expected, a material impairment loss may arise.

估計不明朗因素的主要來 源

在應用附註3所述的本集團會計政策時, 本公司董事須對未能從其他資料來源輕 易獲得的資產及負債賬面值作出判斷、 估計及假設。估計及相關假設乃根據過 往經驗及被視為相關的其他因素作出。 實際結果可能會有別於該等估計。

估計及相關假設按持續基準進行檢討。 倘會計估計的修訂僅影響估計作出修訂 的期間,則在該期間確認,倘修訂同時 影響修訂的當前期間及未來期間,則在 作出修訂期間及未來期間確認。

以下為於報告期末有關未來的主要假設 及估計不確定因素的其他主要來源。此 等假設及來源存在須對下一財政年度資 產及負債的賬面值作出大幅調整的重大 風險。

商譽及無形資產的估計減值

具有確定可使用年期的客戶關係於事件 或狀況顯示於報告期末賬面值可能無法 收回時檢討減值。本公司董事認為,於 二零一八年十二月三十一日,客戶關係 概無確認的減值跡象(包括財務表現(如 利潤率)的不利變動、持續客戶投資組合 的不利變動等)。

具有不確定可使用年期的商譽及品牌無 論是否存在任何減值跡象,每年檢討減 值。確定商譽及無形資產是否減值需要 估計商譽及無形資產獲分配至的現金產 生單位的可收回金額。現金產生單位於 報告期末的可收回金額按公平值減出 使用價值之較高者計算。計算自 現金產生單位產生的未來現金流量,其 包括現金流量預測的主要假設(包括年度 收益市況的預期)。倘實際未來現金流量低 於預期,則可能出現重大減值。

4. KEY SOURCES OF ESTIMATION UNCERTAINTY 4.

(Continued)

Impairment assessment of goodwill and intangible assets (Continued)

The Group has not recognised an impairment loss during the year since the recoverable amount of the CGU of Vista Corp Holdings Limited ("**Vista**"), which includes goodwill and brand name, exceeds its carrying amount.

The carrying amounts of goodwill and intangible assets are US\$74,941,000 and US\$95,693,000 (2017: US\$74,941,000 and US\$100,610,000), respectively, at 31 December 2018 (see notes 14 and 15).

Assessment of the net realisable value of inventories

Inventories are stated at the lower of cost and net realisable values. The management of the Group is required to exercise judgment in identifying slow-moving and obsolete inventories and determine the write-down of inventories based on the latest selling price and market conditions at the end of the year. The identification of slow-moving and obsolete inventories is based on the aged analysis of inventory and recent or subsequent usage/sales. When the actual net realisable values are lower than expectation, such difference will impact the carrying amounts of inventories.

At 31 December 2018, the carrying amount of inventories is US\$277,807,000 (2017: US\$249,372,000) (see note 18). During the year ended 31 December 2018, an expense of US\$9,293,000 (2017: US\$9,340,000) was recognised in profit or loss to write down the cost of inventories to their net realisable values.

Depreciation

The Group depreciates property, plant and equipment over their estimated useful lives and after taking into account their estimated residual values, using the straight line method. The estimated useful lives reflect the estimates of the directors of the Company of the periods based on the Group's historical experience with similar assets. The residual value reflects their estimated amount that the Group would currently obtain from disposal of the asset, after deducting the estimated costs of disposal.

Details of depreciation policies are set out in note 11.

估計不明朗因素的主要來 源_(續)

商譽及無形資產的估計減值(續)

本集團於本年度尚未確認減值虧損,原 因為Vista Corp Holdings Limited(「Vista」) 的現金產生單位(包括商譽和品牌)的可 收回金額超過其賬面值。

於二零一八年十二月三十一日,商譽及 無形資產的賬面值分別為74,941,000美 元及95,693,000美元(二零一七年: 74,941,000美元及100,610,000美元)(見 附註14及15)。

存貨可變現淨值的估計

存貨以成本及可變現淨值的較低者列 賬。本集團管理層於識別滯銷及陳舊存 貨時進行判斷並根據年末的最新售價及 市況撇銷存貨。滯銷及陳舊存貨乃根據 存貨的賬齡分析及近期或隨後使用/銷 售進行識別。於實際可變現淨值低於預 期時,有關差額將影響存貨的賬面值。

於二零一八年十二月三十一日,存貨的 賬面值為277,807,000美元(二零一七年: 249,372,000美元)(見附註18)。截至二 零一八年十二月三十一日止年度,開支 9,293,000美元(二零一七年:9,340,000 美元)於損益中確認,以將存貨成本撇銷 至彼等的可變現淨值。

折舊

本集團經計及物業、廠房及設備的估計 剩餘價值後,於其估計可使用年期內以 直線法對物業、廠房及設備計算折舊。 估計可使用年期反映本公司董事基於本 集團類似資產的歷史經驗對期間的估 計。剩餘價值反映彼等估計本集團目前 出售該資產(扣除估計出售成本後)可取 得的金額。

折舊政策的詳情載於附註11。

4

For the year ended 31 December 2018 截至二零一八年十二月三十一日止年度

4. KEY SOURCES OF ESTIMATION UNCERTAINTY (Continued)

Fair value measurement of land and buildings

Certain of the Group's land and buildings are measured at fair value for financial reporting purposes. The directors of the Company are responsible for determining the appropriate valuation techniques and inputs for fair value measurement.

In estimating the fair value of an asset, the Group uses marketobservable data to the extent it is available. Where Level 1 inputs are not available, the Group engages third party qualified valuers to perform the valuation. The directors of the Company work closely with the qualified external valuers to establish the appropriate valuation techniques and inputs to the model.

The Group uses valuation techniques that include inputs that are not based on observable market data to estimate the fair value of properties. Note 11 provides detailed information about the valuation techniques, inputs and key assumptions used in the determination of fair value of the properties.

At 31 December 2018, the carrying amounts of the land and buildings at valuation are approximately US\$270,359,000 (2017: US\$257,773,000) (see note 11).

Estimated impairment of property, plant and equipment

Property, plant and equipment are stated at cost less accumulated depreciation and impairment, if any. The directors of the Company review their carrying amounts whenever events or changes in circumstances indicate that their carrying amounts may not be recoverable at the end of the reporting period. An impairment loss is recognised for the amount by which an asset's carrying amount exceeds its recoverable amount. The recoverable amount is the higher of an asset's fair value less costs of disposal and value in use.

In determining whether an asset is impaired, the Group has to exercise judgment and make estimation, particularly in assessing: (1) whether an event has occurred or there are any indicators that may affect the asset value; (2) whether, in case there is an impairment indicator, the carrying value of an asset can be supported by the recoverable amount, in the case of value in use, the net present value of future cash flows which are estimated based upon the continued use of the asset; and (3) the appropriate key assumptions to be applied in estimating the recoverable amounts including cash flow projections and an appropriate discount rate.

估計不明朗因素的主要來 源(續)

土地及樓宇的公平值計量 就財務申報而言,本集團部分土地及樓 宇按公平值計量。本公司董事負責確定 適當的估值技術及輸入數據以計量公平 值。

本集團使用可獲得的可觀察市場數據估 計資產的公平值。倘並無第一級輸入數 據,本集團會委聘第三方合資格估值師 進行估值。本公司董事與合資格外部估 值師緊密合作,以建立模型適用的估值 技術及輸入數據。

本集團採用包括並非以可觀察市場數據 為依據的輸入數據在內的估值技術估計 物業的公平值。附註11載有有關釐定物 業公平值所用的估值技術、輸入數據及 主要假設的詳細資料。

於二零一八年十二月三十一日,土地及 樓宇的賬面值被評值為約270,359,000 美元(二零一七年:257,773,000美元) (見附註11)。

物業、廠房及設備的估計減值

物業、廠房及設備按成本減累計折舊及 減值(如有)列賬。倘出現事件或情況變 動顯示物業、廠房及設備的賬面值於報 告期末可能無法收回,本公司董事須進 行賬面值檢討。減值虧損按資產賬面值 超出其可收回金額的金額予以確認。可 收回金額為資產公平值減出售成本及使 用價值的較高者。

於釐定資產是否減值時,本集團須作出 判斷及估計,尤其需要評估:(1)是否發 生可能影響資產價值的事件或任何跡象; (2)倘存在減值跡象,資產的賬面值能否 以使用價值(即根據持續使用資產估計的 未來現金流量之現值淨額)的可收回金額 支持;及(3)估計可收回金額時所採用的 適當主要假設,包括現金流量預測及適 當貼現率。

4. KEY SOURCES OF ESTIMATION UNCERTAINTY

Estimated impairment of property, plant and equipment (Continued)

In the opinion of the directors of the Company, there was no indicator of impairment (including obsolescence or physical damage, low utilisation rate of property, plant and equipment etc.) identified for the property, plant and equipment at the end of the reporting period.

At 31 December 2018, the carrying amounts of property, plant and equipment are approximately US\$670,731,000 (2017: US\$574,438,000) (see note 11).

Assessment of the useful lives of intangible assets

Intangible asset with a finite useful life

The intangible asset with a finite useful life of the Group represents the customer relationship arising from the acquisition of Vista which is amortised on a straight line basis over the estimated useful life of the asset. The Group determines the estimated useful life of the customer relationship on initial recognition in order to determine the amount of amortisation expense to be recorded during any reporting period. The useful life of the customer relationship was determined with reference to a number of factors, including the useful lives of similar intangible assets in certain comparable transactions, historical customer data, and management's experience and industry knowledge. The amortisation expense for future periods is adjusted if there are significant changes from previous estimates. The carrying amount of the customer relationship is US\$63,916,000 at 31 December 2018 (2017: US\$68,833,000) (see note 15).

4. 估計不明朗因素的主要來 源(續)

物業、廠房及設備的估計減值(續)

本公司董事認為,於報告期末物業、廠 房及設備概無確認的其他減值虧損跡象 (包括物業、廠房及設備陳舊或物理損 失、使用率低等)。

於二零一八年十二月三十一日,物業、 廠房及設備的賬面值約為670,731,000 美元(二零一七年:574,438,000美元) (見附註11)。

評估無形資產的可使用年期

具有限可使用年期的無形資產

本集團具有限可使用年期的無形資產指 收購Vista產生的客戶關係,於估計可使 用年期內按直線基準攤銷。本集團於初 始確認時釐定客戶關係的估計可使用年 期,以釐定將於任何報告期內列賬的 銷開支金額。客戶關係的可使用年期乃 參照多項因素釐定,包括若干可比較交 易中類似無形資產的可使用年期、歷史 客戶數據以及管理層的經驗和行業知 識。於二零一八年十二月三十一日,客 戶關係的賬面值為63,916,000美元(二 零一七年:68,833,000美元)(見附註 15)。

4

For the year ended 31 December 2018 截至二零一八年十二月三十一日止年度

4. KEY SOURCES OF ESTIMATION UNCERTAINTY

(Continued)

Assessment of the useful lives of intangible assets (Continued)

Intangible asset with an indefinite useful life

The intangible asset with an indefinite useful life of the Group represents the brand name arising from the acquisition of Vista. Management estimates the useful life of the brand name based on the expected lifespan of the brand name. The brand name is considered by the management of the Group as having an indefinite useful life because it is expected to contribute to net cash inflows to the Group indefinitely taking into account the long history of Vista's operation.

The useful life of the brand name could change significantly as a result of the regulatory and commercial environment. When the actual useful life of the brand name due to the change of the regulatory and commercial environment is different from its estimated useful life, such difference will impact the amortisation charges and the amounts of asset written down for future periods. The carrying amount of the brand name is US\$31,777,000 (2017: US\$31,777,000) at 31 December 2018 (see note 15).

估計不明朗因素的主要來 源(續)

評估無形資產的可使用年期(續)

具無限可使用年期的無形資產

本集團具無限可使用年期的無形資產指 收購Vista產生的品牌名稱。管理層根據 品牌名稱的預期壽命估計其可使用年 期。品牌名稱被本集團管理層視為具有 無限可使用年期,原因是經計及Vista的 悠久經營歷史,預期品牌名稱將為本集 團無限貢獻淨現金流入。

品牌名稱的可使用年期可能因監管及商 業環境發生重大變化。當品牌名稱的實 際可使用年期因監管及商業環境變化而 與其估計可使用年期有所不同,則該差 異將影響未來期間的攤銷費用及資產撇 減金額。於二零一八年十二月三十一 日,品牌名稱的賬面值為31,777,000美 元(二零一七年:31,777,000美元)(見附 註15)。

For the year ended 31 December 2018 截至二零一八年十二月三十一日止年度

REVENUE AND SEGMENT INFORMATION 5.

The Group is principally engaged in the manufacturing and trading of garments. All revenue generated by the Group is recognised at a point in time when control of the goods has transferred to the customers, being when the goods have been shipped to the specific location (delivery).

Information reported to the executive directors of the Company, being the chief operating decision maker (the "CODM"), for the purposes of resource allocation and assessment of segment performance focuses on types of products.

(i)	Lifestyle wear	(i)	休閒
(ii)	Denim	(ii)	牛仔
(iii)	Intimate	(iii)	貼身
(iv)	Sweater	(i∨)	毛衣
(v)	Sportswear and outdoor apparel	(v)	運動
(vi)	Others	(vi)	其他

These operating segments also represent the Group's reportable segments. No operating segments identified by CODM have been aggregated in arriving at the reportable segments of the Group.

收益及分部資料 5.

本集團主要從事成衣製造及貿易。本集 團所產生全部收益均按貨品的控制權移 交予顧客時確認,即當貨品已付運至特 定地點(交付)時。

為進行資源分配及分部表現評估向本公 司執行董事(即「主要經營決策者」)呈報 的資料集中於以下產品類別。

- 閒服
- 子服
- 身內衣
- 衣
- 動服及戶外服
- 怡,

該等經營分部亦為本集團的可呈報分 部。於達致本集團可呈報分部時,並無 彙集主要經營決策者識別的經營分部。

综合財務報表附註

123

For the year ended 31 December 2018 截至二零一八年十二月三十一日止年度

5. REVENUE AND SEGMENT INFORMATION

(Continued)

Segment revenue and results

The following is an analysis of the Group's revenue and results by operating segments:

Year ended 31 December 2018

5. 收益及分部資料(續)

分部收益及業績 以下為本集團按經營分部劃分的收益及 業績分析:

截至二零一八年十二月三十一日止年度

		Lifestyle wear	Denim	Intimate	Sweater	Sportswear and outdoor apparel	Others	Total
		休閒服 US\$′000	牛仔服 US\$′000	貼身內衣 US\$′000	毛衣 US\$′000	運動服 及戶外服 US\$′000	其他 US\$′000	總計 US\$′000
		103,000 千美元	1033 000 千美元	千美元	033 000 千美元	103,000 千美元	1033 000 千美元	033 000 千美元
SEGMENT REVENUE External sales	分部收益 外部銷售	953,419	630,349	410,896	251,677	239,359	10,266	2,495,966
Segment profit	分部溢利	180,232	112,420	84,279	42,939	42,263	7,589	469,722
Other income, gains or losses Selling and distribution	其他收入、收益 或虧損 銷售及分銷開支							15,164
expenses Administrative and	<u>明白及万</u> 朝州文 行政及其他開支							(42,836)
other expenses Finance costs Share of results of	融資成本 分佔一間聯營							(255,814) (17,859)
an associate	公司業績							1,623
Profit before tax	除税前溢利							170,000

- ANNUAL REPORT 年度報告 2018 -

5. REVENUE AND SEGMENT INFORMATION

(Continued)

Segment revenue and results (Continued) Year ended 31 December 2017 5. 收益及分部資料(續)

分部收益及業績(續) 截至二零一七年十二月三十一日止年度

						Sportswear		
						and		
		Lifestyle				outdoor		
		wear	Denim	Intimate	Sweater	apparel 運動服	Others	Total
		休閒服	牛仔服	貼身內衣	毛衣	及戶外服	其他	總計
		US\$'000	US\$'000	US\$'000	US\$'000	US\$'000	US\$'000	US\$'000
		千美元	千美元	千美元	千美元	千美元	千美元	千美元
SEGMENT REVENUE	分部收益							
External sales	外部銷售	799,835	560,230	378,263	209,565	216,497	13,604	2,177,994
Segment profit	分部溢利	153,154	110,350	84,026	42,967	41,404	10,510	442,411
Other income, gains or losses	其他收入、收益或 虧損							9,297
Selling and distribution expenses	銷售及分銷開支							(39,710)
Administrative and other expenses	行政及其他開支							(218,393)
Finance costs	融資成本							(16,565)
Share of results of	分佔一間聯營							
an associate	公司業績							(2,669)
Profit before tax	除税前溢利							174,371

For the year ended 31 December 2018 截至二零一八年十二月三十一日止年度

5. REVENUE AND SEGMENT INFORMATION

(Continued)

Segment revenue and results (Continued)

The accounting policies of the operating segments are the same as the Group's accounting policies described in note 3. Segment profit represents the profit earned by each segment without allocation of other income, gains or losses, selling and distribution expenses, administrative and other expenses, finance costs, and share of results of an associate. This is the measure reported to the CODM of the Group for the purposes of resource allocation and performance assessment.

No further analysis is presented for certain items included or excluded in the measure of segment result as such information is not regularly provided to the CODM.

Segment assets and liabilities

No analysis of segment assets or segment liabilities is presented as such information is not regularly provided to the CODM.

Revenue from major customers

Revenue from customers individually contributing over 10% of the Group's revenue is as follows:

5. 收益及分部資料(續)

分部收益及業績(續)

經營分部的會計政策與附註3所述的本 集團會計政策相同。分部溢利指各分部 在未分配其他收入、收益或虧損、銷售 及分銷開支、行政及其他開支、融資成 本及分佔一間聯營公司業績時賺取的溢 利。此乃為進行資源分配及表現評估而 向本集團主要經營決策者呈報的計量。

由於就分部業績計量中所包括或排除的 若干項目並未定期提供予主要經營決策 者,故並無呈列該等資料的進一步分析。

分部資產及負債

由於分部資產或分部負債並未定期提供 予主要經營決策者,故並無呈列該等資 料的分析。

來自主要客戶的收益

來自個別為本集團收益貢獻超過10%的 客戶的收益如下:

	Segment 分部	2018 二零一八年 US\$′000 千美元	2017 二零一七年 US\$'000 千美元
Customer A 客戶A	Lifestyle wear, Denim, Intimate, Sweater and Sportswear and outdoor apparel (2017: Lifestyle wear, Intimate, Sweater and Sportswear and outdoor apparel) 休閒服、牛仔服、貼身內衣、毛衣及 運動服及戶外服(二零一七年:休閒服、 貼身內衣、毛衣及運動服及戶外服)	920,579	717,182
Customer B 客戶 B	Lifestyle wear, Denim, Sweater and Sportswear and outdoor apparel 休閒服、牛仔服、毛衣及運動服及戶外服	N/A* 不適用*	219,967

* The corresponding revenue from the customer did not contribute over 10% of the total revenue of the Group for the year ended 31 December 2018.

截至二零一八年十二月三十一日止年度,來 自該客戶的相應收益並無為本集團總收益貢 獻超過10%。

For the year ended 31 December 2018 截至二零一八年十二月三十一日止年度

5. REVENUE AND SEGMENT INFORMATION

(Continued)

Geographical information

Information about the Group's revenue is presented below by geographical location based on port of discharge:

5. 收益及分部資料(續)

地理資料 本集團按卸貨港的地理位置呈報的收益 資料如下:

		2018 二零一八年 US\$′000 千美元	2017 二零一七年 US\$'000 千美元
Asia Pacific (note i) United States Europe (note ii) Other countries/regions	亞太地區(附註i) 美國 歐洲(附註ii) 其他國家/地區	986,382 942,360 458,920 108,304	844,402 803,089 451,302 79,201
Notes:		2,495,966 附註:	2,177,994

(i) Asia Pacific primarily includes Japan, the People's Republic of China (the "PRC"), Hong Kong and South Korea.
 (ii) Europe primarily includes the United Kingdom (the "U.K."), Belgium and
 (iii) 歐洲主要包括英國、比利時及德國。

Europe primarily includes the United Kingdom (the "U.K."), Belgium and Germany.

Information about the Group's non-current assets other than loan receivables is presented below by geographical location of the assets:

本集團按資產的地理位置呈報的非流動 資產(應收貸款除外)資料如下:

			2018	2017
			二零一八年	二零一七年
			US\$′000	US\$'000
			千美元	千美元
Asia Pacific (note i)	亞太地區(附註i)		894,801	802,940
Europe (note ii)	歐洲(附註ii)		6,919	9,142
			901,720	812,082
			·/	
Notes:		附註	:	
(i) Asia Pacific primarily includes Bang	ladesh, Cambodia, Hong Kong, the PRC,	(i)	亞太地區主要包括孟加	叩拉、柬埔寨、香港、

 Asia Pacific primarily includes Bangladesh, Cambodia, Hong Kong, the PRC, Singapore, Sri Lanka and Vietnam.

中國、新加坡、斯里蘭卡及越南。

(ii) 歐洲主要包括英國。

Europe primarily includes the U.K..

(ii)

綜合財務報表附註

127

For the year ended 31 December 2018 截至二零一八年十二月三十一日止年度

6. PROFIT BEFORE TAX

6. 除税前溢利

		2018 二零一八年 US\$′000 千美元	2017 二零一七年 US\$'000 千美元
Profit before tax has been arrived at after charging (crediting):	除税前溢利乃經扣除(計入) 以下各項後達致:		
Directors' emoluments (note 7) Other staff costs Retirement benefit schemes contributions	董事酬金(附註7) 其他員工成本 其他員工的退休福利計劃供款	5,176 564,867	6,652 480,045
for other staff		49,715	40,626
Total staff costs	員工成本總額	619,758	527,323
Amortisation of prepaid lease payments Auditors' remuneration:	預付租賃款項攤銷 核數師薪酬:	1,004	939
— audit services — non-audit services	一 審核服務	1,077 522	1,299
Cost of inventories recognised as expenses	一 非審核服務 確認為開支的存貨成本	522 2,016,951	1,706 1,726,243
Write-down of inventories	存貨撇減	9,293	9,340
Depreciation of property, plant and	物業、廠房及設備折舊	0,200	0,010
equipment		67,860	55,371
Impairment loss (reversal) recognised in	就物業、廠房及設備(撥回)		
respect of property, plant and equipment	確認的減值虧損	(4,732)	1,641
Amortisation of intangible asset (included	無形資產攤銷(計入銷售及		
in selling and distribution expenses)	分銷開支)	4,917	4,917
Loss on disposals of property, plant and	出售物業、廠房及設備的虧損	104	011
equipment Reversal of impairment of other receivables	其他應收款項減值撥回	164	811 (1,552)
Reversal of allowance for trade receivables,		-	(1,552)
net	具 <i>勿虑</i> 农 <u>旅</u> 須」面面」17 度	_	(842)
Net loss arising from changes in fair value/derecognition of derivative	衍生金融工具公平值 變動/終止確認衍生		(= -= /
financial instruments	金融工具產生的虧損淨額	7,340	1,648
Interest income	利息收入	(4,162)	(644)
Net foreign exchange loss	匯兑虧損淨額	3,172	7,312
Research and development expenses	研發開支	40,639	41,461
Listing expenses	上市開支	-	7,901
Financial costs:	財務成本:		
— imputed interest of consideration	— 收購附屬公司應付代價的		
payable on acquisition of subsidiaries	利息	-	2,013
— interest on bank borrowings	一銀行借款利息	17,859	14,552

_____/

7. DIRECTORS' AND EMPLOYEES' EMOLUMENTS

Directors' emoluments

7. 董事及僱員酬金 ^{董事酬金}

Details of the emoluments paid or payable to the directors of the Company during the current year are as follows:

於本年度付予或應付本公司董事的酬金 詳情如下:

		Fees 袍金 US\$'000 千美元	Salaries and allowances 薪金及津貼 US\$'000 千美元	Performance- based bonuses 績效花紅 US\$'000 千美元 (note iii) (附註iii)	Retirement benefit schemes contributions 退休福利 計劃供款 US\$'000 千美元	Total 總計 US\$'000 千美元
For the year ended	截至二零一八年十二月三十一日					
31 December 2018	止年度					
Executive directors (note i):	執行董事(附註i):					
Mr. LO Lok Fung Kenneth	羅樂風先生	-	1,004	-	-	1,004
Mrs. LO CHOY Yuk Ching Yvonne	羅蔡玉清女士	-	365	-	-	365
Mr. LO Ching Leung Andrew (note iv)	羅正亮先生(附註iv)	-	956	478	23	1,457
Mr. WONG Chi Fai	王志輝先生	-	583	247	32	862
Mr. WONG Sing Wah	黃星華先生	-	791	423	42	1,256
Independent non-executive directors (note ii):	獨立非執行董事(附註ii):					
Mr. GRIFFITHS Anthony Nigel Clifton	GRIFFITHS Anthony					
	Nigel Clifton 先生	74	-	-	-	74
Mr. TSE Man Bun Benny	謝文彬先生	50	-	-	-	50
Mr. CHANG George Ka Ki	張家騏先生	52	-	-	-	52
Mr. MAK Wing Sum Alvin	麥永森先生	56	-	-	-	56
		232	3,699	1,148	97	5,176

For the year ended 31 December 2018 截至二零一八年十二月三十一日止年度

7. DIRECTORS' AND EMPLOYEES' EMOLUMENTS 7. 董事及僱員酬金(續)

(Continued)

Directors' emoluments (Continued)

董事酬金(續)

129

			Fees 袍金 US\$'000 千美元	Salaries and allowances 薪金及津貼 US\$'000 千美元	Performance- based bonuses 績效花紅 US\$'000 千美元 (note iii) (附註 iii)	Retirement benefit schemes contributions 退休福利 計劃供款 US\$'000 千美元	Total 總計 US\$'000 千美元
For th	e year ended 31 December 2017	截至二零一七年十二月三十一日止年	度				
Execut	tive directors (note i):	執行董事(附註i):					
Mr.	LO Lok Fung Kenneth	羅樂風先生	-	919	-	-	919
Mrs	. LO CHOY Yuk Ching Yvonne	羅蔡玉清女士	-	367	-	-	367
Mr.	LO Ching Leung Andrew (note iv)	羅正亮先生(附註iv)	-	962	1,106	23	2,091
Mr.	WONG Chi Fai	王志輝先生	-	598	737	33	1,368
Mr.	WONG Sing Wah	黃星華先生	-	744	965	40	1,749
Indepe	endent non-executive directors (note ii):	獨立非執行董事(附註ii):					
	GRIFFITHS Anthony Nigel Clifton	GRIFFITHS Anthony					
		Nigel Clifton 先生	58	-	-	-	58
Mr.	TSE Man Bun Benny	謝文彬先生	33	-	-	-	33
Mr.	CHANG George Ka Ki	張家騏先生	33	-	-	-	33
Mr.	MAK Wing Sum Alvin	麥永森先生	34	-	-	-	34
			158	3,590	2,808	96	6,652
Notes	5:			附註:			
(i)		ments shown above were for th ment of the affairs of the Comp			上文所示的執行 公司及本集團事	亍董事酬金乃由カ 耳務的服務。	◇彼等管理本
(ii)	The independent non-executive for their services as directors of	directors' emoluments shown the Company.	above were		上文所示的獨立 作為本公司董事	∑非執行董事酬≦ ≌的服務。	金乃由於彼等
(iii)	(iii) The amounts represent performance-based bonuses paid to the directors to reward their contributions to the Group, based on the performance of the Group.					逸勵董事對本集團 責支付予彼等的緯	
(i∨)	Mr. LO Ching Leung Andrew Company during the years ende	is also the Chief Executive Of d 31 December 2018 and 2017.	ficer of the			■及二零一七年 ■亮先生亦為本公	
agre	re was no arrangement u ed to waive any remune ember 2018 and 2017.			三十-		及二零一七 ,概無任何安 E何薪酬。	

For the year ended 31 December 2018 截至二零一八年十二月三十一日止年度

7. DIRECTORS' AND EMPLOYEES' EMOLUMENTS 7. 董事及僱員酬金 (續)

(Continued)

Five highest paid individuals' emoluments

The five individuals with the highest emoluments in the Group include 3 (2017: 4) directors of the Company. The emoluments of the five highest paid individuals are as follows:

五名最高薪酬人士的酬金

本集團五名最高薪酬人士包括本公司3 名(二零一七年:4名)董事。五名最高 薪酬人士的酬金如下:

			、
		2018	2017
		二零一八年	二零一七年
		US\$'000	US\$'000
		千美元	千美元
Salaries and allowances	薪金及津貼	3,531	3,589
Performance-based bonuses (note)	績效花紅(附註)	1,828	3,268
Retirement benefit schemes contributions	退休福利計劃供款	95	111
Share-based payment expense	以股份為基礎的付款開支	194	-
		5,648	6,968
			·

Note: The amounts represent performance-based bonuses paid to the five highest paid individuals to reward their contributions to the Group.

附註: 有關款項指為獎勵五名最高薪酬人士對本集 團的貢獻而支付予彼等的績效花紅。

綜合財務報表附註

For the year ended 31 December 2018 截至二零一八年十二月三十一日止年度

7. DIRECTORS' AND EMPLOYEES' EMOLUMENTS 7. 董事及僱員酬金(續)

(Continued)

Five highest paid individuals' emoluments (Continued)

Their emoluments were within the following bands (presented in Hong Kong dollars ("**HK\$**")):

五名最高薪酬人士的酬金(續)

彼等的酬金介乎以下範圍(以(「**港元**」)呈 列):

		Number o	Number of directors		employees
		董事	人數	僱員	人數
		2018 二零一八年	2017 二零一七年	2018 二零一八年	2017 二零一七年
HK\$6,500,001 to	6,500,001港元至				
HK\$7,000,000	7,000,000港元	-		1	1
HK\$7,000,001 to	7,000,001港元至				
HK\$7,500,000	7,500,000港元	-	1		
HK\$7,500,001 to	7,500,001港元至				
HK\$8,000,000	8,000,000港元	1	-	-	-
HK\$8,000,001 to	8,000,001港元至				
HK\$8,500,000	8,500,000港元	-	-	1	-
HK\$9,500,001 to	9,500,001港元至				
HK\$10,000,000	10,000,000港元	1	-		-
HK\$10,500,001 to	10,500,001港元至				
HK\$11,000,000	11,000,000港元	-	1	-	-
HK\$11,000,001 to	11,000,001港元至				
HK\$11,500,000	11,500,000港元	1	-	-	-
HK\$13,500,001 to	13,500,001港元至				
HK\$14,000,000	14,000,000港元	-	1		
HK\$16,000,001 to	16,000,001港元至				
HK\$16,500,000	16,500,000港元	-	1	-	-
		3	4	2	1

During the years ended 31 December 2018 and 2017, no emoluments were paid by the Group to any of the directors of the Company or the five highest paid individuals as an inducement to join or upon joining the Group or as compensation for loss of office. None of the directors of the Company has waived any emoluments during the years ended 31 December 2018 and 2017. 截至二零一八年及二零一七年十二月 三十一日止年度,本集團概無向本公司 任何董事或五名最高薪酬人士支付任何 酬金,作為吸引彼等加入本集團或作為 加入本集團時的獎勵或離職補償。截至 二零一八年及二零一七年十二月三十一 日止年度,概無本公司董事放棄任何酬 金。

For the year ended 31 December 2018 截至二零一八年十二月三十一日止年度

8. INCOME TAX EXPENSE

The income tax expense comprises:

所得税開支包括:

		2018 二零一八年 US\$′000 千美元	2017 二零一七年 US\$'000 千美元
Hong Kong Profits Tax	香港利得税		
— current year	一本年度	8,977	16,136
 overprovision in prior years 	一 過往年度超額撥備	(59)	(5)
Overseas taxation	海外税項		
— current year	一本年度	12,129	10,795
— (over)underprovision in prior years	— 過往年度(超額撥備)		
	撥備不足	(822)	38
		20,225	26,964
Deferred taxation (note 24)	遞延税項(附註24)	583	(1,110)
		20,808	25,854

On 21 March 2018, the Hong Kong Legislative Council passed The Inland Revenue (Amendment) (No. 7) Bill 2017 (the "**Bill**") which introduces the two-tiered profits tax rates regime. The Bill was signed into law on 28 March 2018 and was gazetted on the following day. Under the two-tiered profits tax rates regime, the first Hong Kong Dollars ("**HK\$**") 2 million of profits of the qualifying group entity will be taxed at 8.25%, and profits above HK\$2 million will be taxed at 16.5%. The profits of group entities not qualifying for the two-tiered profits tax rates regime will continue to be taxed at a flat rate of 16.5%.

The directors of the Company considered the amount involved upon implementation of the two-tiered profits tax rates regime as insignificant to the consolidated financial statements. Hong Kong Profits Tax is calculated at 16.5% of the estimated assessable profit for both years. 於二零一八年三月二十一日,香港立法 會通過二零一七年税務(修訂)(第7號) 條例草案(「條例草案」),引入兩級制利 得税率制度。條例草案於二零一八年三 月二十八日簽署成為法律,並於翌日刊 登憲報。根據兩級制利得税率制度,合 資格集團實體首2,000,000港元的溢利將 按8.25%的税率徵税,而超過2,000,000 港元的溢利則按16.5%的税率徵税。不 符合兩級制利得税率制度的集團實體溢 利將繼續按16.5%的統一税率徵税。

本公司董事認為,兩級制利得税率制度 實施後所涉及金額對綜合財務報表而言 並不重大。於該兩個年度,香港利得税 均按估計應課税溢利的16.5%計算。

^{8.} 所得税開支

For the year ended 31 December 2018 截至二零一八年十二月三十一日止年度

8. INCOME TAX EXPENSE (Continued)

Taxation arising in other jurisdictions is calculated at the rates prevailing in the relevant jurisdictions.

All of the Group's subsidiaries incorporated in Macau are registered and regulated by the Decree Law No. 58/99/M applicable to Macao offshore commercial activities and are exempted from Macao Complementary Tax.

Certain subsidiaries incorporated in Cambodia are exempted from tax on profit when they fulfilled certain requirements pursuant to the relevant laws and regulations in Cambodia.

The income tax expense for the year can be reconciled to profit before tax per the consolidated statement of profit or loss and other comprehensive income as follows:

8. 所得税開支(續)

其他司法權區產生的税項按相關司法權 區現行税率計算。

本集團於澳門註冊成立的所有附屬公司 均根據澳門境外商業活動適用的第 58/99/M號法令登記並受其監管,並獲 豁免繳納澳門所得補充税。

根據柬埔寨相關法律及法規,於柬埔寨 註冊成立的若干附屬公司於達成若干規 定後可獲豁免就溢利繳納税款。

年內,所得税開支與綜合損益及其他全 面收入表內的除税前溢利對賬如下:

Profit before tax 除税前溢利 Tax at the Hong Kong Profits Tax rate of 16.5% 按香港利得税税率16.5%計算 的税項 Tax effect of expenses not deductible for tax purpose 不可扣税開支的税務影響 Tax effect of income not taxable for tax purpose 不應課税收入的税務影響 Tax effect of tax losses not recognised Utilisation of tax losses previously 未確認税項虧損的税務影響 動用先前未確認的税項虧損	2018 二零一八年 US\$′000	2017 二零一七年
Tax at the Hong Kong Profits Tax rate of 16.5%按香港利得税税率16.5%計算 的税項Tax effect of expenses not deductible for tax purpose不可扣税開支的税務影響Tax effect of income not taxable for tax purpose不應課税收入的税務影響Tax effect of tax losses not recognised未確認税項虧損的税務影響	US\$′000	二零一七年
Tax at the Hong Kong Profits Tax按香港利得税税率16.5%計算 的税項rate of 16.5%的税項Tax effect of expenses not deductible for tax purpose不可扣税開支的税務影響Tax effect of income not taxable for tax purpose不應課税收入的税務影響Tax effect of tax losses not recognised未確認税項虧損的税務影響		
Tax at the Hong Kong Profits Tax按香港利得税税率16.5%計算 的税項rate of 16.5%的税項Tax effect of expenses not deductible for tax purpose不可扣税開支的税務影響Tax effect of income not taxable for tax purpose不應課税收入的税務影響Tax effect of tax losses not recognised未確認税項虧損的税務影響		US\$'000
Tax at the Hong Kong Profits Tax按香港利得税税率16.5%計算 的税項rate of 16.5%的税項Tax effect of expenses not deductible for tax purpose不可扣税開支的税務影響Tax effect of income not taxable for tax purpose不應課税收入的税務影響Tax effect of tax losses not recognised未確認税項虧損的税務影響	千美元	千美元
rate of 16.5%的税項Tax effect of expenses not deductible for tax purpose不可扣税開支的税務影響Tax effect of income not taxable for tax purpose不應課税收入的税務影響Tax effect of tax losses not recognised未確認税項虧損的税務影響	170,000	174,371
rate of 16.5%的税項Tax effect of expenses not deductible for tax purpose不可扣税開支的税務影響Tax effect of income not taxable for tax purpose不應課税收入的税務影響Tax effect of tax losses not recognised未確認税項虧損的税務影響		
Tax effect of expenses not deductible for tax purpose 不可扣税開支的税務影響 Tax effect of income not taxable for tax purpose 不應課税收入的税務影響 Tax effect of tax losses not recognised 未確認税項虧損的税務影響		I
for tax purpose Tax effect of income not taxable 不應課税收入的税務影響 for tax purpose Tax effect of tax losses not recognised 未確認税項虧損的税務影響	28,050	28,771
Tax effect of income not taxable不應課税收入的税務影響for tax purposeTax effect of tax losses not recognised未確認税項虧損的税務影響		i
for tax purpose Tax effect of tax losses not recognised 未確認税項虧損的税務影響	5,294	3,547
Tax effect of tax losses not recognised 未確認税項虧損的税務影響		
	(1,861)	(1,601)
Litilication of tax laceas proviously 动用生前丰碎刻的沿面虧損	785	773
Offinsation of tax losses previously ————————————————————————————————————		1
not recognised	(972)	(1,216)
Utilisation of deductible temporary 動用先前未確認的可扣減		
differences not previously recognised 暫時差額	-	(192)
Effect of different tax rates of 在其他司法權區經營的		
subsidiaries operating in 附屬公司的不同税率		I
other jurisdictions 的影響	3,635	1,949
Effect of tax exemptions granted to 授予在其他司法權區經營的		
subsidiaries operating in		
other jurisdictions 的影響	(13,242)	(6,210)
(Over)underprovision in prior years 過往年度(超額撥備)撥備不足	(881)	33
Income tax expense for the year 年內所得税開支	20,808	25,854

Details of deferred taxation are set out in note 24.

遞延税項的詳情載於附註24。

For the year ended 31 December 2018 截至二零一八年十二月三十一日止年度

9. EARNINGS PER SHARE

9. 每股盈利

The calculation of the basic and diluted earnings per share attributable to the owners of the Company is based on the following data:

本公司擁有人應佔每股基本及攤薄盈利 乃按以下數據計算:

		C		
			2018	2017
			二零一八年	二零一七年
			US\$′000	US\$'000
			千美元	千美元
Earnings:	盈利:			
Profit for the year attributable to owners of the Company for	用於計算每股基本及攤薄 盈利的本公司擁有人			
the purpose of calculating basic	應佔年內溢利			1 10 100
and diluted earnings per share			149,192	148,429
	/			
Number of shares:	股份數目:		′000	'000
			千股	千股
Weighted average number of ordinary	用於計算每股基本盈利的			
shares for the purpose of	普通股加權平均數			
calculating basic earnings	(附註i及ii)			
per share (notes i and ii)			2,845,168	2,392,728
Effect of dilutive potential ordinary shares:	潛在攤薄普通股的影響:			
— Share Award Scheme B	— 股份獎勵計劃B		6,013	611
— Over-allotment option	一超額配股權		-	68
Weighted average number of ordinary shares for the purpose of calculating	用於計算每股攤薄盈利的 普通股加權平均數			
diluted earnings per share	自迦放加催丨约兹		2,851,181	2,393,407
			2,001,101	2,000,407
Notes:		附註:		
(i) The weighted average number of ordinary shar	as above has been arrived at	(i) F	-	卫硕扣除附計20所対

- (i) The weighted average number of ordinary shares above has been arrived at after deducting the third tranches (2017: second and third tranches) of award shares that are not yet vested but held by the trustee of Share Award Scheme B as set out in note 30.
- (ii) The weighted average number of ordinary shares for the purpose of basic earnings per share has been adjusted retrospectively for the year ended 31 December 2017 for the effect of the re-denomination issue described in note 22.
- (i) 上述普通股加權平均數乃經扣除附註30所述 尚未歸屬但由股份獎勵計劃B受託人持有的 第三批(二零一七年:第二及第三批)獎勵股 份後達致。
- (ii) 用於計算每股基本盈利的普通股加權平均數
 已就附註22所述重整面值發行的影響於截至
 二零一七年十二月三十一日止年度作出追溯
 調整。

綜合財務報表附註

For the year ended 31 December 2018 截至二零一八年十二月三十一日止年度

10. DIVIDENDS

10. 股息

		2018 二零一八年 US\$′000 千美元	2017 二零一七年 US\$'000 千美元
Final, paid — HK12.3 cents per ordinary share for 2017 (2017: nil for 2016) Interim, paid — HK4 cents per ordinary share for 2018 (2017: US\$5,376 per ordinary share)	二零一七年已付末期股息一 每股普通股12.3港仙 (二零一七年:二零一六年無) 二零一八年已付中期股息一 每股普通股4港仙 (二零一七年:	44,582	_
	每股普通股5,376美元)	14,496	64,512
		59,078	64,512

A final dividend of HK8.4 cents (2017: HK12.3 cents) per ordinary share in total of approximately HK\$239,279,000 (equivalent to approximately US\$30,548,000) (2017: HK\$349,875,000 (equivalent to approximately US\$44,582,000)) in respect of the year ended 31 December 2018 has been proposed by the directors of the Company and is subject to approval by the shareholders of the Company (the "**Shareholders**") in the forthcoming annual general meeting.

本公司董事已建議就截至二零一八年 十二月三十一日止年度派付末期股息每 股普通股8.4港仙(二零一七年:12.3港 仙),合共約239,279,000港元(相等於 約30,548,000美元)(二零一七年: 349,875,000港元(相等於約44,582,000 美元)),惟須於應屆股東週年大會上獲 本公司股東(「**股東**」)批准。

For the year ended 31 December 2018 截至二零一八年十二月三十一日止年度

11. PROPERTY, PLANT AND EQUIPMENT 11. 物業、廠房及設備

		Freehold land, leasehold land and buildings 永久業權	Leasehold improvements	Plant and machinery	Furniture, fixtures and office equipment	Motor vehicles	Computer equipment and software	Construction in progress	Total
		土地、租賃 土地及樓宇 US\$'000 千美元	租賃物業裝修 US\$′000 千美元	廠房及機器 US\$'000 千美元	傢俱、裝置 及辦公設備 US\$'000 千美元	汽車 US\$'000 千美元	電腦設備 及軟件 US\$'000 千美元	在建工程 US\$'000 千美元	總計 US\$'000 千美元
COST OR VALUATION At 1 January 2017 Exchange realignment Additions Transfers Disposals Deficit on revaluation	成本或估值 於匯之第一七年一月一日 於見置 聽 聽 一月一日 一日 一日 一日 一日 一日 一日 一日 一日 一日 一日 一日 一日 一	254,450 6,279 4,188 5,739 (350) (498)	46,284 1,705 12,022 100 (1,404) -	261,859 5,800 44,626 1,899 (5,336) –	82,240 3,420 10,825 384 (1,781) -	6,186 160 1,019 13 (403) –	28,617 2,133 8,227 383 (782) –	4,158 (879) 70,918 (8,518) (151) –	683,794 18,618 151,825 - (10,207) (498)
At 31 December 2017 Exchange realignment Additions Transfers Disposals Deficit on revaluation	於 - 二 二 二 二 二 二 二 二 二 二 二 二 二	269,808 (7,155) 11,221 9,599 (400) (2,205)	58,707 (2,370) 5,724 1,701 –	308,848 (10,163) 47,539 13,459 (4,879) –	95,088 (4,303) 5,458 1,470 (2,524) –	6,975 (80) 569 109 (137) –	38,578 (883) 4,694 801 (1,641) –	65,528 (1,567) 97,534 (27,139) 	843,532 (26,521) 172,739 - (9,581) (2,205)
At 31 December 2018	於二零一八年 十二月三十一日	280,868	63,762	354,804	95,189	7,436	41,549	134,356	977,964
Comprising: At cost At valuation	包括: 按成本 按估值	10,509 270,359	63,762	354,804	95,189 _	7,436	41,549 _	134,356	707,605 270,359
At 31 December 2018	於二零一八年 十二月三十一日	280,868	63,762	354,804	95,189	7,436	41,549	134,356	977,964
At cost At valuation	按成本 按估值	12,035 257,773	58,707	308,848	95,088 -	6,975	38,578	65,528	585,759 257,773
At 31 December 2017	於二零一七年 十二月三十一日	269,808	58,707	308,848	95,088	6,975	38,578	65,528	843,532
DEPRECIATION AND IMPAIRMENT At 1 January 2017 Exchange realignment Impairment loss recognised (note i) Provided for the year Eliminated on disposals Eliminated on revaluation	折舊及減值 於二零一七年一月一日 匯発調整 已確防設減值虧損 (附註i) 年內撥備 出售時佔值時對銷 重新佔值時對銷	1,662 55 9,205 (26) (9,134)	23,291 722 444 6,129 (743)	115,519 2,770 946 24,968 (3,623) –	54,725 2,598 30 9,372 (1,738) –	3,495 122 65 999 (362) –	22,295 1,204 156 4,698 (750)	- - - -	220,987 7,471 1,641 55,371 (7,242) (9,134)
At 31 December 2017 Exchange realignment Reversal of impairment loss	於二零一七年 十二月三十一日 匯兑調整 已確認減值虧損撥回	1,762 (92)	29,843 (1,118)	140,580 (4,525)	64,987 (2,493)	4,319 (42)	27,603 (676)	- -	269,094 (8,946)
recognised (note ii) Provided for the year Eliminated on disposals Eliminated on revaluation	(附註ii) 年內撥備 出售時對銷 重新估值時對銷	- 10,072 (35) (8,787)	(984) 8,308 –	(3,397) 32,767 (3,426) –	(151) 10,405 (2,178) –	(83) 1,011 (132) –	(117) 5,297 (1,485) –	- - -	(4,732) 67,860 (7,256) (8,787)
At 31 December 2018	於二零一八年 十二月三十一日	2,920	36,049	161,999	70,570	5,073	30,622	-	307,233
CARRYING VALUES At 31 December 2018	賬面值 於二零一八年 十二月三十一日	277,948	27,713	192,805	24,619	2,363	10,927	134,356	670,731
At 31 December 2017	於二零一七年 十二月三十一日	268,046	28,864	168,268	30,101	2,656	10,975	65,528	574,438

For the year ended 31 December 2018 截至二零一八年十二月三十一日止年度

11. PROPERTY, PLANT AND EQUIPMENT (Continued) Notes:

- (i) For the year ended 31 December 2017, as a result of the reallocation of business operations in the PRC factories, the Group carried out a review of the recoverable amount of the related property, plant and equipment being fair value less costs of disposal. The directors of the Company considered that the recoverable amount of the relevant assets was minimal upon disposal and an impairment loss of approximately US\$1,641,000 was fully recognised in profit or loss.
- (ii) For the year ended 31 December 2018, as a result of the assessment of the usage of the related property, plant and equipment after taking into account of the Group's production capacity, the directors considered that the related property, plant and equipment could be used in the production plants of the Group. The assessment led to the reversal of an impairment loss of approximately US\$4,732,000. The recoverable amount of the relevant assets has been determined on the basis of their value in use.
- (iii) At 31 December 2018, for buildings with carrying values of US\$8,450,000 (2017: US\$8,570,000), no real estate title certificate has been issued. The Group is in the process of applying for the building ownership certificates.

The above items of property, plant and equipment, except for freehold land and construction in progress, are depreciated on a straight line basis at the following rates per annum:

Leasehold land	Over the terms of the relevant lease
Buildings	1–5% or over the term of the
	relevant lease, if shorter
Leasehold	5–20% or over the term of the
improvements	relevant lease, if shorter
Plant and machinery	10–50%
Furniture, fixtures and	121/2-50%
office equipment	
Motor vehicles	20–25%
Computer equipment	20–331/3%
and software	

11. 物業、廠房及設備(續) ^{附註:}

- (i) 截至二零一七年十二月三十一日止年度,由 於對中國工廠的業務經營進行重組,本集團 按公平值減出售成本對相關物業、廠房及設 備的可收回金額進行檢討。本公司董事認 為,出售時相關資產的可收回金額微不足 道,已於損益全數確認減值虧損約1,641,000 美元。
- (ii) 截至二零一八年十二月三十一日止年度,由 於經考慮本集團產能後評估相關物業、廠房 及設備用途,本公司董事認為相關物業、廠 房及設備可用於本集團生產廠房。該評估導 致減值虧損撥回約4,732,000美元。相關資 產的可收回金額已按其使用價值釐定。
- (iii) 於二零一八年十二月三十一日,賬面值為 8,450,000美元(二零一七年:8,570,000美元)的樓宇尚未獲發任何房地產權證。本集團 目前正在申請房屋所有權證。

除永久業權土地及在建工程外,上述物 業、廠房及設備項目均按直線基準按以 下年率折舊:

租賃土地	按相關租約年期
樓宇	1–5%或按相關租約
	年期(如較短)
租賃物業裝修	5–20%或按相關
	租約年期(如較短)
廠房及機器	10–50%
傢俱、裝置及	121/2-50%
辦公設備	
汽車	20–25%
電腦設備及軟件	20-331/3%

For the year ended 31 December 2018 截至二零一八年十二月三十一日止年度

11. PROPERTY, PLANT AND EQUIPMENT (Continued) Fair value measurement of the Group's land and buildings

Certain of the Group's land and buildings were valued on 31 December 2017 and 2018 by independent firms of professional property valuers not related to the Group. The fair values of the land and buildings in Bangladesh, Cambodia, Singapore and the U.K. were determined based on the market comparable approach reflecting recent transaction prices for similar properties, adjusted for differences in the nature, location and condition of the land and buildings under review. The fair values of buildings in the PRC and Vietnam were determined based on the depreciated replacement cost approach by estimating the current gross replacement costs of the improvements, less allowances for physical deterioration and all relevant forms of obsolescence and optimisation. There has been no change to the valuation technique during the year.

In estimating the fair value of the properties, the highest and best use of the properties is their current use.

One of the key unobservable inputs used in valuing the land was the price per square metre, which ranged from US\$28 to US\$76 (2017: US\$21 to US\$76). A slight increase in the price per square metre used would result in a significant increase in the fair value measurement of the land, and vice versa.

One of the key unobservable inputs used in valuing the buildings was the price per square metre, which ranged from US\$71 to US\$1,428 (2017: US\$95 to US\$1,498). A slight increase in the price per square metre used would result in a significant increase in the fair value measurement of the buildings, and vice versa.

11. 物業、廠房及設備(續) 本集團土地及樓宇的公平值計量

本集團若干土地及樓宇於二零一七年及 二零一八年十二月三十一日由與本集團 並無關聯的獨立專業物業估值公司估 值。位於孟加拉、柬埔寨、新加坡及英 國的土地及樓宇的公平值根據反映類似 物業近期交易價格的市場比較法釐定, 並就審閱土地及樓宇在性質、位置及狀 況上的差異作出調整。位於中國及越南 的當前重置成本總額,減實際損耗及所有 相關陳舊及優化撥備,根據折舊重置成 本法釐定。年內,估值技術並無變化。

於估計物業的公平值時,物業的最高及 最佳用途為其目前用途。

土地估值所用的主要不可觀察輸入數據 之一為每平方米價格,介乎28美元至76 美元(二零一七年:21美元至76美元)。 所用的每平方米價格略微增加將導致土 地的公平值計量大幅增加,反之亦然。

樓宇估值所用的主要不可觀察輸入數據 之一為每平方米價格,介乎71美元至 1,428美元(二零一七年:95美元至1,498 美元)。所用的每平方米價格略微增加將 導致樓宇公平值計量大幅增加,反之亦 然。

綜合財務報表附註

For the year ended 31 December 2018 截至二零一八年十二月三十一日止年度

11. PROPERTY, PLANT AND EQUIPMENT (Continued)

11. 物業、廠房及設備(續)

Fair value measurement of the Group's land and buildings (Continued)

Details of the Group's land and buildings and information about the fair value hierarchy at 31 December 2018 and 2017 are as follows: 本集團土地及樓宇的公平值計量 (續) 於二零一八年及二零一七年十二月 三十一日,本集團的土地及樓宇的詳情

及有關公平值層級的資料如下: Fair value at Fair value at Level 3 31.12.2018 Level 3 31.12.2017 於二零一八年 於二零一七年 十二月三十一日 十二月三十一日 第三級 的公平值 第三級 的公平值 US\$'000 US\$'000 US\$'000 US\$'000 千美元 千美元 千美元 千美元 Land and buildings 位於香港境外的 outside Hong Kong 土地及樓宇 270,359 270,359 257,773 257,773

There were no transfers into or out of Level 3 during both years.

Had land and buildings at valuation been carried at cost less accumulated depreciation, the aggregate carrying values of land and buildings would have been approximately US\$194,230,000 (2017: US\$186,125,000).

At 31 December 2018, land and buildings with carrying values of approximately US\$10,303,000 (2017: US\$12,835,000) have been pledged to banks to secure general banking facilities granted to the Group.

12. DEPOSITS PAID FOR ACQUISITION OF PROPERTY, PLANT AND EQUIPMENT

The deposits were paid by the Group in connection with the acquisition of property, plant and equipment and the related capital commitments are disclosed in note 33.

年內,第三級中概無轉入或轉出。

倘於估值時土地及樓宇按成本減累計折 舊列賬,則土地及樓宇的賬面總值將約 為194,230,000美元(二零一七年: 186,125,000美元)。

於二零一八年十二月三十一日,賬面值 約10,303,000美元(二零一七年: 12,835,000美元)的土地及樓宇已質押予 銀行,為本集團獲授的一般銀行融資作 抵押。

12. 就收購物業、廠房及設備 支付的按金

本集團就收購物業、廠房及設備支付的 按金及相關資本承擔於附註33 披露。

For the year ended 31 December 2018 截至二零一八年十二月三十一日止年度

13. PREPAID LEASE PAYMENTS

13. 預付租賃款項

			`
		2018	2017
		二零一八年	二零一七年
		US\$′000	US\$'000
		千美元	千美元
Analysed for reporting purposes as:	就呈報分析為:		
Non-current assets	非流動資產	37,298	34,752
Current assets	流動資產	960	879
		38,258	35,631
		·	/

14. GOODWILL

14. 商譽

		US\$'000 千美元
COST	成本 於二零一七年一月一日、	
At 1 January 2017, 31 December 2017 and 31 December 2018	☆	
	二零一八年十二月三十一日	74,941

For the purpose of impairment testing, goodwill and brand name (note 15) of approximately US\$74,941,000 (2017: US\$74,941,000) and US\$31,777,000 (2017: US\$31,777,000), respectively, have been allocated to the CGU representing Vista.

The recoverable amount of the CGU of Vista at 31 December 2018 has been calculated based on its value in use calculation. That calculation uses cash flow projections based on financial projections approved by management of the Group covering a three-year period (2017: three-year) with a pre-tax discount rate of 15.6% (2017: 15.3%), yearly growth rate of revenue of 0% to 10% (2017: 10%) and gross margins of 18.8% to 19.4% (2017: 19.1%). Cash flows beyond the three-year period are extrapolated using a steady 3% (2017: 3%) growth rate. Other key assumptions for the value in use calculation relate to the estimation of cash flows, which includes projected sales. The estimation of the key assumptions is based on past performance of Vista and management's expectations of market conditions. The Group has not recognised an impairment loss during the year ended 31 December 2018 (2017: nil) based on the impairment assessment performed.

就減值測試而言,約74,941,000美元(二 零一七年:74,941,000美元)及31,777,000 美元(二零一七年:31,777,000美元)的 商譽及品牌名稱(附註15)已分別分配至 代表Vista的現金產生單位。

Vista的現金產生單位於二零一八年十二 月三十一日的可收回金額已按照其使用 價值計算。該計算採用現金流量預測 法,根據本集團管理層批准的財務預測 進行,涵蓋三年期間(二零一七年:三 年),除税前貼現率為15.6%(二零一七 年:15.3%),收益年度增長率為0%至 10%(二零一七年:10%)以及毛利率為 18.8%至19.4%(二零一十年:19.1%)。 超過三年期間的現金流量使用3%(二零 一七年:3%)的穩定增長率作出估計。 用於計算使用價值的其他主要假設與包 括預計銷售在內的現金流量估計有關。 主要假設乃根據Vista的過往表現及管理 層對市況的預期進行估計。截至二零 一八年十二月三十一日止年度,本集團 並無根據所進行的減值評估確認減值虧 損(二零一七年:無)。

For the year ended 31 December 2018 截至二零一八年十二月三十一日止年度

14. GOODWILL (Continued)

The recoverable amount of the CGU of Vista exceeds its carrying amount by US\$17,710,000 (2017: US\$21,776,000) at 31 December 2018.

The effect of the reasonably possible change in key assumptions on the calculation of value in use of the CGU of Vista, which would cause the carrying amount to exceed its recoverable amount is disclosed below.

If the yearly growth rate of revenue during the three-year period decreased by 1% or 3% (2017: 1% or 3%) and all other variables were held constant, the carrying amount of the CGU of Vista would not exceed its recoverable amount in both years.

If the gross margins decreased by 0.5% or 1% (2017: 0.5% or 1%) and all other variables were held constant, the carrying amount of the CGU of Vista would exceed its recoverable amount by approximately nil or US\$4,054,000 (2017: nil or nil), respectively, at 31 December 2018.

If the pre-tax discount rate increased by 0.5% or 1% (2017: 0.5% or 1%) and all other variables were held constant, the carrying amount of the CGU of Vista would not exceed its recoverable amount in both years.

If the long-term growth rate decreased by 0.5% or 1% (2017: 0.5% or 1%) and all other variables were held constant, the carrying amount of the CGU of Vista would not exceed its recoverable amount in both years.

14. 商譽(續)

於二零一八年十二月三十一日,Vista的 現金產生單位的可收回金額超出其賬面 值的金額為17,710,000美元(二零一七 年:21,776,000美元)。

主要假設可能發生的變動對計算Vista的 現金產生單位使用價值的影響將導致賬 面值超出其可回收金額(如下文所披露)。

倘三年期間內的收益年度增長率下降1% 或3%(二零一七年:1%或3%),而所 有其他變量保持不變,Vista的現金產生 單位於兩個年度均不會超過其可收回金 額。

倘毛利率下降0.5%或1%(二零一七年: 0.5%或1%),而所有其他變量保持不 變,Vista的現金產生單位於二零一八年 十二月三十一日的賬面值將分別超過其 可收回金額約零或4,054,000美元(二零 一七年:零或零)。

倘税前貼現率上升0.5%或1%(二零 一七年:0.5%或1%),而所有其他變量 保持不變,Vista的現金產生單位於兩個 年度均不會超過其可收回金額。

倘長期增長率下降0.5%或1%(二零 一七年:0.5%或1%),而所有其他變量 保持不變,Vista的現金產生單位於兩個 年度均不會超過其可收回金額。 NOTES TO THE CONSOLIDATED FINANCIAL STATEMENTS 综合財務報表附註 For the year ended 31 December 2018 截至二零一八年十二月三十一日止年度

15. INTANGIBLE ASSETS

15. 無形資產

		Customer relationship 客戶關係 US\$'000	Brand name 品牌名稱 US\$'000	Total 總計 US\$'000
		千美元	千美元	千美元
COST At 1 January 2017, 31 December 2017 and 31 December 2018	成本 於二零一七年一月一日、 二零一七年 十二月三十一日及 二零一八年			
	十二月三十一日	73,750	31,777	105,527
AMORTISATION At 1 January 2017 Provided for the year	攤銷 於二零一七年一月一日 年內撥備	- 4,917	- -	- 4,917
At 31 December 2017	於二零一七年 十二月三十一日	4,917	_	4,917
Provided for the year	年內撥備	4,917		4,917
At 31 December 2018	於二零一八年 十二月三十一日	9,834		9,834
CARRYING VALUE At 31 December 2018	賬面值 於二零一八年 十二月三十一日	63,916	31,777	95,693
At 31 December 2017	於二零一七年 十二月三十一日	68,833	31,777	100,610
For the purpose of impairm allocated to the CGU represe	ent testing, brand name has been nting Vista (note 14).		測試而言・品牌名 的現金產生單位(
	rand name acquired in the business d recognised as intangible assets.		併中收購的客戶關 及確認為無形資產	
-				

The aggregate amount of customer relationship is amortised over the period of the useful lives of the various relationships, which is assessed as being 15 years. Brand name is treated as having an indefinite useful life because it is expected to contribute to net cash inflows to the Group indefinitely. Therefore, it is not amortised until its useful life is determined to be finite.

Particulars regarding impairment testing of goodwill and other intangible assets are set out in note 14.

客戶關係總值於各項關係可使用年期期 間攤銷,估計為15年。品牌名稱被視為 具有無限可使用年期,原因為預計其將 無限期向本集團貢獻淨現金流入。因 此,品牌名稱不予攤銷,直至其可使用 年期被釐定為有限期為止。

商譽及其他無形資產減值測試的詳情載 於附註14。

For the year ended 31 December 2018 截至二零一八年十二月三十一日止年度

16. INTEREST IN AN ASSOCIATE

16. 於聯營公司的權益

	2018	2017
	二零一八年	二零一七年
	US\$′000	US\$'000
	千美元	千美元
Cost of unlisted investment in an associate 於聯營公司非上市投資的成本	125	125
Share of post-acquisition loss and 應佔收購後虧損及其他全面開支		
other comprehensive expense	(2,112)	(3,554)
	(1,987)	(3,429)
Deemed contribution to an associate (note) 視作對聯營公司的出資(附註)	18,625	18,625
	16,638	15,196
	·	
Note: Deemed contribution to an associate represents a loan advanced to an 附註	: 視作對聯營公司的出	資指向聯營公司塾付的
associate which is unsecured, interest-free and without fixed repayment		定還款期貸款。本公司

associate which is unsecured, interest-free and without fixed repayment terms. In the opinion of the directors of the Company, the loan in substance formed part of the investment in an associate.

At 31 December 2018 and 2017, the Group has interest in the following associate:

於二零一八年及二零一七年十二月 三十一日,本集團於下列聯營公司擁有 權益:

資的一部分。

董事認為,該貸款實質上構成於聯營公司投

Name of entity 實體名稱	Place of incorporation/ operation 註冊成立/營業地點	Class of shares held 所持股份類別	Proportion of nominal value of issued capital held by the Group 本集團所持已發行 股本面值比例	Proportion of voting power held 所持表決權比例	. ,
PCGT Limited	Hong Kong 香港	Ordinary 普通股	25%	25%	Trading of textile products 紡織品貿易

The above associate is accounted for using the equity method in these consolidated financial statements.

上述聯營公司乃採用權益法於該等綜合 財務報表入賬。

For the year ended 31 December 2018 截至二零一八年十二月三十一日止年度

16. INTEREST IN AN ASSOCIATE (Continued)

Information of an associate that is not material

16. 於聯營公司的權益(續)

一間無重大影響聯營公司的資料	_	間無	重大	影響	¥聯營	公	司的	7資料	7
----------------	---	----	----	----	-----	---	----	-----	---

		2018 二零一八年 US\$′000 千美元	2017 二零一七年 US\$'000 千美元
The Group's share of profit (loss) for the year	本集團應佔年內溢利(虧損)	1,623	(2,669)
The Group's share of other comprehensive (expense) income for the year	本集團應佔年內其他全面(開支) 收入	(181)	64
The Group's share of total comprehensive income (expense) for the year	本集團應佔年內全面收入(開支) 總額	1,442	(2,605)
The Group's share of the net liabilities of an associate	本集團應佔一間聯營公司負債淨額	(1,987)	(3,429)

17. LOAN RECEIVABLES

17. 應收貸款

Except for the amounts of approximately US\$740,000 (2017: US\$1,038,000) which carry interest rates of 2.9% (2017: 2.9%) per annum, the amounts are unsecured, interest-free and repayable by instalments until 2025.

除按2.9%(二零一七年:2.9%)的年利 率計息的約740,000美元(二零一七年: 1,038,000美元)外,有關款項乃無抵押、 免息且須分期於二零二五年前償還。

綜合財務報表附註

For the year ended 31 December 2018 截至二零一八年十二月三十一日止年度

18. INVENTORIES

18. 存貨

		2018	2017
		二零一八年	二零一七年
		US\$'000	US\$'000
		千美元	千美元
Raw materials	原材料	96,267	83,882
Work in progress	在製品	162,365	138,573
Finished goods	製成品	19,175	26,917
		277,807	249,372
		·	

At 31 December 2018, approximately US\$5,374,000 (2017: US\$8,100,000) of the Group's inventories have been pledged to banks to secure general banking facilities granted to the Group.

於二零一八年十二月三十一日,本集團 存貨中約5,374,000美元(二零一七年: 8,100,000美元)已質押予銀行,以抵押 本集團獲授的一般銀行融資。

19. TRADE, BILLS AND OTHER RECEIVABLES

19. 貿易應收款項、應收票據 及其他應收款項

2018 二零一八年	2017
二零一八年	
$- < \infty$	二零一七年
US\$′000	US\$'000
千美元	千美元
272,711	285,883
-	(38)
272,711	285,845
1,310	949
11,476	6,283
51,723	44,520
337,220	337,597
	1,310 11,476 51,723

At 31 December 2018 and 1 January 2018, trade receivables from contracts with customers amounted to US\$272,711,000 and US\$285,883,000, respectively.

At 31 December 2018, approximately US\$30,037,000 (2017: US\$31,781,000) of the Group's trade receivables have been pledged to banks to secure general banking facilities granted to the Group.

於二零一八年十二月三十一日及二零 一八年一月一日,來自客戶合約的貿易 應收款項分別為272,711,000美元及 285,883,000美元。

於二零一八年十二月三十一日,本集團 貿易應收款項中約30,037,000美元(二 零一七年:31,781,000美元)已質押予銀 行,以抵押本集團獲授的一般銀行融資。 For the year ended 31 December 2018 截至二零一八年十二月三十一日止年度

19. TRADE, BILLS AND OTHER RECEIVABLES

(Continued)

The Group allows credit periods ranging from 15 to 120 days to its trade customers. The following is an aged analysis of trade receivables, net of allowance for credit losses (2017: doubtful debts), based on invoice dates.

19. 貿易應收款項、應收票據 及其他應收款項(續)

本集團授予貿易客戶介乎15至120天的 信用期。以下為基於發票日期的貿易應 收款項賬齡分析(經扣除信貸虧損撥備 (二零一七年:呆賬撥備))。

		2018	2017
		二零一八年	二零一七年
		US\$′000	US\$'000
		千美元	千美元
Within 60 days	60天內	253,237	263,388
61 to 90 days	61至90天	18,336	19,030
91 to 120 days	91至120天	987	2,070
over 120 days	120天以上	151	1,357
		272,711	285,845
		/	

Before accepting any new customers, the Group uses an internal credit assessment process to assess the potential customers' credit quality and defines credit limits by customer. Limits attributed to customers are reviewed regularly.

At 31 December 2018, included in the Group's trade receivables balance are debtors with aggregate carrying amounts of approximately US\$36,687,000 which are past due at the end of the reporting period. Out of the past due balances, US\$62,000 has been past due over 90 days and is not considered as in default because the trade receivables are of good credit quality and those debtors did not have any default payment history. The Group does not hold any collateral over these balances.

At 31 December 2017, included in the Group's trade receivables were debtors with aggregate carrying amounts of approximately US\$28,588,000 which were past due at the end of the reporting period and the Group had not provided for impairment loss. The Group did not hold any collateral over these balances. The average age of these receivables was 30 days. In the opinion of the directors of the Company, the trade receivables which were past due but not impaired were of good credit quality.

接收任何新客戶前,本集團採用內部信 用評估程序評估潛在客戶的信用質量, 並按客戶界定信用限額。客戶的限額會 予以定期檢討。

於二零一八年十二月三十一日,本集團 貿易應收款項中賬面總值約為 36,687,000美元的應收賬項於報告期末 已逾期。逾期結餘當中62,000美元已逾 期超過90天,惟未被視為違約,原因是 貿易應收款項信用質量良好,而有關債 務人亦無任何逾期付款記錄。本集團並 無就該等結餘持有任何抵押品。

於二零一七年十二月三十一日,本集團 貿易應收款項中賬面總值約為 28,588,000美元的應收賬項於報告期末 已逾期,惟本集團並無計提減值虧損。 本集團並無就該等結餘持有任何抵押 品。該等應收賬款的平均賬齡為30天。 本公司董事認為,已逾期但並無減值的 貿易應收款項信用質量良好。

綜合財務報表附註

For the year ended 31 December 2018 截至二零一八年十二月三十一日止年度

19. TRADE, BILLS AND OTHER RECEIVABLES

(Continued)

Before application of IFRS 9 on 1 January 2018

The following was an aged analysis of trade receivables which were past due but not impaired, based on the dates due.

19. 貿易應收款項、應收票據 及其他應收款項(續)

於二零一八年一月一日應用國際 財務報告準則第9號前 以下為基於到期日已逾期但並無減值貿 易應收款項的賬齡分析。

			2017 二零一七年 US\$'000 千美元
Quardua hur	逾期:		
Overdue by: 1–60 days	^{週期:} 1至60天		28,369
61–90 days	61至90天		126
over 90 days	90天以上		93
			28,588
Movement in the allowance for doubtful debts:		呆賬撥備變動:	
			2017
			二零一七年
			US\$'000
			千美元
At beginning of the year	年初		880
Reversal of allowance for the year	年內撥備撥回		(842)
At end of the year	年末		38

For the year ended 31 December 2018 截至二零一八年十二月三十一日止年度

19. TRADE, BILLS AND OTHER RECEIVABLES

(Continued)

Upon application of IFRS 9 on 1 January 2018

Movement in lifetime ECL that has been recognised for trade receivables in accordance with the simplified approach is as follows:

19. 貿易應收款項、應收票據 及其他應收款項(續)

於二零一八年一月一日應用國際 財務報告準則第9號後 根據簡化法就貿易應收款項確認全期預 期信貸虧損的變動如下:

		2018 二零一八年 US\$′000 千美元
At 31 December 2017 Adjustment upon application of IFRS 9	於二零一七年十二月三十一日 於應用國際財務報告準則第9號時調整	38 -
At 1 January 2018 under IFRS 9	於二零一八年一月一日根據國際財務報告 準則第9號	38
Write off	撇銷	(38)
At 31 December 2018	於二零一八年十二月三十一日	

Details of the impairment assessment of trade and other receivables for the year ended 31 December 2018 are set out in note 32.

20. TRADE RECEIVABLES AT FAIR VALUE THROUGH OTHER COMPREHENSIVE INCOME

As part of the Group's cash flow management, the Group has the practice of factoring certain trade receivables to financial institutions before the receivables are due for repayment. The factored trade receivables are derecognised on the basis that the Group has transferred substantially all the risks and rewards to the relevant counterparties. Accordingly, such trade receivables were under a business model which is held to collect contractual cash flows and to sell, and have been reclassified to trade receivables at FVTOCI.

At 31 December 2018, the effective interest rates of the factoring trade receivables at FVTOCI ranged from 2.77% to 2.90% per annum. Details of the valuation techniques and key inputs adopted for their fair value measurements are disclosed in note 32c.

Details of the impairment assessment of trade receivables at FVTOCI for the year ended 31 December 2018 are set out in note 32.

截至二零一八年十二月三十一日止年 度,貿易及其他應收款項減值評估詳情 載於附註32。

20. 按公平值計入其他全面收入的貿易應收款項

作為本集團現金流量管理的一部分,本 集團的做法是在應收款項到期償還前, 向金融機構保理若干貿易應收款項。由 於本集團已將絕大部分風險及回報轉移 至相關交易對手,故已保理貿易應收款 項已終止確認。因此,該等貿易應收款 項乃根據旨在收取合約現金流量及出售 的業務模式持有,並分類為按公平值計 入其他全面收入計量的貿易應收款項。

於二零一八年十二月三十一日,按公平 值計入其他全面收入計量的保理貿易應 收款項的實際年利率介乎2.77%至 2.90%。有關公平值計量採用的估值技 術及主要輸入數據詳情於附註32c披露。

有關截至二零一八年十二月三十一日止 年度按公平值計入其他全面收入計量的 貿易應收款項減值評估詳情載於附註32。

综合財務報表附註

For the year ended 31 December 2018 截至二零一八年十二月三十一日止年度

21. BANK BALANCES AND CASH

Bank balances carry interest at market rates ranging from 0% to 3.50% (2017: 0% to 1.76%) per annum.

For the year ended 31 December 2018, the Group has assessed the impairment of bank balances and has concluded that the probability of defaults of the counterparty banks are insignificant and accordingly, no allowance for credit losses is provided.

22. SHARE CAPITAL

21. 銀行結餘及現金

銀行結餘按介乎每年0%至3.50%(二零 一七年:0%至1.76%)的市場利率計息。

截至二零一八年十二月三十一日止年 度,本集團已對銀行結餘進行減值評 估,並認為交易銀行違約的可能性並不 重大,因此並無計提信貸虧損撥備。

22. 股本

		Number of shares 股份數目 ′000 千股	Share capital 股本 US\$'000 千美元
Ordinary shares of HK\$0.01 each (note i)	每股面值0.01港元的普通股(附註i)		
Authorised:	法定:		
At 1 January 2017	於二零一七年一月一日	12	12
Shares repurchased and cancelled Increase of shares pursuant to	已購回及已註銷股份 根據重整面值增加股份	(12)	(12)
re-denomination		3,500,000	4,482
At 31 December 2017 and	於二零一七年十二月三十一日及		
31 December 2018	二零一八年十二月三十一日	3,500,000	4,482
Issued and fully paid:	已發行及繳足:		
At 1 January 2017	於二零一七年一月一日	12	12
Shares repurchased and cancelled (note i)		(12)	(12)
Issue of shares pursuant to	根據重整面值發行股份(附註i)		()
re-denomination (note i)		2,306,880	2,954
Issue of shares on Share Award	就股份獎勵計劃B發行股份		
Scheme B (note ii)	(附註ii)	13,062	17
Issue of shares on Global Offering (note iii)	就全球發售發行股份(附註iii)	509,300	653
Issue of shares on exercise of	就超額配股權獲行使發行股份		
over-allotment option (note iv)	(附註iv)	23,580	30
At 31 December 2017 and	於二零一七年十二月三十一日及		
31 December 2018	二零一八年十二月三十一日	2,852,822	3,654

For the year ended 31 December 2018 截至二零一八年十二月三十一日止年度

22. SHARE CAPITAL (Continued)

Notes:

- (i) On 11 October 2017, the authorised share capital was increased by HK\$35,000,000 divided into 3,500,000,000 shares of par value of HK\$0.01 each. On the same day, the Company issued an aggregate of 2,306,880,000 ordinary shares of a par value of HK\$0.01 each, credited as fully paid, to the existing shareholders in proportion to their respective shareholdings and immediately following the issue of the ordinary shares, the 12,000 issued ordinary shares of a par value of US\$1.00 each held by the then shareholders were repurchased at an aggregate consideration of HK\$23,068,800 out of the proceeds of the issue of the ordinary shares and all 12,000 ordinary shares of a par value of US\$1.00 each were cancelled immediately upon their repurchase.
- (ii) On 11 October 2017, 13,062,000 shares of HK\$0.01 each were issued to a trustee, for the purpose of the Share Award Scheme B (as defined in note 30). 4,754,000 shares and 4,046,500 shares vested and were issued to eligible persons on 3 November 2017 and 3 November 2018, respectively, while the entitlement to 296,500 shares lapsed during the year ended 31 December 2018. The remaining shares held by the trustee are deemed issued as share capital. Details of the movement of the Share Award Scheme B are disclosed in note 30.
- (iii) The Company's shares were listed on the Stock Exchange on 3 November 2017. The Company allotted and issued a total of 509,300,000 new ordinary shares of HK\$0.01 each to the public at a price of HK\$7.50 per share pursuant to the Global Offering.
- (iv) The over-allotment option was exercised on 24 November 2017 for the issue of 23,580,000 shares of the Company of HK\$0.01 each at a price of HK\$7.50 per share.

The new shares rank pari passu with the existing shares in all respects.

22. 股本(續)

- (i) 於二零一七年十月十一日,法定股本增加 35,000,000港元(分為3,500,000,000股每股 面值0.01港元的股份)。同日,本公司按現 有股東各自的持股量向彼等合共發行 2,306,880,000股每股面值0.01港元入賬列 作繳足的普通股,且緊隨普通股發行後,當 時股東所持有的12,000股每股面值1.00美元 的已發行普通股已按總代價23,068,800港元 以發行普通股所得款項購回,12,000股每股 面值1.00美元的普通股已於購回後立即全數 註銷。
- (ii) 於二零一七年十月十一日,13,062,000股每股面值0.01港元的股份已就股份獎勵計劃B (定義見附註30)發行予受託人,4,754,000股及4,046,500股股份分別於二零一七年 十一月三日及二零一八年十一月三日歸屬及發行予合資格人士,而涉及296,500股股份的權利則於截至二零一八年十二月三十一日止年度失效。受託人所持餘下股份被視為作為股本發行。有關股份獎勵計劃B的變動詳 情於附註30披露。
- (iii) 本公司股份於二零一七年十一月三日在聯交 所上市。根據全球發售,本公司按每股7.50 港元的價格向公眾人士合共配發及發行 509,300,000股每股面值0.01港元的新普通 股。
- (iv) 超額配股權已於二零一七年十一月二十四日 獲行使,以按每股7.50港元的價格發行本公 司23,580,000股每股面值0.01港元的股份。
- 新股份在所有方面與現有股份享有同等 權利。

For the year ended 31 December 2018 截至二零一八年十二月三十一日止年度

23. TRADE, BILLS AND OTHER PAYABLES

23. 貿易應付款項、應付票據 及其他應付款項

		2018	2017
		二零一八年	二零一七年
		US\$′000	US\$'000
		千美元	千美元
Trade payables	貿易應付款項	178,978	142,412
Bills payable	應付票據	3,455	6,899
Accrued staff cost	應計員工成本	81,368	74,927
Other payables	其他應付款項	49,797	50,037
Other accruals	其他應計費用	50,838	55,662
Total trade, bills and other payables	貿易應付款項、應付票據及		
	其他應付款項總額	364,436	329,937

The credit period of trade payables is from 14 to 60 days.

貿易應付款項的信用期介乎14至60天。

The following is an aged analysis of trade payables based on invoice dates.

以下為基於發票日期的貿易應付款項賬 齡分析。

		2018	2017
		二零一八年	二零一七年
		US\$'000	US\$'000
		千美元	千美元
Within 60 days	60天內	155,019	139,960
61 to 90 days	61至90天	22,510	1,515
91 to 120 days	91至120天	666	467
over 120 days	120天以上	783	470
		178,978	142,412

At 31 December 2018, the non-current amounts are related to the purchase of property, plant and equipment and are unsecured, interest-free and repayable from 2020 to 2021 (2017: repayable from 2019 to 2021).

於二零一八年十二月三十一日,與購買 物業、廠房及設備有關的非流動款項為 無抵押、免息及須於二零二零年至二零 二一年內償還(二零一七年:須於二零 一九年至二零二一年償還)。

For the year ended 31 December 2018 截至二零一八年十二月三十一日止年度

23. TRADE, BILLS AND OTHER PAYABLES (Continued)

23. 貿易應付款項、應付票據 及其他應付款項(續)

The total is analysed for reporting purposes as:

總額就報告目的分析為:

		2018	2017
		二零一八年	二零一七年
		US\$′000	US\$'000
		千美元	千美元
Current	流動	360,246	321,004
Non-current	非流動	4,190	8,933
		364,436	329,937

24. DEFERRED TAXATION

The following are the major deferred tax liabilities (assets) recognised and their movements during the current and prior years:

24. 遞延税項

於本年度及過往年度的已確認主要遞延 税項負債(資產)及其變動如下:

		Fair value					
		adjustment	Accelerated		Defined		
		on business	tax	Revaluation	benefit	Tax	
		combination	depreciation	of properties	liabilities	losses	Total
		業務合併					
		公平值調整	加速税項折舊	重估物業	定額福利負債	税項虧損	總計
		US\$'000	US\$'000	US\$'000	US\$'000	US\$'000	US\$'000
		千美元	千美元	千美元	千美元	千美元	千美元
At 1 January 2017	於二零一七年一月一日	12,537	291	17,165	(995)	_	28,998
Exchange realignment	近二 ¥ □ 1 1 □ 1 □ 1 □ 1 □ 1 □ 1 □ 1 □ 1 □ 1	-	15	729	(50)	(25)	669
Charge to other comprehensive	扣除其他全面收入			. 20	(00)	(20)	
income		-	-	1,670	1,027	_	2,697
(Credit) charge to profit or loss	(計入)扣除損益	(836)	744	29	(26)	(1,021)	(1,110)
At 31 December 2017	於二零一七年十二月三十一日	11,701	1,050	19,593	(44)	(1,046)	31,254
Exchange realignment	匯兑調整	_	(26)	(683)	_	36	(673)
Charge to other comprehensive	扣除其他全面收入						
income		-	-	1,416	105	-	1,521
(Credit) charge to profit or loss	(計入)扣除損益	(836)	(78)	812	(61)	746	583
At 31 December 2018	於二零一八年十二月三十一日	10,865	946	21,138	-	(264)	32,685

For the year ended 31 December 2018 截至二零一八年十二月三十一日止年度

24. DEFERRED TAXATION (Continued)

At 31 December 2018, the Group had unused tax losses of approximately US\$32,307,000 (2017: US\$36,673,000) available for offset against future profits. A deferred tax asset has been recognised in respect of US\$1,608,000 (2017: US\$6,239,000) of such losses. No deferred tax asset has been recognised in respect of the remaining US\$30,699,000 (2017: US\$30,434,000) due to the unpredictability of future profit streams. Except for unrecognised tax losses of approximately US\$3,498,000 (2017: US\$4,992,000) that can be used to continuously offset against taxable profits up to 5 years from the year in which the loss is incurred, other losses may be carried forward indefinitely.

24. 遞延税項(續)

於二零一八年十二月三十一日,本集團 未動用税項虧損約為32,307,000美元(二 零一七年:36,673,000美元),可供抵銷 未來溢利。已就該等虧損1,608,000美元 (二零一七年:6,239,000美元)確認遞延 税項資產。由於未來溢利流無法預測, 並無就餘下虧損30,699,000美元(二零 一七年:30,434,000美元)確認遞延税項 資產。除未確認税項虧損約3,498,000美 元(二零一七年:4,992,000美元)可自税 項虧損產生年度起連續最多5年抵銷應 課税溢利外,其他虧損可無限期結轉。

For the year ended 31 December 2018 截至二零一八年十二月三十一日止年度

25. RETIREMENT BENEFIT PLANS

Defined contribution plans

The Group operates a Mandatory Provident Fund Scheme ("**MPF Scheme**") for all qualifying employees in Hong Kong under the Mandatory Provident Fund Schemes Ordinance. The assets of the MPF Scheme are held separately from those of the Group in funds under the control of an independent trustee. Under the rules of the MPF Scheme, the employer and its employees are each required to make contributions to the scheme at rates specified in the rules. The only obligation of the Group with respect to the MPF Scheme is to make the required contributions under the scheme.

The Group also participates in defined contribution retirement schemes organised by the relevant local government authorities in the PRC and other jurisdictions where the Group operates. Certain employees of the Group eligible for participating in the retirement schemes are entitled to retirement benefits from the schemes. The Group is required to make contributions to the retirement schemes up to the time of retirement of the eligible employees, excluding those employees who resign before their retirement, at a percentage that is specified by the local government authorities.

The total expense recognised in profit or loss of approximately US\$49,812,000 (2017: US\$40,722,000) represents contributions payable to these plans by the Group at rates specified in the rules of the plans. All contributions due in respect of the years ended 31 December 2018 and 2017 have been paid to the plans.

Defined benefit plan

The Group operates a funded defined benefit scheme for qualifying employees of its subsidiaries in the U.K. that has been closed to new members since 1999. Under the scheme, the employees are entitled to retirement benefits as a percentage of final salary on attainment of the retirement age. No other postretirement benefits are provided.

The plan in the U.K. exposes the Group to actuarially calculated risks, such as investment risk, interest rate risk, inflation risk and longevity risk.

25. 退休福利計劃 定額供款計劃

本集團根據《強制性公積金計劃條例》為 所有合資格香港僱員設立強制性公積金 計劃(「強積金計劃」)。強積金計劃資產 獨立於本集團由獨立受託人控制的基金 內資產持有。根據強積金計劃的規則, 僱主及僱員均須按規則規定的比率向計 劃供款。本集團有關強積金計劃的唯一 責任是根據計劃作出必要供款。

本集團亦參與中國及本集團其他經營所 在司法權區相關地方政府組織的定額供 款退休計劃。本集團符合資格參與退休 計劃的若干僱員有權享有該等計劃的退 休福利。本集團須於合資格僱員(不包括 退休前辭任的僱員)退休前按地方政府機 關規定的百分比向退休計劃供款。

於損益確認的總開支約49,812,000美元 (二零一七年:40,722,000美元)指本集 團應按計劃規則規定的比率向該等計劃 作出的供款。截至二零一八年及二零 一七年十二月三十一日止年度,所有到 期的供款已向有關計劃作出。

定額福利計劃

本集團為英國附屬公司合資格僱員設立 基金式定額福利計劃,該計劃自 一九九九年起取消向公司新成員開放。 根據該計劃,僱員有權享有的退休福利 相當於年滿退休年齡時最終薪金的某 一百分比。並無提供其他退休後福利。

英國的該計劃令本集團須精確計算投資 風險、利率風險、通脹風險及長壽風險 等風險。

綜合財務報表附註

For the year ended 31 December 2018 截至二零一八年十二月三十一日止年度

25. RETIREMENT BENEFIT PLANS (Continued)

Defined benefit plan (Continued)

Investment risk

The present value of the defined benefit plan liability is measured by discounting the best estimate of future cash flows to be paid out by the plan using the projected unit credit method; if the return on plan assets is below this rate, it will create a plan deficit. Currently the plan has a relatively balanced portfolio in equity investments, diversified growth funds, debt investments, liability driven investment funds and a property fund. Due to the long-term nature of the plan liabilities, the trustees of the pension fund consider it appropriate that the plan assets should be invested in the portfolio to leverage the return generated by the fund.

Interest rate risk

A decrease in the interest rate will increase the plan liability; however, this will be partially offset by an increase in the return on the plan's corporate bonds and liability driven investment funds.

Inflation risk

The plan allows for rates of inflation experienced in the U.K. to apply to prospective benefits. The amounts of inflation adjustments are calculated in accordance with indices set out in the plan deed.

Longevity risk

The present value of the defined benefit plan liability is calculated by reference to the best estimate of the mortality of plan participants. An increase in the life expectancy of the plan participants will increase the plan's liability.

The most recent actuarial valuation of plan assets and the assessment of the present value of the defined benefit obligations were carried out on 31 December 2016 by Jardine Lloyd Thompson Group PLC located at The St Botolph Building, 138 Houndsditch, London and updated on an approximate basis to 31 December 2018. The present value of plan liabilities is measured by discounting the best estimate of future cash flows to be paid out by the plan using the projected unit credit method.

25. 退休福利計劃(續)

定額福利計劃(續) 投資風險

定額福利計劃負債的現值採用預計單位 給付成本法透過貼現計劃將予支付的未 來現金流量的最佳估計計量:倘計劃 產回報低於該利率,將出現計劃虧絀。 目前,計劃的股權、多元化增長基金、 債務工具、負債驅動的投資基金及物業 基金組合較均衡。由於計劃負債屬長期 性質,退休金的受託人認為計劃資產投 資於該組合屬恰當,以平衡基金產生的 回報。

利率風險

利率下降將導致計劃負債增加;然而, 這將被計劃的公司債券回報及負債驅動 的投資基金增加而部分抵銷。

通脹風險

該計劃允許英國的通脹率適用於預期福 利。通脹金額調整按計劃契約所載指數 計算。

長壽風險

定額福利計劃的現值參考有關計劃參與 者死亡率的最佳估計計算。計劃參與者 預期壽命增加將導致計劃負債增加。

計劃資產的最新精算估值及定額福利責 任現值的評估由Jardine Lloyd Thompson Group PLC(位於The St Botolph Building, 138 Houndsditch, London)於二零一六 年十二月三十一日作出,並按概約基準 分別更新至二零一八年十二月三十一 日。計劃責任的現值採用預計單位給付 成本法透過貼現計劃將予支付的未來現 金流量的最佳估計計量。

For the year ended 31 December 2018 截至二零一八年十二月三十一日止年度

25. RETIREMENT BENEFIT PLANS (Continued)

25. 退休福利計劃(續) 定額福利計劃(續)

Defined benefit plan (Continued)

The principal assumptions used for the purposes of the actuarial valuations are as follows:

用於精算估值的主要假設如下:

		2018 二零一八年	2017 二零一七年
Discount rate Expected return on plan assets:	貼現率 計劃資產預期回報:	2.8%	2.4%
 – equities and property fund – bonds and cash 	一股權及物業基金	6.6%	6.6%
	一債券及現金	3.3%	3.1%
Future pension increases	未來退休金增長率	3.2%	3.1%
Inflation rate	通脹率	3.3%	3.2%
Revaluation rate for deferred pensioners	遞延領取退休金人員的重估率	2.3%	2.2%

Amounts recognised in profit or loss and other comprehensive income in respect of this defined benefit plan are as follows:

就該定額福利計劃於損益及其他全面收 入確認的金額如下:

		2018 二零一八年 US\$'000 千美元	2017 二零一七年 US\$'000 千美元
Service cost Past service cost Net interest income (expense)	股份成本 過去股份成本 於損益確認的淨利息收入(開支)	(363)	-
recognised in profit or loss		3 (360)	(151)
Remeasurement of the net defined benefit liabilities: Return on plan assets (excluding amounts included in net interest	重新計量定額福利負債淨額: 計劃資產回報(計入淨利息		
income/expense) Actuarial gains (losses) arising from	收入/開支的數額除外) 財務假設變動產生的精算收益	(2,965)	3,194
changes in financial assumptions Actuarial (losses) gains arising from	(虧損) 經驗調整產生的精算(虧損)	2,633	(1,019)
experience adjustments Actuarial gains arising from changes in	收益 人口統計假設變動產生的 精算收益	(909)	577
Components of defined benefit costs recognised in other comprehensive income	有身收益 於其他全面收入確認的定額福利 成本組成部分	(178)	2,513
Total	總計	(178)	5,205

綜合財務報表附註

For the year ended 31 December 2018 截至二零一八年十二月三十一日止年度

25. RETIREMENT BENEFIT PLANS (Continued)

Defined benefit plan (Continued)

The net interest expense for both years is included in the employee benefits expense in profit or loss.

The adjustment arising from the remeasurement of the net defined benefit liabilities is included in other comprehensive income.

The amount included in the consolidated statement of financial position arising from the Group's obligation in respect of its defined benefit plan is as follows:

25. 退休福利計劃(續)

定額福利計劃(續) 兩個年度的淨利息開支計入損益中僱員 福利開支。

重新計量定額福利負債淨額產生的調整 計入其他全面收入。

本集團定額福利計劃責任金額計入綜合 財務狀況表,如下所示:

		2018	2017
		二零一八年	二零一七年
		US\$′000	US\$'000
		千美元	千美元
Present value of funded defined	基金式定額福利責任現值		
benefit obligations		40,566	46,493
Fair value of plan assets	計劃資產公平值	(40,566)	(46,228)
Net liability arising from defined	來自定額福利責任的負債淨額		
benefit obligations		-	265
		~/	

Movements in the present value of the defined benefit obligations in both years were as follows:

兩個年度定額福利責任現值的變動如下:

	2018	2017
	二零一八年	二零一七年
	US\$′000	US\$'000
	千美元	千美元
At beginning of the year 於年初	46,493	47,012
Exchange realignment 匯兑調整	(2,481)	4,264
Interest cost 利息成本	1,083	1,231
Benefits paid 已付福利	(2,105)	(3,943)
Past service cost 過去股份成本	363	-
Actuarial gains 精算收益	(2,787)	(2,071)
At end of the year 於年末	40,566	46,493

For the year ended 31 December 2018 截至二零一八年十二月三十一日止年度

25. RETIREMENT BENEFIT PLANS (Continued)

25. 退休福利計劃(續)

Defined benefit plan (Continued)

Movements in the fair value of the plan assets in both years were as follows:

定額福利計劃(續) 兩個年度計劃資產公平值的變動如下:

2018 二零一八年	2017 二零一七年
二零一八年	─────────────
US\$'000	US\$'000
千美元	千美元
46,228	41,153
(2,479)	3,972
1,086	1,080
(2,965)	3,194
(2,105)	(3,943)
801	772
40,566	46,228
	46,228 (2,479) 1,086 (2,965) (2,105) 801

The fair values of the plan assets at the end of the reporting period for each category are as follows:

於報告期末,各類計劃資產的公平值如 下:

		2018	2017	
		二零一八年	二零一七年	
		US\$'000	US\$'000	
		千美元	千美元	
Cash and cash equivalents	現金及現金等價物	20	105	
Equity investments	股權投資	7,817	8,353	
Diversified growth funds	多元化增長基金	14,495	15,891	
Liability driven investment funds	負債驅動的投資基金	11,963	13,530	
Debt investments	債務投資	4,774	5,126	
Property fund	物業基金	1,497	3,223	
Total	總計	40,566	46,228	

綜合財務報表附註

For the year ended 31 December 2018 截至二零一八年十二月三十一日止年度

25. RETIREMENT BENEFIT PLANS (Continued)

Defined benefit plan (Continued)

The fair values of the above equity and debt investments and property fund are determined based on quoted market prices in active markets.

The actual return on plan assets was an approximate loss of US\$1,879,000 (2017: gain of US\$4,274,000).

Significant actuarial assumptions for the determination of the defined obligation are discount rate, inflation and mortality. The sensitivity analyses below have been determined based on reasonably possible changes of the respective assumptions occurring at the end of the reporting period, while holding all other assumptions constant.

- If the discount rate decreases by 0.25%, the defined benefit obligation would increase by 4.4% (2017: 4.1%).
- If the discount rate increases by 0.25%, the defined benefit obligation would decrease by 4.1% (2017: 3.8%).
- If the inflation rate increases by 0.25%, the defined benefit obligation would increase by 2.5% (2017: 2.5%).
- If the life expectancy increases by one year for both men and women, the defined benefit obligation would increase by 3.7% (2017: 3.3%).

The sensitivity analyses presented above may not be representative of the actual change in the defined benefit obligation as it is unlikely that the change in assumptions would occur in isolation from one another as some of the assumptions may be correlated.

In presenting the above sensitivity analyses, the present value of the defined benefit obligation has been calculated using the projected unit credit method at the end of the reporting period, which is also applied in calculating the defined benefit obligation liability recognised in the consolidated statement of financial position.

The average duration of the defined benefit obligation at 31 December 2018 is 18 years (2017: 16 years).

The contributions expected to be made by the Group to the defined benefit plan during the following 12 months at 31 December 2018 were US\$784,000 (2017: US\$807,000).

25. 退休福利計劃(續)

定額福利計劃(續) 上述股權、債務投資及物業基金的公平 值基於活躍市場的報價釐定。

計劃資產的實際回報約為虧損1,879,000 美元(二零一七年:收益4,274,000美元)。

釐定定額責任所用主要精算假設為貼現 率、通脹率及死亡率。以下敏感度分析 乃基於各假設於報告期末的合理可能變 動,而所有其他假設不變而釐定。

- 如貼現率減少0.25%,則定額福利 責任將增加4.4%(二零一七年: 4.1%)。
- 如貼現率上升0.25%,則定額福利 責任將減少4.1%(二零一七年: 3.8%)。
- 如通脹率上升0.25%,則定額福利 責任將增加2.5%(二零一七年: 2.5%)。
- 如男性及女性預期壽命增加一年, 則定額福利責任將增加3.7%(二零 一七年:3.3%)。

上文呈列的敏感度分析可能並不代表定 額福利責任的實際變動,因為若干假設 可能互相關聯,致使假設不太可能獨立 於其他假設出現變動。

呈列上述敏感度分析時,定額福利責任 的現值已於報告期末採用預計單位給付 成本法計算,計算於綜合財務狀況報表 確認的定額福利責任負債亦採用此方法。

二零一八年十二月三十一日定額福利責 任的平均期限為18年(二零一七年:16 年)。

二零一八年十二月三十一日,本集團預 期於未來12個月向定額福利計劃作出 784,000美元(二零一七年:807,000美 元)供款。

For the year ended 31 December 2018 截至二零一八年十二月三十一日止年度

26. BANK BORROWINGS

26. 銀行借款

		2018 二零一八年 US\$′000 千美元	2017 二零一七年 US\$'000 千美元
Bank borrowings comprise: Bank loans Bank import loans Bank overdrafts	跟行借款包括: 銀行貸款 銀行進口貸款 銀行透支	261,026 170,951 2,435	411,841 114,458 4,025
		434,412	530,324
Analysed as: 3 Secured Unsecured	分析為: 有抵押 無抵押	2,210 432,202	3,171 527,153
		434,412	530,324
The carrying amounts of filoans are repayable: Within one year More than one year but not more than two years More than two years but not more than five years	昔款賬面值應付情況如下: 一年內 一年以上但兩年以內 兩年以上但五年以內		9,000 9,000 14,000
		-	32,000
a repayment on demand clause are	竹帶按要求償還條款的借款 賬面值應付情況如下:		
repayable: Within one year More than one year but not more	一年內 一年以上但兩年以內	352,807	237,055
than two years More than two years but not more than five years	兩年以上但五年以內	52,752 28,853	179,267 82,002
,		434,412	498,324
Less: Amounts due within one year shown under current liabilities	咸:於流動負債下列示的 一年內到期款項	(434,412)	(507,324)
Amounts shown under non-current liabilities 方	於非流動負債下列示的款項	-	23,000

The effective interest rates (which are also equal to contracted interest rates) of the Group's variable-rate borrowings range from 2.03% to 5.13% (2017: 0.66% to 5.00%) per annum.

本集團浮動利率借款的實際年利率(亦等 於訂約利率)介於2.03%至5.13%(二零 一七年:0.66%至5.00%)。

综合財務報表附註

For the year ended 31 December 2018 截至二零一八年十二月三十一日止年度

27. DERIVATIVE FINANCIAL INSTRUMENTS (a) Foreign currency exchange contracts

27. 衍生金融工具 (a) 外匯合約

	2018	2017
	二零一八年	二零一七年
	US\$'000	US\$'000
	千美元	千美元
Derivative financial liabilities 衍生金融負債		
Foreign currency exchange contracts 外匯合約	7,462	-
	/	

The major components of the foreign currency exchange contracts at 31 December 2018 are as follows:

於二零一八年十二月三十一日外匯 合約的主要組成部分如下:

Notional amount	Currency conversion
名義金額	貨幣兑換
17 contracts to sell US\$170,000,000 in total (note)	US\$1:RMB6.4213-RMB6.8990
17份合約合共出售170,000,000美元(附註)	1美元:人民幣6.4213元至人民幣6.8990元

Note: The contracts will mature within 1 year at the end of the reporting period.

During the year ended 31 December 2018, net fair value losses of foreign currency exchange contracts of approximately US\$7,340,000 (2017: nil) were recognised directly in profit or loss.

(b) Call and put options on investment in a subsidiary

Pursuant to a joint venture agreement dated 3 March 2010 made between SL Global Pte. Ltd. ("**SLG**"), a wholly owned subsidiary of the Group, and other non-controlling shareholders of Texwell Global Pte Ltd ("**TWG**"), a non-wholly owned subsidiary of SLG, SLG was granted a call option at nil consideration, giving SLG the right to acquire the remaining 49% equity interest in TWG at a predetermined consideration at any time on and from 30 June 2011.

The other non-controlling shareholders of TWG were granted a put option at nil consideration to dispose of their equity interests in TWG to SLG at a pre-determined consideration on and from 30 June 2015.

截至二零一八年十二月三十一日止 年度,外匯合約的公平值虧損淨額 約7,340,000美元(二零一七年: 零)直接於損益確認。

附註: 合約將於報告期末1年內到期。

(b) 於一間附屬公司投資的認購 及認沽期權

根 據SL Global Pte. Ltd.(「**SLG**」) (本集團的全資附屬公司)與 Texwell Global Pte Ltd(「**TWG**」) (SLG的非全資附屬公司)其他非控 股股東訂立的日期為二零一零年三 月三日的合營協議,SLG以零代價 獲授認購期權,賦予SLG自二零 一一年六月三十日起按預先釐定代 價收購TWG其餘49%股權的權利。

TWG其他非控股股東以零代價獲 授認沽期權,以自二零一五年六月 三十日起按預先釐定代價向SLG出 售其於TWG的股權。 For the year ended 31 December 2018 截至二零一八年十二月三十一日止年度

27. DERIVATIVE FINANCIAL INSTRUMENTS

(Continued)

(b) Call and put options on investment in a subsidiary (Continued)

On 2 March 2017, SLG entered into a share purchase agreement to acquire the remaining 49% equity interest in TWG. Pursuant to the share purchase agreement, SLG and the non-controlling shareholders of TWG agreed to terminate the joint venture agreement, including the call and put options. The derivative financial asset of US\$1,648,000 was derecognised and charged to profit or loss during the year ended 31 December 2017.

28. AMOUNT DUE FROM (TO) AN ASSOCIATE

The amount due from (to) an associate is trade in nature, unsecured, interest-free and repayable on demand.

29. AMOUNTS DUE FROM RELATED COMPANIES

At 31 December 2018 and 2017, the Group had balances with the following related companies:

27. 衍生金融工具(續)

(b) 於一間附屬公司投資的認購 及認沽期權(續) 於二零一七年三月二日,SLG訂立 一項購股協議,以收購TWG餘下 49%股權。根據購股協議,SLG及 TWG的非控股股東同意終止合營 協議,包括認購及認沽期權。截至 二零一七年十二月三十一日止年 度,為數1,648,000美元的衍生金 融資產已予終止確認並於損益內扣 除。

28. 應收(應付)聯營公司款項

應收(應付)聯營公司款項屬貿易性質, 為無抵押、免息及於要求時償還。

29. 應收關聯公司款項

於二零一八年及二零一七年十二月 三十一日,本集團與下列關聯公司之間 有結餘:

		2018 二零一八年 US\$′000 千美元	2017 二零一七年 US\$'000 千美元
Amounts due from related	應收關聯公司款項(附註i)		
companies (note i)			
Fellow subsidiaries	同系附屬公司	518	1,011
Companies controlled by certain	本公司若干董事控制		
directors of the Company (note ii)	的公司(附註ii)	215	217
		733	1,228

Notes:

- Included in the amounts due from related companies, US\$212,000 (2017: US\$705,000) are trade in nature, unsecured, interest-free and repayable on demand. The maximum balances during the current year are US\$1,667,000 (2017: US\$705,000). The remaining balances of US\$521,000 (2017: US\$523,000) are non-trade in nature, unsecured, interest-free and repayable on demand.
- Certain directors of the Company, namely Mr. LO Lok Fung Kenneth, Mrs. LO CHOY Yuk Ching Yvonne and Mr. LO Ching Leung Andrew, have significant influence in these companies.

附註:

(i)

- 計入應收關聯公司款項的212,000美元(二零 一七年:705,000美元)屬貿易性質,為無抵 押、免息及於要求時償還。本年度最高結餘 為1,667,000美元(二零一七年:705,000美 元)。餘額521,000美元(二零一七年: 523,000美元)屬非貿易性質,為無抵押、免 息及於要求時償還。
- (ii) 本公司若干董事(即羅樂風先生、羅蔡玉清女 士及羅正亮先生)於該等公司擁有重大影響 力。

For the year ended 31 December 2018 截至二零一八年十二月三十一日止年度

30. SHARE-BASED PAYMENT TRANSACTIONS

Share Award Scheme B

The Company adopted the share award scheme ("Share Award Scheme B") pursuant to a written resolution passed in April 2017, which approved the Company appointing an independent professional trustee (the "Trustee") to assist with the administration and vesting of the share awards. The purpose of Share Award Scheme B is to incentivise the Group's executives, consultants or officers to contribute to the Group, to retain and motivate skilled and experienced personnel and to incentivise them to strive for the future development of the Group by providing them with the opportunity to own equity in the Company.

Share Award Scheme B is valid and effective for a period of ten years, commencing from the date of the first grant of shares under the scheme. During the year ended 31 December 2017, 13,062,000 shares were granted to 93 persons eligible under Share Award Scheme B. No consideration was paid by the grantees for the grant of the incentive shares. When the selected person has fulfilled the condition of service period specified in Share Award Scheme B, the Trustee shall transfer the relevant incentive shares to that eligible person.

Details of specific categories of share awards are as follows:

30. 以股份為基礎的付款交易 股份獎勵計劃B

本公司根據二零一七年四月通過的一項 書面決議案採納股份獎勵計劃(「股份獎 勵計劃B」),批准本公司委任一名獨立 專業受託人(「受託人」),以協助股份獎 勵的管理和歸屬。股份獎勵計劃B的目 的在於激勵本集團行政人員、顧問或高 級職員為本集團作出貢獻,留住及激勵 熟練、經驗豐富人員及透過向彼等提供 持有本公司股權的機會激勵彼等為本集 團的未來發展努力。

股份獎勵計劃B有效期為十年,自根據 該計劃首次授出股份當日開始。截至二 零一七年十二月三十一日止年度, 13,062,000股股份已授予93名股份獎勵 計劃B下合資格人士。承授人並無就授 出獎勵股份支付代價。當選定人士達到 股份獎勵計劃B所訂明服務期間的條件 時,受讓人將向該合資格人士轉讓相關 獎勵股份。

特定類別股份獎勵的詳情如下:

	Number of shares 股份數目	Date of grant 授出日期	Vesting date 歸屬日期
First tranche	4,754,000	11 October 2017	3 November 2017
第一批		二零一七年十月十一日	二零一七年十一月三日
Second tranche	4,154,000	11 October 2017	3 November 2018
第二批		二零一七年十月十一日	二零一八年十一月三日
Third tranche	4,154,000	11 October 2017	3 November 2019
第三批		二零一七年十月十一日	二零一九年十一月三日

For the year ended 31 December 2018 截至二零一八年十二月三十一日止年度

30. SHARE-BASED PAYMENT TRANSACTIONS

(Continued)

Share Award Scheme B (Continued)

The estimated fair values of the share awards granted at 11 October 2017 amounted to approximately US\$9,864,000.

The following table discloses movements of the share awards held by employees under Share Award Scheme B:

30. 以股份為基礎的付款交易

股份獎勵計劃B(續)

於二零一七年十月十一日授出的股份獎勵的估計公平值約為9,864,000美元。

下表披露僱員根據股份獎勵計劃B所持 股份獎勵的變動:

		Granted at 11.10.2017 於二零一七年 十月十一日	Vested during the year	Outstanding at 31.12.2017 於二零一七年 十二月三十一日	Lapsed during the year	Vested during the year	Outstanding at 31.12.2018 於二零一八年 十二月三十一日
		授出	年內歸屬	尚未行使	年內失效 (Note) (附註)	年內歸屬	- <i>八</i> 二 十 二 二 二 二 二 二 二 二 二 二 二 二 二 二 二 二 二
First tranche	第一批	4,754,000	(4,754,000)	_	_	_	_
Second tranche	第二批	4,154,000	-	4,154,000	(107,500)	(4,046,500)	-
Third tranche	第三批	4,154,000	-	4,154,000	(189,000)	_	3,965,000
		13,062,000	(4,754,000)	8,308,000	(296,500)	(4,046,500)	3,965,000

Note: 10 eligible participants (2017: nil), who were granted share awards ceased to become eligible participants upon termination of employment and those share awards automatically lapsed.

附註: 10名獲授股份獎勵的合資格參與者(二零 一七年:零)已在終止僱傭關係時不再為合資 格參與者,而該等股份獎勵亦已自動失效。

For the year ended 31 December 2018 截至二零一八年十二月三十一日止年度

30. SHARE-BASED PAYMENT TRANSACTIONS

(Continued)

Share Award Scheme B (Continued)

The fair value of the awarded shares was measured at the estimated market price of the Company's shares, adjusted for the restriction on transfer, disposal and sales for a certain period of time. The inputs used in the fair value measurement were as follows:

30. 以股份為基礎的付款交易

股份獎勵計劃B(續)

獎勵股份的公平值按本公司股份的估計 市價計量,並就於若干期間的轉讓、出 售及銷售限制作出調整。公平值計量所 採用的輸入數據如下:

	First tranche 第一批	Second tranche 第二批	Third tranche 第三批
Estimated market price	HK\$7.89	HK\$7.89	HK\$7.89
估計市價	7.89港元	7.89港元	7.89港元
Number of shares	4,754,000	4,154,000	4,154,000
股份數目			
Vesting date	3 November 2017	3 November 2018	3 November 2019
歸屬日期	二零一七年十一月三日	二零一八年十一月三日	二零一九年十一月三日
Total restrictive period	3 years	4 years	5 years
總限制期間	3年	4年	5年
Expected volatility	33.8%	33.9%	34.4%
預期波幅			
Risk-free rate	1.3%	1.4%	1.5%
無風險利率			
Expected dividend yield 預期股息收益率	1.7%	1.7%	1.7%

The risk-free rate is based on the yield of Hong Kong Government Bonds.

Expected volatility was determined by using average daily volatilities of comparable companies with a tenure commensurate with the restrictive period.

The Group recognised the total expense of US\$3,940,000 (2017: US\$4,487,000) for the year ended 31 December 2018 relating to the share awards under Share Award Scheme B granted by the Company.

無風險利率乃基於香港政府債券收益率 作出。

預期波幅採用可資比較公司的平均每日 波幅釐定,年期與受限制期間相等。

本集團於截至二零一八年十二月三十一 日止年度確認與本公司授出的股份獎勵 計劃B下的股份獎勵有關的開支總額 3,940,000美元(二零一七年:4,487,000 美元)。

For the year ended 31 December 2018 截至二零一八年十二月三十一日止年度

31. CAPITAL RISK MANAGEMENT

The Group manages its capital to ensure that entities in the Group will be able to continue as going concerns while maximising the return to the shareholders through the careful management of the debt to equity ratio. The Group's overall strategy remains unchanged from prior years.

The capital structure of the Group consists of net debt, which includes the borrowings disclosed in note 26, less bank balances and cash and equity attributable to owners of the Company, comprising issued share capital, reserves and retained profits.

The directors of the Company review the capital structure on a regular basis.

32. FINANCIAL INSTRUMENTS

32a. Categories of financial instruments

31. 資本風險管理

本集團管理資本,確保本集團實體可持 續經營,同時透過審慎管理淨債務股本 比率為股東創造最大回報。本集團的整 體策略自過往年度起保持不變。

本集團的資本結構由淨債務(包括附註 26披露的借款)、減銀行結餘及現金以及 本公司擁有人應佔權益(包括已發行股 本、儲備及保留溢利)組成。

本公司董事定期檢討資本架構。

32. 金融工具

32a.金融工具類別

		2018 二零一八年 US\$′000 千美元	2017 二零一七年 US\$'000 千美元
Financial assets	金融資產		
Financial assets at amortised cost	按攤銷成本列賬的金融資產	636,277	-
Trade receivables at FVTOCI	按公平值計入其他全面收入		
	的貿易應收款項	10,697	-
Loans and receivables (including cash	貸款及應收款項(包括現金及		
and cash equivalents)	現金等價物)	-	753,368
Financial liabilities	金融負債		
Derivative financial liabilities	衍生金融負債	7,462	-
Financial liabilities at amortised cost	按攤銷成本列賬的金融負債	802,455	860,261

32b. Financial risk management objectives and policies

The Group's major financial instruments include trade, bills and other receivables, trade receivables at FVTOCI, amounts due from an associate/related companies, loan receivables, bank balances and cash, trade, bills and other payables, amount due to an associate, derivative financial instruments and bank borrowings. Details of these financial instruments are disclosed in respective notes. The risks associated with certain of these financial instruments and the policies on how to mitigate these risks are set out below. Management manages and monitors these exposures to ensure appropriate measures are implemented in a timely and effective manner.

32b.財務風險管理目標及政策

本集團的主要金融工具包括貿易應 收款項、應收票據及其他應收款 項公平值計入其他全面收入的 貿易應收款項、應收聯營公司/關 聯公司、項易應付款項、應付款項、 個分款項、應付款項、應付票 項、衍生金融工具以及銀行借 關 、衍生金融工具的詳情 披露於相關的 定。 管理及監控該等風險, 確保及時有效採取恰當措施。

綜合財務報表附註

For the year ended 31 December 2018 截至二零一八年十二月三十一日止年度

32. FINANCIAL INSTRUMENTS (Continued)

32. 金融工具(續)

32b. Financial risk management objectives and policies (Continued)

, Market risk

(i) Currency risk

Several entities in the Group have foreign currency sales and purchases, which expose the Group to significant foreign currency risk.

The carrying amounts of the Group's significant foreign currency denominated monetary assets and monetary liabilities at the reporting date are as follows: **32b.**財務風險管理目標及政策 (續) 市場風險 (i) 貨幣風險

本集團若干實體之買賣以外 匯計值,令本集團面臨重大 外匯風險。

本集團於報告日期以貨幣資 產及貨幣負債計值的重大外 匯賬面值如下:

			ilities \債	Assets 資產		
		2018	2017	2018	2017	
		二零一八年	二零一七年	二零一八年	二零一七年	
		US\$'000	US\$'000	US\$'000	US\$'000	
		千美元	千美元	千美元	千美元	
HK\$	港元	267	465	16,048	19,424	
Renminbi (" RMB ")	人民幣	3	19	21,132	1,289	

The management of the Group monitors foreign exchange exposure and will consider hedging significant foreign exchange exposure should the need arise.

Sensitivity analysis

The Group is mainly exposed to the fluctuations in the HK\$ and the RMB. The foreign currency risk of the HK\$ is not significant as the HK\$ is pegged to the US\$.

本集團管理層監督外匯風險 並於需要對沖重大外匯風險 時將考慮對沖此風險。

敏感度分析

本集團主要面對港元及人民 幣的波動風險。由於港元與 美元掛鈎,故港元的外匯風 險並不重大。

For the year ended 31 December 2018 截至二零一八年十二月三十一日止年度

32. FINANCIAL INSTRUMENTS (Continued)

32b. Financial risk management objectives and policies (Continued)

Market risk (Continued)

(i) Currency risk (Continued)

Sensitivity analysis (Continued)

The following table details the Group's sensitivity to a 5% increase and decrease in the RMB against the US\$. 5% is the sensitivity rate used when reporting foreign currency risk internally to key management personnel and represents management's assessment of the reasonably possible change in foreign exchange rates. The sensitivity analysis includes only outstanding foreign currency denominated monetary items and adjusts their translation at the year end for a 5% change in foreign currency rates. The sensitivity analysis includes bank balances, trade, bills and other receivables and trade, bills and other payables in the RMB which is not the functional currency of the relevant group entities. A positive number below indicates an increase in profit where the US\$ weakens 5% against the RMB. For a 5% strengthening of the US\$ against the RMB, there would be a comparable impact on the Group's posttax profit and the balances below would be negative.

32. 金融工具(續)

32b.財務風險管理目標及政策 (續) 市場風險(續)

(i) 貨幣風險(續)

敏感度分析(續) 下表詳列本集團對人民幣兑 美元升值及貶值5%的敏感 度詳情。5%乃向主要管理人 員內部呈報外幣風險時採用 的敏感度比率,並代表管理 層對外幣匯率可能合理變動 的評估。敏感度分析僅包括 以外幣計值的尚未支付貨幣 項目,並於年終時以外幣匯 率變動5%作匯兑調整。敏感 度分析包括以人民幣(並非相 關集團實體功能貨幣)計值的 銀行結餘、貿易應收款項、 應收票據及其他應收款項以 及貿易應付款項、應付票據 及其他應付款項。下列正數 表示美元兑人民幣貶值5% 時,溢利增加。當美元兑人 民幣升值5%時,會對本集團 除税後溢利產生可比影響, 而以下結餘將為負數。

		2018 二零一八年 US\$′000 千美元	2017 二零一七年 US\$'000 千美元
Post-tax profit	除税後溢利	882	53

综合財務報表附註

For the year ended 31 December 2018 截至二零一八年十二月三十一日止年度

32. FINANCIAL INSTRUMENTS (Continued) 32. 金融工具(續) 32b. Financial risk management objectives and 32b. 財務風險管理目標及政策 **policies** (Continued) (續) Market risk (Continued) 市場風險(續) Currency risk (Continued) (i) (i) **貨幣風險**(續) Sensitivity analysis (Continued) 敏感度分析(續) 就外匯合約(見附註27)而 For the foreign currency exchange contracts (see note 27), the sensitivity analysis was estimated based 言,敏感度分析乃根據於二 on the contracts outstanding at 31 December 2018. If 零一八年十二月三十一日未 the forward exchange rate of the US\$ against the 平倉的合約估計。倘美元兑 RMB changed by 5%, the potential effect on the 人民幣的遠期匯率變動5%, Group's post-tax profit for the year ended 31 對截至二零一八年十二月 December 2018 would have been: 三十一日止年度本集團除税 後溢利的潛在影響如下: 2018 二零一八年 US\$'000 千美元 US\$ strengthens against RMB by 5% 美元兑人民幣升值5% Decrease in the post-tax profit for the year 年度除税後溢利減少 (6, 463)US\$ weakens against RMB by 5% 美元兑人民幣貶值5% Increase in the post-tax profit for the year 年度除税後溢利增加 7,143 No foreign currency exchange contracts were entered 截至二零一八年十二月 into during the year ended 31 December 2018 nor 三十一日止年度概無訂立任 were outstanding at 31 December 2017. 何外匯合約,於二零一十年 十二月三十一日亦無未平倉 外匯合約。

(ii) Interest rate risk

The Group's cash flow interest rate risks relate primarily to variable-rate bank balances and bank borrowings (see notes 21 and 26 for details of these balances and borrowings). It is the Group's policy to keep its bank balances and borrowings at floating rates of interest so as to minimise the interest rate risk. (ii) 利**率風險** 木 生 風 的

本集團的現金流量利率風險 主要涉及浮息銀行結餘及銀 行借款(有關此等結餘及借款 的詳情,請參閱附註21及 26)。本集團的政策是保持其 銀行結餘及借款按浮動利率 計算,以減低利率風險。

For the year ended 31 December 2018 截至二零一八年十二月三十一日止年度

32. 金融工具(續) 32. FINANCIAL INSTRUMENTS (Continued) 32b.財務風險管理目標及政策 32b. Financial risk management objectives and **policies** (Continued) (續) Market risk (Continued) 市場風險(續) Interest rate risk (Continued) (ii) (ii) 利率風險(續) The Group's exposure to interest rates on financial 本集團就金融負債的利率風 liabilities is detailed in the liquidity risk management 險詳述於本附註流動資金風 section of this note. The Group's cash flow interest 險管理一節。本集團現金流 rate risk is mainly concentrated on the fluctuation of 量利率風險主要集中於本集 the Hong Kong Interbank Offered Rate, London 團銀行借款產生的香港銀行 Interbank Offered Rate and Singapore Interbank 同業拆息、倫敦銀行同業拆 Offered Rate arising from the Group's bank 息及新加坡銀行同業拆息的 borrowings. 波動。 Total interest income from financial assets that are 按攤銷成本計量的金融資產 measured at amortised cost is as follows: 利息收入總額如下: 2018 2017 二零一十年 二零一八年 US\$'000 US\$'000 千美元 千美元

Other income	甘仙山之		
Other income	其他收入	4.400	
Financial assets at amortised cost	按攤銷成本列賬的金融資產	4,162	_
Loans and receivables (including	貸款及應收款項(包括		
bank balances and cash)	銀行結餘及現金)	-	644

Interest expense on financial liabilities not measured at FVTPL:

並非按公平值計入損益計量 的金融負債利息開支:

	2018	2017
	二零一八年	二零一七年
	US\$'000	US\$'000
	千美元	千美元
Financial liabilities at amortised cost 按攤銷成本列賬的金融負債	17,859	16,565
	·	

■ CRYSTAL INTERNATIONAL GROUP LIMITED 晶苑國際集團有限公司 =

綜合財務報表附註

For the year ended 31 December 2018 截至二零一八年十二月三十一日止年度

32. FINANCIAL INSTRUMENTS (Continued)

32b. Financial risk management objectives and policies (Continued)

Market risk (Continued)

(ii) Interest rate risk (Continued)

Sensitivity analysis

The sensitivity analysis below has been determined based on the exposure to interest rates for nonderivative instruments at the end of the reporting period. The analysis is prepared assuming these financial instruments outstanding at the end of the respective reporting period were outstanding for the whole year. A 0.5% (2017: 0.5%) increase or decrease in interest rate is used when reporting interest rate risk internally to key management personnel and represents management's assessment of the reasonably possible change in interest rates. The exposure to the interest rate risk for variable-rate bank balances is insignificant and therefore the sensitivity analysis is not presented.

If interest rates had been 0.5% (2017: 0.5%) higher/ lower and all other variables were held constant, the Group's post-tax profit for the year ended 31 December 2018 would decrease/increase by approximately US\$1,499,000 (2017: US\$2,085,000). This is mainly attributable to the Group's exposure to interest rates on its variable-rate bank borrowings.

32. 金融工具(續)

32b.財務風險管理目標及政策 (續)

- 市場風險(續) (ii) 利率風險(續)
 - **小学風殿**(顔 敏感度分析

以下敏感度分析乃基於非衍 生工具於各報告期末所面對 的利率風險而釐定。分析乃 假設於相關報告期末的該定 。分析乃 假行金融工具於整個 定要 管理人員內部呈報同 。當向主殿 時採用0.5%(二零一七年 : 0.5%)的增減幅度,並代 管理層對利率可能合理變 的評估。浮息銀行結餘所承 受的利率風險微不足道,故 並無呈敏感度分析。

倘利率上升/下降0.5%(二 零一七年:0.5%),而所有 其他變量保持不變,本集團 截至二零一八年十二月 三十一日止年度的除税後溢 利將減少/增加約1,499,000 美元(二零一七年:2,085,000 美元)。這主要是由於本集團 因浮息銀行借款而承受利率 風險。 For the year ended 31 December 2018 截至二零一八年十二月三十一日止年度

32. FINANCIAL INSTRUMENTS (Continued)

32b. Financial risk management objectives and policies (Continued)

Credit risk and impairment assessment

At 31 December 2018, the Group's maximum exposure to credit risk, which could cause a financial loss to the Group due to failure to discharge an obligation by the counterparties, arises from the carrying amount of the respective recognised financial assets as stated in the consolidated statement of financial position. The Group does not hold any collateral or other credit enhancements to cover its credit risks associated with its financial assets.

In order to minimise the credit risk, the management of the Group has delegated a team to be responsible for credit approvals and to ensure other monitoring procedures are in place to initiate follow-up action to recover overdue debts. In addition, the Group assesses impairment under the ECL model upon application of IFRS 9 (2017: incurred loss model) on trade balances individually. In this regard, the directors of the Company consider that the Group's credit risk is significantly reduced.

The credit risks on bank balances are limited because the counterparties are banks with high credit ratings assigned by international credit-rating agencies.

The management of the Group considers that the credit risk on amounts due from an associate/related companies is limited because they can closely monitor the repayment of the associate and the related companies.

At 31 December 2018, trade receivables from the five largest customers represent approximately 68.7% (2017: 68.5%) of the Group's total trade receivables.

Other than concentration of credit risk on liquid funds which are deposited with several banks with high credit ratings, the Group does not have any other significant concentration of credit risk. Trade receivables consist of a large number of customers that are spread across diverse geographical areas.

32. 金融工具(續)

32b.財務風險管理目標及政策

信貸風險及減值評估

於二零一八年十二月三十一日,本 集團承受的因交易對手未履行義務 使本集團造成財務損失的最大信用 風險,源自綜合財務狀況表所述相 關已確認金融資產的賬面值。本集 團並無持有任何抵押品或其他信貸 增強措施以補償與其金融資產有關 的信貸風險。

為盡可能減低信用風險,本集團管 理層已指派一個小組負責信用審 批,並制訂其他監察程序,以開展 採取跟進行動收回逾期債務。此 外,本集團於應用國際財務報告準 則第9號後根據預期信貸虧損模式 (二零一七年:已產生虧損模式)個 別對貿易結餘進行減值評估。就 此,本公司董事認為,本集團的信 貸風險已大為減低。

銀行結餘的信貸風險有限,原因是 交易對手為獲國際信貸評級機構授 予高信貸評級的銀行。

本集團管理層認為應收聯營公 司/關聯公司款項的信貸風險有 限,原因彼等可密切監察聯營公司 及關聯公司的還款情況。

於二零一八年十二月三十一日,五 大客戶的貿易應收款項佔本集團貿 易應收款項總額約68.7%(二零 一七年:68.5%)。

除存放於多間高信貸評級銀行的流 動資金信貸風險集中的情況外,本 集團並無任何其他重大信貸風險集 中情況。貿易應收款項包括大批分 佈不同地域的客戶。

綜合財務報表附註

For the year ended 31 December 2018 截至二零一八年十二月三十一日止年度

32. FINANCIAL INSTRUMENTS (Continued) 32b. Financial risk management objectives and

32. 金融工具(續)

(續)

32b.財務風險管理目標及政策

policies (Continued)

Credit risk and impairment assessment (Continued) The Group's internal credit risk grading assessment comprises the following categories: **信貸風險及減值評估**(續) 本集團的內部信貸風險評級評估包 括以下類別:

Category 類別	Description 詳情	Trade receivables 貿易應收款項	Other financial assets 其他金融資產
Performing	The counterparty has a low risk of default	Lifetime ECL	12-month ECL
rononnig	and has no past due amounts	— not credit-impaired	
履約	對手方的違約風險低,並無任何逾期款項	永久預期信貸虧損 一無信貸減值	12個月預期信貸虧損
Doubtful	There has been a significant increase in credit since initial recognition	Lifetime ECL — not credit-impaired	Lifetime ECL — not credit-impaired
呆賬	信貸風險自初步確認以來大幅增加	永久預期信貸虧損 一無信貸減值	永久預期信貸虧損 一無信貸減值
In default	There is evidence indicating that the asset is credit-impaired	Lifetime ECL — credit-impaired	Lifetime ECL — credit-impaired
違約	有證據顯示資產出現信貸減值	永久預期信貸虧損 一 信貸減值	永久預期信貸虧損 — 信貸減值
Write-off	There is evidence indicating that the debtor is in severe financial difficulty and the Group has no realistic prospect of recovery	Amount is written off	Amount is written off
撇銷	有證據顯示債務人有嚴重財政困難, 而本集團預期不大可能收回	撇銷有關金額	撇銷有關金額

The estimated loss rates are determined based on historical observed default rates over the expected lives of the debtors and are adjusted for forward-looking information, including but not limited to the expected growth rate of the industry, that is available without undue cost or effort.

For trade receivables, the Group has applied the simplified approach in IFRS 9 to measure the loss allowance at lifetime ECL. Trade receivables are assessed individually for impairment allowance based on the historical credit losses experience, adjusted for factors that are specific to the debtors, general economic conditions and an assessment of both the current as well as the forecast direction of conditions at the end of the reporting period, including the time value of money where appropriate. 估計虧損率乃根據債務預計年期內 的過往觀察違約率釐定,並就毋須 付出過多成本或努力即可獲得的前 瞻性資料作出調整,包括但不限於 行業預期增長率。

就貿易應收款項而言,本集團應用 國際財務報告準則第9號簡化法按 永久預期信貸虧損計量虧損撥備。 貿易應收款項根據過往信貸虧損記 錄就減值虧損個別評估,並就債務 人特有因素、整體經濟狀況以及對 報告日期當前狀況的評估以及對未 來狀況的預測作出調整,包括金錢 時間價值(如適用)。

For the year ended 31 December 2018 截至二零一八年十二月三十一日止年度

32. FINANCIAL INSTRUMENTS (Continued)

32b. Financial risk management objectives and policies (Continued)

Credit risk and impairment assessment (Continued)

In determining the ECL for trade receivables at FVTOCI, bills and other receivables and loan receivables, the management of the Group has taken into account the historical default experience and forward-looking information, as appropriate, for example, the Group has considered the consistently low historical default rate in connection with payments, and concluded that credit risk inherent in the Group's outstanding trade receivables at FVTOCI, other receivables and loan receivables are insignificant.

32. 金融工具(續)

32b.財務風險管理目標及政策 (續)

信貸風險及減值評估(續) 於釐定按公平值計入其他全面收入 的貿易應收款項、應收票據及其他 應收款項以及應收貸款的預期信貸 虧損時,本集團管理層已考慮過往 違約記錄及前瞻性資料(如適用), 例如本集團已考慮有關付款的過往 違約率一直偏低,並認為本集團按 公平值計入其他全面收入的未償還 貿易應收款項、其他應收款項及應 收貸款的固有信貸風險並不重大。

Groce

2018	Note	Internal credit rating	12-month or Lifetime ECL 12 個月或永久	Gross carrying amount
二零一八年	附註 內音		預期信貸虧損	賬面總值 US\$′000 千美元
Trade receivables 貿易應收款項	19	Performing 履約	Lifetime ECL — not credit-impaired 永久預期信貸虧損 — 無信貸減值	272,711
Trade receivables at FVTOCI 按公平值計入其他全面收入的 貿易應收款項	20	Performing 履約	12m ECL 12個月預期信貸虧損	10,697
Bills and other receivables 應收票據及其他應收款項	19	Performing 履約	12m ECL 12 個月預期信貸虧損	57,972
Loan receivables 應收貸款	17	Performing 履約	12m ECL 12個月預期信貸虧損	2,535
Amounts due from related companies 應收關聯公司款項	29	Performing 履約	12m ECL 12個月預期信貸虧損	733
Bank balances 銀行結餘	21	Performing 履約	12m ECL 12個月預期信貸虧損	302,326

綜合財務報表附註

For the year ended 31 December 2018 截至二零一八年十二月三十一日止年度

32. FINANCIAL INSTRUMENTS (Continued)

32b. Financial risk management objectives and policies (Continued)

Liquidity risk

In the management of the liquidity risk, the Group monitors and maintains a level of cash and cash equivalents deemed adequate by the management to finance the Group's operations and mitigate the effects of fluctuations in cash flows. Management monitors the utilisation of bank borrowings and ensures compliance with loan covenants.

The Group relies on bank borrowings as significant sources of liquidity, details of which are set out in note 26.

The following table details the Group's remaining contractual maturity for its non-derivative financial liabilities. The table has been drawn up based on the undiscounted cash flows of financial liabilities based on the earliest date on which the Group can be required to pay. Specifically, bank loans with a repayment on demand clause are included in the earliest time band regardless of the probability of the banks not choosing to exercise their rights within one year after the end of the reporting period. The maturity analysis for other non-derivative financial liabilities is based on the scheduled repayment dates.

The table includes both interest and principal cash flows. To the extent that interest flows are floating rate, the undiscounted amount is derived from the interest rate curve at the end of the reporting period.

32. 金融工具(續)

32b.財務風險管理目標及政策

流動資金風險

管理流動資金風險時,本集團監察 並維持管理層認為足以應付本集團 經營所需的現金及現金等價物,並 減輕現金流波動的影響。管理層監 察銀行借款的使用及確保遵守貸款 契約。

本集團依賴銀行借款作為流動資金的重要來源,詳情載於附註26。

下表詳列本集團非衍生金融負債的 餘下合約到期情況。該表乃根據本 集團可能被要求支付的最早日期, 按金融負債的未貼現現金流量計 算。尤其是,具有按要求還款條款 的銀行貸款均計入最早時間段,不 論銀行是否可能選擇於報告期末後 一年內行使其權利。其他非衍生金 融負債的到期日分析乃基於預定還 款日期。

該表包括利息及本金現金流量。倘 利息流量為浮動利率,則未貼現金 額為源自於報告期末的利率曲線。

For the year ended 31 December 2018 截至二零一八年十二月三十一日止年度

32. FINANCIAL INSTRUMENTS (Continued)

32b. Financial risk management objectives and

policies (Continued)

Liquidity risk (Continued)

In addition, the following table details the Group's liquidity analysis for its derivative financial instruments. The table has been drawn up based on the undiscounted contractual net cash (inflows) and outflows of derivative instruments that settle on a net basis. The liquidity analysis for the Group's derivative financial instruments is prepared based on the contractual maturities as the management considers that the contractual maturities are essential for an understanding of the timing of the cash flows of derivatives.

2018

32. 金融工具(續)

32b.財務風險管理目標及政策

流動資金風險(續)

此外,下表詳述本集團有關衍生金 融工具的流動資金分析。下表乃根 據以淨額基準結算的衍生工具未貼 現合約現金(流入)及流出淨額編 製。本集團衍生金融工具的流動資 金分析乃根據合約到期日編制,原 因為管理層認為合約到期日對理解 衍生工具現金流量的時間安排而言 屬必要。

二零一八年

		Weighted average effective interest rate 加權平均 實際利率 % %	On demand or less than 1 month 按要求或 少於1個月 US\$'000 千美元	2-3 months 2至3個月 US\$'000 千美元	4 months to 1 year 4個月 至1年 US\$*000 千美元	Over 1 year 年超過1年 US\$*000 千美元	Total undiscounted cash flows 未貼現現金 流量總額 US\$*000 千美元	Carrying amount at 31.12.2018 於二零一八年 十二月三十一日 的賬面值 US\$'000 千美元
Non-derivative	非衍生金融負債							
financial liabilities								
Trade, bills and other	貿易應付款項、應付票據 及其他應付款項		200 540	CD 000	20 504	4.416	004 400	204 420
payables Amount due to	反共他應刊款項 應付聯營公司款項	-	269,546	63,880	26,594	4,410	364,436	364,436
an associate	悲 〒宮ム り 永 呉		3,607		_	_	3,607	3,607
Bank borrowings	銀行借款		5,007				5,007	5,007
— variable rate	一浮動利率	3.6	434,412	-	-	-	434,412	434,412
			707,565	63,880	26,594	4,416	802,455	802,455
Derivatives-net	衍生工具 - 淨額結算							
settlement								
Foreign currency	外匯合約							
exchange contracts		-	661	1,312	5,489	-	7,462	7,462

綜合財務報表附註

For the year ended 31 December 2018 截至二零一八年十二月三十一日止年度

32. FINANCIAL INSTRUMENTS (Continued)

policies (Continued)

2017

Liquidity risk (Continued)

32b.Financial risk management objectives and

32. 金融工具(續)

32b.財務風險管理目標及政策 (續) 流動資金風險(續)

於二零一七年

		Weighted average effective interest rate	On demand or less than 1 month	2–3 months	4 months to 1 year	Over 1 year	Total undiscounted cash flows	Carrying amount at 31.12.2017 於二零一十年
		加權平均	按要求或				未貼現現金	十二月三十一日
		實際利率	少於1個月	2至3個月	4個月至1年	超過1年	流量總額	的賬面值
		%	US\$'000	US\$'000	US\$'000	US\$'000	US\$'000	US\$'000
		%	千美元	千美元	千美元	千美元	千美元	千美元
Non-derivative financial liabilities	非衍生金融負債							
Trade, bills and other	貿易應付款項、應付票據及							
payables	其他應付款項	-	171,735	103,407	45,862	8,933	329,937	329,937
Bank borrowings	銀行借款							
— variable rate	一浮動利率	3.0	498,324	4,518	4,590	24,994	532,426	530,324
			670,059	107,925	50,452	33,927	862,363	860,261

Bank loans with a repayment on demand clause are included in the "on demand or less than 1 month" time band in the above maturity analysis. The aggregate undiscounted principal amounts of these bank loans amounted to approximately US\$434,412,000 at 31 December 2018 (2017: US\$498,324,000). Taking into account the Group's financial position, the directors of the Company do not believe that it is probable that the banks will exercise their discretionary rights to demand immediate repayment. The directors of the Company believe that such bank loans will be repaid after the end of the reporting period in accordance with the scheduled repayment dates set out in the loan agreements, details of which are set out in the table below. 具有按要求還款條款的銀行貸款計 入上述到期日分析「按要求或少於 1個月」時間段。於二零一八年 十二月三十一日,該等銀行貸款的 未貼現本金總額約為434,412,000 美元(二零一七年:498,324,000美 元)。經考慮本集團的財務狀況, 本公司董事認為銀行不可能行使其 要求立即還款的酌情權利。本公司 董事認為,該等銀行貸款將根據貸 款協議所載預定還款日期於報告期 末後償還,詳情載於下表。

For the year ended 31 December 2018 截至二零一八年十二月三十一日止年度

32. FINANCIAL INSTRUMENTS (Continued)

32b. Financial risk management objectives and

policies (Continued)

Liquidity risk (Continued)

32. 金融工具(續)

32b.財務風險管理目標及政策 (續) 流動資金風險(續)

		Maturity Analysis-Bank borrowings with a repayment on demand clause based on scheduled repayments 到期日分析 一 按計劃還款期劃分的具有按要求還款條款的銀行借款									
		On demand					Total				
		or less than 1 month 按要求或	1–3 months	3 months to 1 year	1–2 years	2–5 years	undiscounted cash outflow 未貼現現金	Carrying amount			
		少於1個月 US\$'000 千美元	1至3個月 US\$′000 千美元	3個月至1年 US\$′000 千美元	1至2年 US\$′000 千美元	2至5年 US\$′000 千美元	流出總額 US\$′000	賬面值 US\$′000 千美元			
2018	二零一八年	63,171	73,630	151,460	106,579	53,016	447,856	434,412			
2017	二零一七年	12,841	62,851	165,224	187,845	91,158	519,919	498,324			

The amounts included above for variable interest rate instruments within the non-derivative financial liabilities are subject to change if changes in variable interest rates differ from those estimates of interest rates determined at the end of the reporting period. 倘浮動利率與該等於報告期末釐定 的估計利率出現差異,上述非衍生 金融負債的浮動利率工具將會有 變。

綜合財務報表附註

For the year ended 31 December 2018 截至二零一八年十二月三十一日止年度

32. FINANCIAL INSTRUMENTS (Continued)

32c. Fair value measurements of financial instruments

This note provides information about how the Group determines fair values of financial assets and financial liabilities.

 Fair values of the Group's financial assets and financial liabilities that are measured at fair value on a recurring basis

Some of the Group's financial assets and financial liabilities are measured at fair value at the end of the reporting period. The following table gives information about how the fair values of these financial assets and financial liabilities are determined (in particular, the valuation techniques and key inputs used).

32. 金融工具(續)

32c. 金融工具的公平值計量

本附註提供有關本集團如何釐定金融資產及金融負債公平值的資料。

(i) 按持續基準以公平值計量的 本集團金融資產及金融負債 公平值

> 於報告期末,本集團部分金 融資產及金融負債按公平值 計量。下表提供該等金融資 產及金融負債如何釐定公平 值的資料(尤其是所採用估值 技術及主要輸入數據)。

ANNUAL REPORT 年度報告 2018

		Fair value hierarchy at 31 December 2018 於二零一八年十二月三十一日 的公平值層級		Fair value hierarchy at 31 December 2017 於二零一七年十二月三十一日 的公平值層級		Valuation	
		Level 2	Total	Level 2	Total	techniques and key inputs 估值技術及	
		第二層級 US\$′000 千美元	總計 US\$′000 千美元	第二層級 US\$′000 千美元	總計 US\$'000 千美元	主要輸入數據	
Financial assets Trade receivables at FVTOCI	金融資產 按公平值計入其他全面收入 的貿易應收款項	10,697	10,697	-	_	note (a) 附註 (a)	
Financial liabilities 金融負債 Foreign currency exchange 分類為衍生金融負債的 contracts classified as derivative 外匯合約 financial liabilities		7,462	7,462	-	_	note (b) 附註 (b)	
Notes:		·		附註:			
(a) Discounted cash flow. Future cash flows are estimated bas on a rate under factoring arrangements.				(a)		。未來現金流量 F排項下利率估	
(b) Discounted cash flow. Future cash flows are estimated based on forward exchange rates and contracted forward rates, discounted at a rate that reflects the credit risk of various counterparties.					乃根據遠期匯	。未來現金流量 率及訂約遠期匯 豆映各交易對手 率貼現。	
There were no transfers both years.	during		兩個 或轉是		2層級轉入		

NOTES TO THE CONSOLIDATED FINANCIAL STATEMENTS 综合財務報表附註

For the year ended 31 December 2018 截至二零一八年十二月三十一日止年度

32. FINANCIAL INSTRUMENTS (Continued)

32c. Fair value measurements of financial

instruments (Continued)

(ii) For the fair values of financial assets and financial liabilities that are not measured at fair value on a recurring basis, the directors of the Company consider that the carrying amounts of financial assets and financial liabilities recognised in the consolidated financial statements approximate their fair values.

33. CAPITAL COMMITMENTS

At the end of the reporting period, the Group had capital commitments as follows:

32. 金融工具(續)

32c. 金融工具的公平值計量(續)

 (ii) 就非按持續基準以公平值計 量的金融資產及金融負債公 平值,本公司董事認為,於 綜合財務報表確認的金融資 產及金融負債的賬面值與其 公平值相若。

33. 資本承擔

於報告期末,本集團有以下資本承擔:

		2018 二零一八年 US\$'000 千美元	2017 二零一七年 US\$'000 千美元
Contracted for but not provided for in the consolidated financial statements in relation to the acquisition of property, plant and equipment	於綜合財務報表中就收購物業、 廠房及設備已訂約但未撥備	61,525	52,647

34. OPERATING LEASE COMMITMENTS

34. 經營租賃承擔

		2018 二零一八年 US\$′000 千美元	2017 二零一七年 US\$'000 千美元
The Group as lessee	本集團作為承租人		
Lease payments paid under operating leases during the year in respect of:	年內就以下各項根據經營租賃 支付的租賃付款:		
Land and buildings	土地及樓宇	13,998	12,503
Plant and machinery	廠房及機器	1,030	919
		15,028	13,422

NOTES TO THE CONSOLIDATED FINANCIAL STATEMENTS

綜合財務報表附註

For the year ended 31 December 2018 截至二零一八年十二月三十一日止年度

34. OPERATING LEASE COMMITMENTS (Continued)

34. 經營租賃承擔(續)

At the end of the reporting period, the Group had outstanding commitments for future minimum lease payments under noncancellable operating leases which would fall due as follows: 於報告期末,本集團不可撤銷經營租賃 下未來最低租賃付款的尚未履行承擔按 以下期限到期:

		2018	2017
		二零一八年	二零一七年
		US\$′000	US\$'000
		千美元	千美元
Land and buildings	土地及樓宇		
-	工地反接于 ————————————————————————————————————	10.220	10.005
— Within one year		10,238	10,985
— In the second to fifth year inclusive	一 第二年至第五年		
	(包括首尾兩年)	16,295	15,641
— Over five years	一超過五年	148	3,374
		26,681	30,000
Plant and machinery	廠房及機器		
— Within one year	— 一年內	648	598
— In the second to fifth year inclusive	一 第二年至第五年		
	(包括首尾兩年)	53	820
		701	1,418
		27,382	31,418
		· · · · · · · · · · · · · · · · · · ·	

Operating lease payments represent rentals payable by the Group for certain of its land and buildings, office properties and machinery. Leases are negotiated for a term of 1 to 30 years and rentals are fixed for a term of 1 to 30 years.

經營租賃付款指本集團就其若干土地及 樓宇、辦公室物業及機器應付的租金。 租約按年期一至三十年議定,而租金乃 按一至三十年的年期釐訂。 NOTES TO THE CONSOLIDATED FINANCIAL STATEMENTS

綜合財務報表附註

For the year ended 31 December 2018 截至二零一八年十二月三十一日止年度

35. PLEDGE OF ASSETS

At the end of the reporting period, the Group had the following assets pledged to banks as securities for general banking facilities granted to the Group:

35. 資產抵押

於報告期末,本集團將以下資產抵押予 銀行,以取得本集團獲授的一般銀行融 資:

		2018 二零一八年 US\$′000 千美元	2017 二零一七年 US\$'000 千美元
Property, plant and equipment (note 11) Inventories (note 18) Trade receivables (note 19)	物業、廠房及設備(附註11) 存貨(附註18) 貿易應收款項(附註19)	10,303 5,374 30,037	12,835 8,100 31,781
		45,714	52,716

36. RELATED PARTY TRANSACTIONS

36. 關聯方交易 (a) 關聯方交易

(a) Related party transactions

During the year, the Group entered into transactions with the following related parties:

年內本集	團已訂立以	下關聯方交
易:		

		千美元
entals paid 付租金	1,830	1,841
anagement fee received	264	513
ubcontracting income	2,402	199
quipment leasing expenses	500	25
urchase of materials	15,366	6,671
aims received 收索償	94	589
entals paid	1,294	1,205
付租金 andling fee received 收手續費	32	20
	付租金 anagement fee received 收管理費 bcontracting income 包收入 uipment leasing expenses 備租賃開支 inchase of materials 買材料 aims received 收索償 entals paid 付租金 indling fee received	付租金 anagement fee received 264 收管理費 bcontracting income 2,402 包收入 uipment leasing expenses 500 備租賃開支 rchase of materials 15,366 買材料 aims received 94 收索償 entals paid 1,294 付租金 andling fee received 32

Note: Certain directors of the Company, namely Mr. LO Lok Fung Kenneth, Mrs. LO CHOY Yuk Ching Yvonne and Mr. LO Ching Leung Andrew, have significant influence in these companies. 附註:本公司若干董事(即羅樂風先生、羅 蔡玉清女士及羅正亮先生)對該等公 司有重大影響力。 NOTES TO THE CONSOLIDATED FINANCIAL STATEMENTS

综合財務報表附註

For the year ended 31 December 2018 截至二零一八年十二月三十一日止年度

36. RELATED PARTY TRANSACTIONS (Continued)

36. 關聯方交易(續)

(b) Emoluments of key management personnel The emoluments of directors, who are also the key management personnel, during the year were as follows: (b) 主要管理人員的酬金 年內同時身為主要管理人員的董事 的酬金如下:

		201	2017
		二零一八	年 二零一七年
		US\$'00	US\$'000
		千美	元 千美元
Short-term benefits	短期福利	5,07	9 6,556
Post-employment benefits	離職後福利	9	96
		5,17	6 ,652

The emoluments of directors are recommended to the Board of Directors by the remuneration committee having regard to the performance of each individual and comparable market statistics.

(c) Balances with related companies

The Group's outstanding balances with related companies at 31 December 2018 and 2017 are set out in aggregate in the consolidated statement of financial position and the corresponding note thereto.

(d) Commitments with a fellow subsidiary and related parties

Subsidiaries of the Company entered into several noncancellable operating lease arrangements as lessees with a fellow subsidiary and companies controlled by certain directors of the Company with lease terms of three years. The total amount of rental expenses for the year is included in note 36(a). At 31 December 2018, the Group expects the total rental expenses to the fellow subsidiary and related parties under these non-cancellable operating lease arrangements within one year and in the second to fifth year to be approximately US\$2,206,000 and US\$17,000 (2017: US\$3,132,000 and US\$2,228,000), respectively. 董事酬金由薪酬委員會經考慮個人 表現及可資比較市場統計數據後向 董事會作出建議。

- (c) 與關聯公司的結餘 於二零一八年及二零一七年十二月 三十一日,本集團與關聯公司的未 清償結餘合計載入綜合財務狀況表 及相關附註。
- (d) 與同系附屬公司及關聯方的 承擔

本公司附屬公司(作為承租人)與同 系附屬公司及本公司若干董事控股 的公司訂立幾項不可撤銷經營租賃 安排,租期為三年。年內租金開支 總額載於附註36(a)。於二零一八 年十二月三十一日,本集團預期根 據該等於一年內及第二年至第五年 到期的不可撤銷經營租賃安排向同 系附屬公司及關聯方支付的租金開 支總額分別約為2,206,000美元及 17,000美元〔二零一七年: 3,132,000美元及2,228,000美元〕。

NOTES TO THE CONSOLIDATED FINANCIAL STATEMENTS 综合財務報表附註

For the year ended 31 December 2018 截至二零一八年十二月三十一日止年度

36. RELATED PARTY TRANSACTIONS (Continued)

(e) Licence agreement entered into with the ultimate holding company

The Group has entered into a licence agreement on 20 March 2017 with the ultimate holding company (the "**Licence Agreement**"), pursuant to which the ultimate holding company has agreed to grant to the Group a licence to use certain trademarks and domain names in connection with the business and operations in various territories for three years commencing 1 January 2017 and, where applicable, to use and/or to refer to the trademark used on the front and back covers of the prospectus issued by the Company. The Group paid the ultimate holding company the sum of HK\$1.00 as consideration.

37. RECONCILIATION OF LIABILITIES ARISING FROM FINANCING ACTIVITIES

The table below details changes in the Group's liabilities arising from financing activities, including both cash and non-cash changes. Liabilities arising from financing activities are those for which cash flows were, or future cash flows will be, classified in the Group's consolidated statement of cash flows as cash flows from financing activities.

36. 關聯方交易(續)

(e) 與最終控股公司訂立的許可 協議

於二零一七年三月二十日,本集團 與最終控股公司訂立許可協議(「許 可協議」),據此,最終控股公司已 同意授權准許本集團就不同地區的 業務及經營使用若干商標及域名, 自二零一七年一月一日起為期三 年,以及(倘適用)使用及/或提述 本公司所刊發招股章程封面及封底 使用的商標。本集團已向最終控股 公司支付1.00港元作為代價。

37. 融資活動所產生負債的對 賬

下表載列本集團因融資活動所產生負債 的變動詳情,包括現金及非現金變動。 融資活動所產生負債為就已或將分類至 本集團綜合現金流量表融資活動所得現 金流量的現金流量或未來現金流量而產 生的負債。

		At 1 January 2018	Financing cash flows	Other changes (note i)	At 31 December 2018
		於二零一八年	融資	其他變動	於二零一八年
		一月一日	現金流量	(附註i)	十二月三十一日
		US\$'000	US\$'000	US\$'000	US\$'000
		千美元	千美元	千美元	千美元
(note ii)	銀行借款(附註ii)	526,299	(112,361)	18,039	431,977

NOTES TO THE CONSOLIDATED FINANCIAL STATEMENTS 综合財務報表附註

For the year ended 31 December 2018 截至二零一八年十二月三十一日止年度

37. RECONCILIATION OF LIABILITIES ARISING FROM FINANCING ACTIVITIES (Continued)

37. 融資活動所產生負債的對 賬(續)

185

			At		Other	At
			1 January	Financing	changes	31 December
			2017	cash flows	(note i)	2017
			於二零一七年	融資	其他變動	於二零一七年
			一月一日	現金流量	(附註i)	十二月三十一日
			US\$'000	US\$'000	US\$'000	US\$'000
			千美元	千美元	千美元	千美元
Amo	unt due to ultimate holding	應付最終控股公司款項				
CO	mpany		118,632	(118,632)	-	_
Amo	unts due to related companies	應付關聯公司款項	152	(152)	-	_
Bank	s borrowings (note ii)	銀行借款(附註ii)	472,136	41,632	12,531	526,299
			590,920	(77,152)	12,531	526,299
Note	s:			附註:		
(i)	Other changes include the ef finance costs recognised for ba	fect of foreign exchange rate nk borrowings.	changes and	(i) 其他變動包已確認融資		影響及就銀行借款
(ii)	flows from bank borrowings	oans, bank import and export loa s comprise the net amount c ent of bank borrowings and intere	nt of new bank 銀行借款現金流量包括新籌銀行借款淨額及		籌銀行借款淨額及	

For the year ended 31 December 2018 截至二零一八年十二月三十一日止年度

38. PARTICULARS OF THE PRINCIPAL SUBSIDIARIES

The following table lists the principal subsidiaries of the Company which, in the opinion of the directors of the Company, principally affected the results or net assets of the Group. To give details of other subsidiaries would, in the opinion of the directors, result in particulars of excessive length.

Diago of

38. 主要附屬公司詳情

下表載列本公司董事認為對本集團業績 或資產淨值產生主要影響的本公司主要 附屬公司。董事認為,載列其他附屬公 司詳情會導致篇幅過於冗長。

Name of subsidiary 附屬公司名稱	Place of incorporation/ operation 註冊成立/營運地點	Issued and paid capital 已發行及繳付股本				Principal activities 主要業務	
			2018 二零一) Directly 直接	八年 Indirectly 間接	2017 二零一七年 Directly 直接	Indirectly 間接	
			%	%	%	%	
Crystal Apparel Limited 晶苑時裝有限公司	Hong Kong 香港	HK\$2,000,000 2,000,000港元	-	100	-	100	Trading of garments 服裝貿易
Crystal Martin Apparel Bangladesh Limited	Bangladesh 孟加拉	Bangladesh Taka 267,950,127 267,950,127 孟加拉塔卡	-	100	-	100	Manufacture of garments 服裝製造
Crystal Knitters Limited 晶苑織造廠有限公司	Hong Kong 香港	HK\$7,502,000 7,502,000港元	100	-	100	-	Provision of corporate services 提供企業服務
Crystal Martin Ceylon (Private) Limited	Sri Lanka 斯里蘭卡	Sri Lanka Rupee 1,792,466,900 1,792,466,900 斯里蘭卡盧比	-	100	-	100	Manufacture of garments 服裝製造
Crystal Martin (Cambodia) Limited	Cambodia 柬埔寨	US\$8,226,000 8,226,000美元	-	100	-	100	Manufacture of garments 服裝製造
Crystal Martin (Hong Kong) Limited 晶苑馬田 (香港)有限公司	Hong Kong 香港	HK\$1,970,497 1,970,497港元	-	100	-	100	Trading of garments 服裝貿易
Crystal Martin International Limited	The U.K.	Great British Pound	-	100	-	100	Trading of garments
	英國	100 100英鎊					服裝貿易
Crystal Martin Intimate	Macau	Macau Pataca	-	`100	-	100	Trading of garments
(Macao Commercial Offshore) Limited 晶苑馬田內衣(澳門離岸商業服務)有限公司	澳門	(" MOP ") 100,000 100,000澳門元					服裝貿易
Crystal Sweater Limited 晶苑工業有限公司	Hong Kong 香港	HK\$5,000,000 5,000,000港元	-	100	-	100	Trading of garments 服裝貿易

NOTES TO THE CONSOLIDATED FINANCIAL STATEMENTS 综合財務報表附註

For the year ended 31 December 2018 截至二零一八年十二月三十一日止年度

38. PARTICULARS OF THE PRINCIPAL SUBSIDIARIES (Continued)

38. 主要附屬公司詳情(續)

187

Name of subsidiary 附屬公司名稱	Place of incorporation/ operation 註冊成立/營運地點	lssued and paid capital 已發行及繳付股本	Proportion of nominal value of issued share/ registered capital held by the Company 本公司所持已發行股份/註冊資本面值比例			e/	Principal activities 主要業務
			2018 二零一, Directly 直接 %	-	2017 二零一七年 Directly 直接 %	E Indirectly 間接 %	
Crystal Elegance Industrial Limited (formerly known as Elegance Industrial Company Limited)	Hong Kong	HK\$1,500,020	-	100	-	100	Trading of garments
晶苑益力堅實業有限公司 (前稱益力堅實業有限公司)	香港	1,500,020港元					服裝貿易
Elegance (Macao Commercial Offshore) Limited	Macau	MOP100,000	-	100	-	100	Trading of garments
益力堅(澳門離岸商業服務)有限公司	澳門	100,000澳門元					服裝貿易
Regent Garment Factory Limited	Vietnam 越南	US\$26,000,000 26,000,000美元	-	100	-	100	Manufacture of garments 服裝製造
Seiko Sweater (Macao Commercial Offshore) Limited	Macau	MOP100,000	-	100	-	100	Trading of garments
晶工毛衫(澳門離岸商業服務)有限公司	澳門	100,000澳門元					服裝貿易
Crystal SL Global Pte. Ltd. (formerly known as SL Global Pte. Ltd.)	Singapore	Singapore dollars 6.052.605	-	100	-	100	Trading of garments
(前補引 known as all clobal rite. Etd.) Crystal SL Global Pte. Ltd. (前稱SL Global Pte. Ltd.)	新加坡	6,052,605新加坡元					服裝貿易
東莞晶苑毛織製衣有限公司*	The PRC 中國	HK\$436,320,000 436,320,000港元	-	100	-	100	Manufacture of garments 服裝製造

* The company is registered in the form of wholly foreign owned enterprise.

公司以外商獨資企業形式註冊。

None of the subsidiaries has issued any debt security at the end of the year or at any time during the year. 於年末或年內任何時間該等附屬公司概 無發行任何債務證券。

39. STATEMENT OF FINANCIAL POSITION OF THE 39. 本公司財務狀況表 COMPANY

		2018 二零一八年 US\$'000 千美元	2017 二零一七年 US\$'000 千美元
ASSETS	資產		
Non-current asset	非流動資產		
Investments in subsidiaries	於附屬公司的投資	58,242	58,242
Current assets	流動資產		
Other receivables	其他應收款項	45	40
Amounts due from subsidiaries	應收附屬公司款項	498,249	569,341
Bank balances and cash	銀行結餘及現金	15,789	18,156
		514,083	587,537
Total assets	資產總值	572,325	645,779
EQUITY AND LIABILITIES	權益及負債		
Capital and reserves	資本及儲備		
Share capital	員 平 反	3,654	3,654
Reserves (note 40)	储備(附註40)	568,457	637,598
Total equity	權益總額	572,111	641,252
			- ,
Current liability	流動負債		
Other payables	其他應付款項	214	4,527
Total equity and liabilities	權益及負債總額	572,325	645,779

NOTES TO THE CONSOLIDATED FINANCIAL STATEMENTS 綜合財務報表附註

189

For the year ended 31 December 2018 截至二零一八年十二月三十一日止年度

40. RESERVES OF THE COMPANY

40. 本公司儲備

		Share premium 股份溢價 US\$'000 千美元	Capital reserve 資本儲備 US\$′000 千美元	Share award reserve 股份獎勵準備金 US\$'000 千美元	Retained profits 保留溢利 US\$'000 千美元	Total 總計 US\$′000 千美元
At 1 January 2017	於二零一七年一月一日	-	9,903	-	93,558	103,461
Profit and total comprehensive	年內溢利及全面收入總額					
income for the year		-	-	-	101,010	101,010
Shares repurchased and cancelled	已購回及已註銷股份	-	-	-	12	12
Issue of shares pursuant to	根據重整面值發行股份					
re-denomination		_	-	-	(2,954)	(2,954)
Issue of shares on Global Offering, including exercise of over-allotment	於全球發售時發行股份, 包括行使超額配股權					
option (net of listing expenses)	(扣除上市開支)	496.111	_	_	_	496,111
Issue of shares in connection with	就股份獎勵計劃B發行股份	,				
Share Award Scheme B		(17)	_	_	_	(17)
Recognition of equity-settled	確認以權益結算以股份	()				()
share-based payment expense	為基礎的付款開支	_	_	4,487	_	4,487
Vesting of shares in connection with	與股份獎勵計劃B有關的			1,107		1,107
Share Award Scheme B	股份歸屬	3,714	_	(3,714)	_	_
Dividend paid	已付股息	-	_	(0,714)	(64,512)	(64,512)
					(04,012)	(04,012)
At 31 December 2017	於二零一七年十二月三十一日	499,808	9,903	773	127,114	637,598
Loss and total comprehensive	年內虧損及全面開支總額		,			
expense for the year		_	-	_	(14,003)	(14,003)
Recognition of equity-settled	確認以權益結算以股份				(**)••••	(**)••••)
share-based payment expense	為基礎的付款開支	_	_	3,940	_	3,940
Vesting of shares in connection with	與股份獎勵計劃B有關的			0,010		0,010
Share Award Scheme B	股份歸屬	3,042	_	(3,042)	_	_
Dividend paid	已付股息	0,0-12 -	-	(0,012)	(59,078)	(59,078)
	יטיאורדי				(00,070)	(00,070)
At 31 December 2018	於二零一八年十二月三十一日	502,850	9,903	1,671	54,033	568,457

FINANCIAL SUMMARY 財務概要

RESULTS

A summary of the results and the assets and liabilities of the Group for the last five financial years, as extracted from the audited consolidated financial statements and the Company's prospectus dated 23 October 2017 is set out below: 下文載列本集團過去五個財政年度的業績以及 資產及負債概要乃摘錄自經審核綜合財務報表 及本公司日期為二零一七年十月二十三日的招 股章程:

業績

Year ended 31 December

截至十二月三十一日止年度 2015 2016 2017 2018 2014 二零一四年 二零一五 年二零一六年 二零一七年 二零一八年 US\$'000 US\$'000 US\$'000 US\$'000 US\$'000 千美元 千美元 千美元 千美元 千美元 收益 1,700,714 1,688,458 1,763,392 2,177,994 2,495,966 Revenue Profit before tax 除税前溢利 96,969 79,859 144.780 174,371 170,000 Income tax expense 所得税開支 (15, 166)(11, 574)(21, 128)(25, 854)(20,808)Profit for the year 年內溢利 81,803 68,285 123,652 148,517 149,192 以下人士應佔: Attributable to: Owners of the Company 本公司擁有人 81.803 68.285 123.652 148,429 149,192 Non-controlling interests 非控股權益 88

ASSETS AND LIABILITIES

資產及負債

123,652

148,517

149,192

68,285

		At 31 December 於十二月三十一日						
		2014	2015	2016	2017	2018		
		二零一四年	二零一五年	二零一六年	二零一七年	二零一八年		
		US\$'000	US\$'000	US\$'000	US\$'000	US\$′000		
		千美元	千美元	千美元	千美元	千美元		
Total assets	資產總值	1,232,093	1,073,864	1,360,823	1,821,725	1,839,952		
Total liabilities	負債總額	(692,225)	(541,904)	(1,052,594)	(910,957)	(853,513)		
Total equity	權益總額	539,868	531,960	308,229	910,768	986,439		
Attributable to:	以下人士應佔:							
Owners of the Company	本公司擁有人	539,868	531,960	305,558	910,768	986,439		
Non-controlling interests	非控股權益	-	_	2,671	_	-		
		539,868	531,960	308,229	910,768	986,439		
						·		

81,803

■CRYSTAL INTERNATIONAL GROUP LIMITED 晶苑國際集團有限公司 ■ ●



晶苑國際集團有限公司* CRYSTAL INTERNATIONAL GROUP LIMITED

