Hong Kong Exchanges and Clearing Limited and The Stock Exchange of Hong Kong Limited take no responsibility for the contents of this announcement, make no representation as to its accuracy or completeness and expressly disclaim any liability whatsoever for any loss howsoever arising from or in reliance upon the whole or any part of the contents of this announcement.



# Hutchison Telecommunications Hong Kong Holdings Limited 和記電訊香港控股有限公司

(Incorporated in the Cayman Islands with limited liability)
(Stock Code: 215)

### **UNAUDITED RESULTS FOR THE SIX MONTHS ENDED 30 JUNE 2018**

### **HIGHLIGHTS**

	For the	For the	1H 2018
	six months ended	six months ended	vs
	30 June 2018	30 June 2017	1H 2017
	HK\$ million	HK\$ million	Change
Revenue	4,021	3,117	+29%
Service revenue	1,843	1,944	-5%
Hardware revenue	2,178	1,173	+86%
EBITDA	601	644	-7%
EBIT	195	215	-9%
Profit attributable to shareholders from continuing operations	198	112	+77%
Earnings per share from continuing operations (in HK cents)	4.11	2.32	+77%
Interim dividend per share (in HK cents)	3.10	3.90	-21%

- Revenue increased 29% to HK\$4,021 million, mainly as a result of increase in hardware revenue.
- EBITDA decreased 7% to HK\$601 million. The decrease was mainly as a result of lower local service margin in a competitive environment. This was partially offset by lower overall operating expenses with capitalisation of certain variable costs, after adoption of the IFRS 15 accounting standard<sup>(1)</sup> from the beginning of 2018.
- Profit attributable to shareholders from continuing operations increased 77% to HK\$198 million mainly because of the above mentioned reasons together with savings in fixed assets depreciation expense following an accelerated depreciation exercise in 2017 plus higher interest income from cash proceeds in October 2017, subsequent to disposal of the fixed-line business.
- Earnings per share from continuing operations was 4.11 HK cents.
- Interim dividend per share is 3.10 HK cents.

Note 1: The Group has adopted IFRS 15 Revenue from Contracts with Customers from 1 January 2018 which resulted in changes in accounting policies. In previous reporting periods, the incremental costs of obtaining telecommunications service contracts were recognised in the consolidated income statement when incurred. Under IFRS 15, certain of these incremental costs are required to be capitalised as an asset when incurred, and amortised over the contract period. Please refer to Note 4 of this announcement for further details.

### **CHAIRMAN'S STATEMENT**

Hutchison Telecommunications Hong Kong Holdings Limited ("the Company") and its subsidiaries (together referred to as "the Group") reported financial results for the first half of 2018 after operating in a competitive mobile market. The Group focuses on developing innovative products and services to meet ever-changing market needs, while constantly enhancing the overall customer experience and stimulating service revenue growth.

### **Results**

Revenue increased 29% to HK\$4,021 million for the first half of 2018 from HK\$3,117 million in the first half of 2017. Profit attributable to shareholders from continuing operations for the first half of 2018 amounted to HK\$198 million, an improvement of 77% compared with HK\$112 million in the first half of 2017.

Basic earnings per share from continuing operations for the first half of 2018 was 4.11 HK cents, compared with 2.32 HK cents for the first half of 2017.

### Dividend

The Board has declared payment of an interim dividend of 3.10 HK cents (30 June 2017: 3.90 HK cents) per share for the first half of 2018, payable on Monday, 3 September 2018 to shareholders whose names appear on the Register of Members of the Company at the close of business on Thursday, 23 August 2018, being the record date for determining shareholders' entitlement to the interim dividend. The Board expects total full-year dividend payout to be equivalent to 75% of annual profit attributable to shareholders.

The Board decided not to declare any special dividend for the present, and will continue to evaluate opportunities to utilise cash proceeds from disposal of the fixed-line business in order to enhance shareholder value. If no such opportunity is identified, a special dividend will be considered by the Board for the year ending 31 December 2018.

### **Business review**

Revenue for the first half of 2018 was HK\$4,021 million, a 29% increase compared with HK\$3,117 million for the first half of 2017. The increase was mainly attributable to an 86% increase in hardware revenue to HK\$2,178 million for the first half of 2018 from HK\$1,173 million for the first half of 2017. This was the result of greater demand for the latest smartphones rolling over from the last quarter of 2017.

Service revenue for the first half of 2018 was HK\$1,843 million, a decrease of 5% compared with HK\$1,944 million in the first half of 2017. The decrease was mainly due to a 7% drop in local service revenue and a 16% drop in Macau roaming service revenue, partially offset by a 9% increase in Hong Kong roaming service revenue. The strategy of developing leisure roaming services was well executed and has produced encouraging results since the second quarter of 2017. Roaming revenue amounted to 19% of service revenue for the first half of 2018. Net customer service margin was stablised at 91%.

EBITDA for the first half of 2018 was HK\$601 million, a 7% decrease compared with HK\$644 million in the first half of 2017. The decrease was mainly the result of lower local service margin as mentioned earlier, partially offset by lower overall operating expenses with capitalisation of certain variable costs, following adoption of the IFRS 15 accounting standard from the beginning of 2018. Service EBITDA margin for the first half of 2018 was maintained at approximately 31%.

EBIT for the first half of 2018 was HK\$195 million, a 9% decrease compared with HK\$215 million in the first half of 2017, mainly the result of above-mentioned reasons plus additional amortisation of capitalised variable costs after adoption of the IFRS 15 accounting standard. This was partially offset by saving in fixed assets depreciation expense following an accelerated depreciation exercise in 2017.

As of 30 June 2018, the total number of customers being served in Hong Kong and Macau was approximately 3.4 million (31 December 2017: approximately 3.3 million), with growth mainly came from the Hong Kong market. Postpaid customers accounted for 44% (31 December 2017: 45%) of the total customers. Monthly churn rate of postpaid customers was kept at 1.2% during the first half of 2018 (1H 2017: 1.2%), while blended postpaid gross ARPU decreased 4% to HK\$222 for the first half of 2018 from HK\$232 in the first half of 2017. This was a result of fierce market competition in local data tariff packages.

### Outlook

The telecommunications industry is navigating a period of change and complexity brought about by the imminent arrival of new 5G era. The industry is therefore focusing on identifying and capitalising on new service and revenue opportunities, while boosting efficiency. It is against this backdrop that the Group has embarked on a journey of digital transformation to streamline and automate internal processes and IT – all with the overarching aim of preparing the Group for the new 5G era.

Despite the fierce market competition, the Group is well placed to enhance every aspect of its mobile business. Continued collaboration with carriers within the CKHH Group, along with IoT and big data solution vendors, content providers and top-tier global and regional operators, will help create yet more revenue opportunities and higher returns for shareholders. Proceeds from disposal of the fixed-line business places the Group in a strong financial position to pursue expansion and investment opportunities that promise to enhance shareholder value.

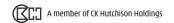
With effect from 1 August 2018, Mr Woo Chiu Man, Cliff, the Company Chief Executive Officer, will take up the post of President Director at PT. Hutchison 3 Indonesia, a mobile telecommunications subsidiary of CKHH. Mr Koo Sing Fai will be appointed as Chief Executive Officer of the Company as replacement. The Board would like to express its appreciation to Mr Woo for his contributions to the Group over the years and extend a warm welcome to Mr Koo.

On behalf of the Group, I would like to thank the Board and all staff members for their dedication, professionalism and contributions.

### **FOK Kin Ning, Canning**

Chairman


Hong Kong, 25 July 2018



### MANAGEMENT DISCUSSION AND ANALYSIS

### **Business Highlights**

	For the	For the	
	six months ended	six months ended	Favourable/
	30 June 2018	30 June 2017	(unfavourable)
	HK\$ million	HK\$ million	Change
Revenue	4,021	3,117	+29%
		,	-5%
- Net customer service revenue	1,843	1,944	
- Local service revenue	1,494	1,615	-7%
- Roaming service revenue	349	329	+6%
- Hardware revenue	2,178	1,173	+86%
- Bundled sales revenue	339	339	-
- Standalone handset sales revenue	1,839	834	+121%
Net customer service margin	1,681	1,815	-7%
Net customer service margin %	91%	93%	-2% points
Standalone handset sales margin	22	17	+29%
Total CACs	(412)	(468)	+12%
Less: Bundled sales revenue	<u>339</u>	<u>339</u>	-
Total CACs (net of handset revenue)	(73)	(129)	+43%
Operating expenses and staff costs	(1,065)	(1,090)	+2%
Operating expenses and staff costs as	63%	60%	-3% points
a % of net customer service margin	33,0	3370	ογο ροππο
EBITDA	601	644	-7%
Service EBITDA	579	627	-8%
Service EBITDA margin %	31%	32%	-1% point
Depreciation and amortisation	(381)	(407)	+6%
25p. 25ianon and amornoanon	(001)	(101)	. 370
EBIT	195	215	-9%
Service EBIT	173	198	-13%
0.0557	, <u> </u>		
CAPEX	(282)	(197)	-43%
EBITDA less CAPEX	319	447	-29%

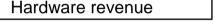


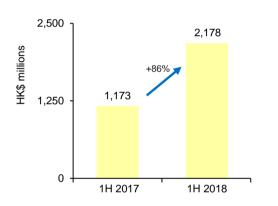
Revenue for the first half of 2018 was HK\$4,021 million, a 29% increase compared with HK\$3,117 million for the same period in 2017. This was attributable to higher hardware revenue generated bv greater demand for smartphones rolling over from the last quarter of 2017. Service revenue for the first half of 2018 was HK\$1,843 million, a 5% decrease compared with HK\$1,944 million in the first half of the previous year. Local service revenue for the first half of 2018 recorded a decrease of 7% at a time of intense market competition. Roaming revenue rallied in the first half of 2018 and improved 6% compared with that of the first half of 2017, following launch of innovative roaming packages during the period.

Hardware revenue for the first half of 2018 was HK\$2,178 million, an increase of 86% from HK\$1,173 million in the first half of 2017, resulting from greater demand for the latest smartphones rolling over from the last quarter of 2017.

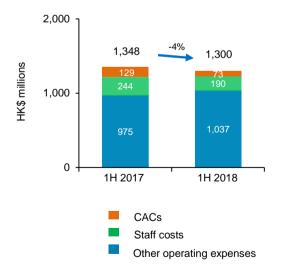
Total CACs, staff costs and other operating expenses for the first half of 2018 amounted to HK\$1,300 million, a decrease of 4% from HK\$1,348 million in the first half of 2017. The decrease was mainly a result of capitalisation of certain variable costs after adoption of IFRS 15 as well as continued efficiency enhancement and stringent expenditure control.

# Service revenue 2,500 1,944 -5% 1,843 1,250 1H 2017 1H 2018



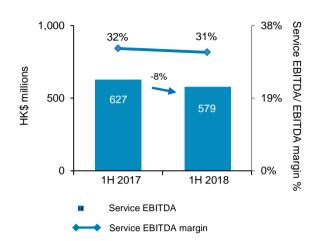


### Key cost items



Service EBITDA for the first half of 2018 was HK\$579 million, an 8% decrease compared with HK\$627 million for the same period in 2017. This reflected keen market competition in local data tariff packages. Service EBITDA margin was 31%.





Depreciation and amortisation for the first half of 2018 amounted to HK\$381 million compared with HK\$407 million in the first half of 2017. This decrease was mainly the result of savings of HK\$137 million from depreciation of mobile fixed assets after an accelerated depreciation exercise involving certain 2G and 3G fixed assets in 2017, partially offset by additional amortisation charges of capitalised variable costs after adoption of the IFRS 15 accounting standard.

EBIT for the first half of 2018 was HK\$195 million, 9% lower than the HK\$215 million reported for the first half of 2017.

### **Key performance indicators**

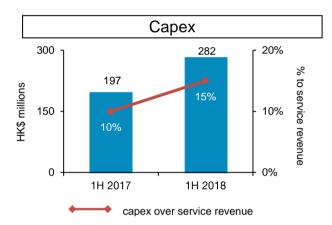
	For the six months ended 30 June 2018	For the six months ended 30 June 2017	Favourable/ (unfavourable) Change
Number of postpaid customers ('000)	1,499	1,486	+1%
Number of prepaid customers ('000)	<u>1,915</u>	<u>1,782</u>	+7%
Total customers ('000)	3,414	3,268	+4%
Postpaid customers to the total customer base (%)	44%	45%	-1% point
Postpaid customers' contribution to the net customer service revenue (%)	91%	91%	-
Monthly churn rate of postpaid customers (%)	1.2%	1.2%	-
Postpaid gross ARPU (HK\$)	222	232	-4%
Postpaid net ARPU (HK\$)	188	198	-5%
Postpaid net AMPU (HK\$)	172	184	-7%

As of 30 June 2018, the total number of customers being served in Hong Kong and Macau was approximately 3.4 million (31 December 2017: approximately 3.3 million), with growth mainly came from the Hong Kong market. Postpaid customers accounted for 44% (31 December 2017: 45%) of the total customers. Monthly churn rate of postpaid customers was kept at 1.2% during the first half of 2018 (1H 2017: 1.2%), while blended postpaid gross ARPU decreased 4% to HK\$222 for the first half of 2018 from HK\$232 in the first half of 2017. This was a result of fierce market competition in local data tariff packages.

### Net interest and other finance income

Net interest and other finance income amounted to HK\$79 million for the first half of 2018 compared with expenses of HK\$37 million for the same period in 2017. The increase in net interest and other finance income was the result of interest income generated from the cash proceeds subsequent to disposal of the fixed-line business together with savings from interest and other finance costs after repayment of bank borrowings in early 2018. As of 30 June 2018, the Group recorded a net cash position of HK\$9,491 million.

### Capital expenditure



Summary of spectrum investment as of 30 June 2018					
Spectrum band	Bandwidth	Year of expiry			
Hong Kong					
900 MHz	10 MHz	2026			
900 MHz	16.6 MHz	2020			
1800 MHz	23.2 MHz	2021			
2100 MHz	29.6 MHz	2031			
2300 MHz	30 MHz	2027			
2600 MHz	30 MHz*	2024			
2600 MHz	10 MHz*	2028			
Macau					
900 MHz	15.6 MHz	2023			
1800 MHz	28.8 MHz	2023			
2100 MHz	10 MHz	2023			

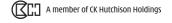
<sup>\*</sup> Shared under 50/50 joint venture - Genius Brand Limited

Capital expenditure on property, plant and equipment for the first half of 2018 amounted to HK\$282 million (1H 2017: HK\$197 million), focusing on long-term investment in quality enhancement and capacity expansion on our advanced 4.5G mobile network. Expenditure during the first half of 2018 accounted for 15% (1H 2017: 10%) of service revenue. The Group scrutinises capital expenditure carefully to ensure all spending is revenue driven.

## CONDENSED CONSOLIDATED INCOME STATEMENT FOR THE SIX MONTHS ENDED 30 JUNE 2018

	Note	Unaudited 2018 HK\$ millions	(Restated) (Note 2) Unaudited 2017 HK\$ millions
Continuing operations Revenue Cost of inventories sold Staff costs Expensed customer acquisition and retention costs Depreciation and amortisation Other operating expenses	5	4,021 (2,156) (190) (73) (381) (1,037)	3,117 (1,156) (244) (129) (407) (975)
Interest and other finance income Interest and other finance costs Share of result of a joint venture	7 7	184 89 (10) (2)	206 15 (52) (3)
Profit before taxation Taxation	8	261 (42)	166 (35)
Profit for the period from continuing operations		219	131
<b>Discontinued operations</b> Profit for the period from discontinued operations	9	<u>-</u>	212
Profit for the period		219 <del></del>	343 ———
Attributable to: Shareholders of the Company Non-controlling interests		198 21 ———————————————————————————————————	324 19 ———————————————————————————————————
Profit attributable to shareholders of the Company arises from: Continuing operations Discontinued operations		198 	112 212
Earnings per share attributable to shareholders of the Company (expressed in HK cents per share):		<u>198</u>	324
- Basic earnings per share arises from Continuing operations Discontinued operations	10	4.11	2.32
- Diluted earnings per share arises from Continuing operations Discontinued operations	10	4.11	2.32 4.40
		4.11 ———	6.72

Details of interim dividend payable to shareholders of the Company are set out in Note 11.



# CONDENSED CONSOLIDATED STATEMENT OF COMPREHENSIVE INCOME FOR THE SIX MONTHS ENDED 30 JUNE 2018

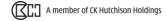
		(Restated) (Note 2)
	Unaudited	Unaudited
	2018	2017
	HK\$ millions	HK\$ millions
Profit for the period	219	343
Other comprehensive income Item that may be reclassified subsequently to income statement in subsequent periods:		
- Currency translation differences	-	1
Total comprehensive income for the period, net of tax	219	344
Total comprehensive income attributable to:		
Shareholders of the Company	198	325
Non-controlling interests	21	19
	219 ====	344
Toal comprehensive income attributable to shareholders of the Company arises from:		
Continuing operations	198	112
Discontinued operations	-	213
	198	325

# CONDENSED CONSOLIDATED STATEMENT OF FINANCIAL POSITION AT 30 JUNE 2018

		Unaudited 30 June	Audited 31 December
	Note	2018	2017
ASSETS		HK\$ millions	HK\$ millions
Non-current assets			
Property, plant and equipment Goodwill		2,134	2,017
Telecommunications licences		2,155 2,416	2,155 2,542
Customer acquisition and retention costs		141	2,542
Contract assets		186	_
Other non-current assets		251	214
Deferred tax assets		276	338
Investment in a joint venture		421	434
Total non-current assets		7,980	7,700
Current assets			
Cash and cash equivalents	12	9,491	13,717
Trade receivables and other current assets	13	535	950
Contract assets Inventories		221	-
liventones		104	125
Total current assets		10,351	14,792
Current liabilities			
Borrowings Trade and other payables	14	- 1,774	3,900 2,304
Contract liabilities	14	136	2,304
Current income tax liabilities		7	3
Total current liabilities		1,917	6,207
Non-current liabilities			
Other non-current liabilities		332	330
Total non-current liabilities		332	330
Net assets		16,082	15,955
CAPITAL AND RESERVES			
Share capital		1,205	1,205
Reserves		14,714	14,639
Total shareholders' funds		15,919	15,844
Non-controlling interests		163	111
Total equity		16,082	15,955

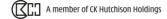
# CONDENSED CONSOLIDATED STATEMENT OF CHANGES IN EQUITY FOR THE SIX MONTHS ENDED 30 JUNE 2018

					Unaudited				
			Attributable to	shareholders of the	e Company				
	Share capital HK\$ millions	Share premium HK\$ millions	Retained earnings HK\$ millions	Cumulative translation adjustments HK\$ millions	Pension reserve HK\$ millions	Other reserves HK\$ millions	Total HK\$ millions	Non-controlling interests HK\$ millions	Total equity HK\$ millions
At 1 January 2018, previously reported Changes in accounting policies	1,205	11,185	3,310	2	138	4	15,844	111	15,955
(Note 4)	-	-	96	=	=	-	96	31	127
At 1 January 2018, restated	1,205	11,185	3,406	2	138	4	15,940	142	16,082
Profit for the period Dividend relating to 2017 paid in	-	-	198	-	-	-	198	21	219
2018 (Note 11)	-	-	(219)	-	-		(219)	<del>-</del>	(219)
At 30 June 2018	1,205	11,185	3,385	2	138	4	15,919	163	16,082



# CONDENSED CONSOLIDATED STATEMENT OF CHANGES IN EQUITY (CONTINUED) FOR THE SIX MONTHS ENDED 30 JUNE 2018

					Unaudited				
		Attributable to shareholders of the Company							
	Share capital HK\$ millions	Share premium HK\$ millions	Accumulated losses HK\$ millions	Cumulative translation adjustments HK\$ millions	Pension reserve HK\$ millions	Other reserves HK\$ millions	Total HK\$ millions	Non-controlling interests HK\$ millions	Total equity HK\$ millions
At 1 January 2017	1,205	11,185	(886)	(13)	28	(41)	11,478	583	12,061
Profit for the period Other comprehensive income		-	324		-		324	19	343
Currency translation differences	<del>-</del>			1	<del>-</del>		1		1
Total comprehensive income, net of tax	-	<u>-</u>	324	1	<u>-</u>	-	325	19 	344
Dividend relating to 2016 paid in 2017 (Note 11)	-	-	(332)	-	<u>-</u>	-	(332)	-	(332)
Dividend paid to non-controlling interests	-	-	<del>-</del>	-	-	-	-	(61)	(61)
At 30 June 2017	1,205	11,185	(894)	(12)	28	(41)	11,471	541	12,012



# CONDENSED CONSOLIDATED STATEMENT OF CASH FLOWS FOR THE SIX MONTHS ENDED 30 JUNE 2018

	Note	Unaudited 2018 HK\$ millions	Unaudited 2017 HK\$ millions
Cash flows from operating activities Cash generated from operations Interest and other finance costs paid Tax paid		147 (4) 	1,098 (87) (2)
Net cash generated from operating activities		143	1,009
Cash flows from investing activities Purchases of property, plant and equipment Additions to other non-current assets Interest received Loan to a joint venture		(282) - 74 (42)	(424) (1) - (46)
Net cash used in investing activities		(250)	(471)
Cash flows from financing activities Proceeds from borrowings Repayment of borrowings Repayment of loan from a fellow subsidiary Dividend paid to the shareholders of the Company Dividend paid to non-controlling interests	11	(3,900) - (219)	800 (400) (543) (332) (61)
Net cash used in financing activities		(4,119)	(536)
(Decrease)/increase in cash and cash equivalents Cash and cash equivalents at 1 January		(4,226) 13,717	2 357
Cash and cash equivalents at 30 June		9,491	359

### **NOTES**

### 1 General Information

Hutchison Telecommunications Hong Kong Holdings Limited was incorporated in the Cayman Islands on 3 August 2007 as a company with limited liability. Its registered office address is P.O. Box 31119, Grand Pavilion, Hibiscus Way, 802 West Bay Road, Grand Cayman, KY1-1205 Cayman Islands.

The Group used to be engaged in mobile and fixed-line businesses. After the disposal of its fixed-line business in October 2017, the Group is now principally engaged in the mobile business in Hong Kong and Macau. The shares of the Company are listed on the Main Board of the Stock Exchange.

These unaudited condensed consolidated interim financial statements are presented in Hong Kong dollars, unless otherwise stated. These interim financial statements were approved for issuance by the Board on 25 July 2018.

### 2 Basis of Preparation

These interim financial statements for the six months ended 30 June 2018 have been prepared in accordance with International Accounting Standard 34 "Interim financial reporting". These interim financial statements should be read in conjunction with the annual financial statements for the year ended 31 December 2017, which have been prepared in accordance with International Financial Reporting Standards.

These interim financial statements have been prepared under the historical cost convention and on a going concern basis.

On 3 October 2017, the Group completed its disposal of the entire interests in subsidiaries which operate the fixed-line business to Asia Cube Global Communications Limited, a company wholly-owned by a fund managed by I Squared Capital. Since then, the Group is principally engaged in the mobile business in Hong Kong and Macau. These interim financial statements and the comparative figures have been prepared to reflect the results of the discontinued operations separately.

### 3 Significant Accounting Policies

The accounting policies applied and methods of computation used in the preparation of these interim financial statements are consistent with those used in 2017 annual financial statements, except for the adoption of new or revised standards, amendments and interpretations which are relevant to the operations of the Group and mandatory for annual periods beginning 1 January 2018. Save as disclosed in Note 4, the effect of the adoption of other new or revised standards, amendments and interpretations was not material to the results of operations or financial position of the Group.

### 4 Changes in Accounting Policies

This note discloses the new accounting policies that have been applied from 1 January 2018, where they are different to those applied in prior periods, and also explains the impact of the adoption of IFRS 9 *Financial Instruments* and IFRS 15 *Revenue from Contracts with Customers* on the Group's interim financial statements.

### (a) IFRS 9 Financial Instruments

IFRS 9 replaces the provisions of IAS 39 that relate to the recognition, classification and measurement of financial assets and financial liabilities, derecognition of financial instruments, impairment of financial assets and hedge accounting.

The adoption of IFRS 9 from 1 January 2018 does not have material impact to the Group, except for the methodology of impairment of financial assets. The new accounting policies in relation to impairment of financial assets are set out in below.

### Impairment of financial assets

The Group has three types of financial assets that are subject to IFRS 9's new expected credit loss model:

- trade receivables from the provision of mobile telecommunications services and from the provision of bundled transactions under contract (Note 4(b)(iii));
- contract assets relating to bundled transactions under contract (Note 4(b)(v));
   and
- other financial assets at amortised cost.

The Group is required to revise its impairment methodology under IFRS 9 for each of these classes of assets. The provision for doubtful debts for these financial assets is based on assumptions about risk of default and expected loss rates. The Group uses judgement in making these assumptions and selecting inputs to the impairment calculation, based on the Group's past history, existing market conditions as well as forward looking estimates at the end of each reporting period.

While cash and cash equivalents are also subject to the impairment requirements of IFRS 9, the identified impairment loss was immaterial.

### (i) Trade receivables and contract assets

The Group applies the IFRS 9 simplified approach to measuring expected credit losses which uses a lifetime expected provision for doubtful debts for all trade receivables and contract assets.

To measure the expected credit losses, trade receivables have been grouped based on shared credit risk characteristics and the days past due. The Group considers the lifetime expected loss for contract assets relating to unbilled bundled transactions under contract to be substantially the same as the trade receivables.

### (a) IFRS 9 Financial Instruments (Continued)

### (ii) Other financial assets at amortised cost

Other financial assets at amortised cost include loan to a joint venture and other receivables. Applying the expected credit risk model resulted in immaterial impact on the provision for doubtful debts for these financial assets.

### (b) IFRS 15 Revenue from Contracts with Customers

The Group has adopted IFRS 15 from 1 January 2018 which resulted in changes in accounting policies. In accordance with the transition provisions in IFRS 15, the Group has adopted the modified retrospective approach for transition to the new revenue standard. Under this transition approach, (i) comparative information for prior periods is not restated; (ii) the date of the initial application of IFRS 15 is the first day of the annual reporting period in which the Group first applies the requirement of IFRS 15, i.e. 1 January 2018; (iii) the Group recognises the cumulative effect of initial application of IFRS 15 as an adjustment to the opening balance of retained profit (or other component of equity, as appropriate) in the year of adoption, i.e. as at 1 January 2018; and (iv) the Group elects to apply the new standard only to contracts that are not completed contracts at 1 January 2018.

### Accounting policies

### (i) Sales of services

The Group provides mobile telecommunications and other service to customers. Revenue is recognised in the accounting period in which the services are rendered.

The credit period granted by the Group to customers generally ranges from 14 to 45 days, or a longer period for corporate or carrier customers based on the individual commercial terms.

### (ii) Sales of hardware

The Group sells telecommunications hardware to customers. Revenue is recognised upon delivery of hardware to customers and the payment is due immediately.

(iii) Bundled transactions under contracts comprising provision of mobile telecommunications services and sale of a handset device

The amount of revenue recognised for each performance obligation is determined by considering the standalone selling prices or estimated fair values of each of the services element and handset device element provided within the bundled contracts.

- (b) IFRS 15 Revenue from Contracts with Customers (Continued)
  - (iv) Customer acquisition and retention costs eligible for capitalisation

The incremental costs of obtaining telecommunications service contracts are those costs that would not have been incurred if the contract had not been obtained. These incremental costs are required to be capitalised as an asset when incurred, and amortised on a straight-line basis in the consolidated income statement over the minimum enforceable contractual period.

Acquisition costs related to contracts with durations less than one year are expensed as incurred.

In previous reporting periods, incremental costs of obtaining telecommunications services contracts were recognised in the consolidated income statement as incurred.

### (v) Contract assets

Contract assets relating to bundled transaction under contracts are recognised when the Group has performed the service or transferred the hardware to the customer before the customer pays consideration or before payment is due.

### (vi) Contract liabilities

The Group recognises contract liabilities when a customer pays consideration, or the Group has a right to an amount of consideration that is unconditional, before the Group performs a service or transfers a hardware to the customer.

### (c) Impact of adoption to the interim financial statements

The following tables illustrate the amount by each financial statements line items affected in current period by the application of IFRS 15 as compared to IAS 18 and IAS 11 that were previously in effect before the adoption of IFRS 15 as follows:

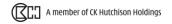
	Six months ended 30 June 2018				
Condensed Consolidated Income Statement	Reported under current accounting policies HK\$ millions	Effect of IFRS 15 HK\$ millions	Balance without the adoption of IFRS 15 HK\$ millions		
Revenue	4,021	_	4,021		
Cost of inventories sold Staff costs	(2,156) (190)	(29)	(2,156) (219)		
Expensed customer acquisition and retention costs	(73)	(51)	(124)		
Depreciation and amortisation Other operating expenses	(381) (1,037)	`90´ 	(291) (1,037)		
	184	10	194		
Interest and other finance income Interest and other finance costs Share of result of a joint venture	89 (10) (2)	- - -	89 (10) (2)		
Profit before taxation Taxation	261 (42)	10 (2)	271 (44)		
Profit for the period	219	8	227		
Attributable to:					
Shareholders of the Company Non-controlling interests	198 21	6 2	204 23		
	219	8	227		

### (c) Impact of adoption to the interim financial statements (Continued)

		At 30 June 2018	
	Reported under		Balance
	current		without the
	accounting	Effect under	adoption of
Condensed Consolidated Statement of	policies	IFRS 15	IFRS 15
Financial Position	HK\$ millions	HK\$ millions	HK\$ millions
i manolar i conton	THAT THINGING	TITQ TIMIONS	TITO TIMOTIO
ASSETS			
Non-current assets			
Property, plant and equipment	2,134	-	2,134
Goodwill	2,155	-	2,155
Telecommunications licences	2,416	_	2,416
Customer acquisition and retention costs	141	(141)	_,
Contract assets	186	(186)	-
Other non-current assets	251	(100)	251
Deferred tax assets	276	22	298
Investment in a joint venture	421	22	421
investment in a joint venture	42 I ———		421
Total non-current assets	7,980	(305)	7,675
Current assets			
Cash and cash equivalents	9,491	=	9,491
Trade receivables and other current assets	535	407	942
Contract assets	221	(221)	-
Inventories	104	-	104
Total current assets	10,351	186	10,537
Current liabilities			
Trade and other payables	1,774	136	1,910
Contract liabilities	136	(136)	-
Current income tax liabilities	7	-	7
	<u> </u>		
Total current liabilities	1,917	-	1,917
Non-current liabilities			
Other non-current liabilities	332	-	332
Total non-current liabilities	332		332
Total Hon-current habilities			
	<u></u>	<u></u>	<del></del>
Net assets	16,082	(119)	15,963
CAPITAL AND RESERVES			
Share capital	1,205	-	1,205
Reserves	14,714	(90)	14,624
Total shareholders' funds	15,919	(90)	15,829
Non-controlling interests	163	(29)	134
Total amuitu	40.000	(440)	45.000
Total equity	16,082	(119)	15,963

### (c) Impact of adoption to the interim financial statements (Continued)

	31 December		
	2017		
	As previously	Effect under	1 January
Condensed Consolidated Statement of	reported	IFRS 15	2018
Financial Position	HK\$ millions	HK\$ millions	HK\$ millions
ASSETS			
Non-current assets			
Property, plant and equipment	2,017	_	2,017
Goodwill	2,155	_	2,155
Telecommunications licences	2,542	_	2,542
Customer acquisition and retention costs	_, -	151	151
Contract assets	<u>-</u>	157	157
Other non-current assets	214	-	214
Deferred tax assets	338	(24)	314
Investment in a joint venture	434	(24)	434
investment in a joint venture			
Total non-current assets	7,700	284	7,984
Total Holl Galloni abboto			
Current assets			
Cash and cash equivalents	13,717	_	13,717
Trade receivables and other current assets	950	(337)	613
Contract assets	-	180	180
Inventories	125	-	125
Total current assets	14,792	(157)	14,635
Current liabilities			
Borrowings	3,900	-	3,900
Trade and other payables	2,304	(162)	2,142
Contract liabilities	-	162	162
Current income tax liabilities	3	-	3
Total current liabilities	6,207	-	6,207
Non-current liabilities			
Other non-current liabilities	330	_	330
Total non-current liabilities	330	-	330
Net assets	15,955	127	16,082
	, =======		
CAPITAL AND RESERVES			
Share capital	1,205	-	1,205
Reserves	14,639	96	14,735
Total shareholders' funds	15,844	96	15,940
	•		, -
Non-controlling interests	111	31	142
-			
Total equity	15,955	127	16,082



### 5 Revenue

Revenue comprises revenues from provision of mobile telecommunications and other service as well as sales of telecommunications hardware. An analysis of revenue is as follows:

Tollows.	Six months e	nded 30 June (Restated)
	2018	2017
	HK\$ millions	HK\$ millions
Mobile telecommunications and other service	1,843	1,944
Telecommunications hardware	2,178	1,173
	4,021	3,117
	<del></del>	
Timing of revenue recognition:		
Over time	1,843	1,944
At a point in time	2,178	1,173
	4,021	3,117

### 6 Segment Information

No segmental information for the six months ended 30 June 2018 is presented as the Group's revenue and operation results for the period were generated solely from its mobile business. The Group's chief operating decision maker reviews the consolidated profit before taxation of the Group for the purposes of resource allocation and performance assessment.

### 7 Interest and Other Finance Income/(Costs), Net

	Six months e	ended 30 June (Restated)
	2018	2017
	HK\$ millions	HK\$ millions
Interest and other finance income: Bank interest income	79	
Interest income from a joint venture	79 10	- 8
Interest and other finance income from	.0	· ·
discontinued operations	-	7
	<del></del>	15
Interest and other finance costs:		
Bank loans	(1)	(35)
Notional non-cash interest accretion (a)	(6)	(6)
Guarantee and other finance fees	(3)	(13)
	(10)	(54)
Less: Amounts capitalised on qualifying assets	-	2
	(10)	(52)
Interest and other finance income/(costs), net	79	(37)

<sup>(</sup>a) Notional non-cash interest accretion represents the notional adjustments to accrete the carrying amount of certain obligations recognised in the condensed consolidated statement of financial position such as licence fees liabilities and asset retirement obligations to the present value of the estimated future cash flows expected to be required for their settlement in the future.

### 8 Taxation

Six months ended 30 June

		2018			2017 (Restate	d)
	Current taxation HK\$ millions	Deferred taxation HK\$ millions	Total HK\$ millions	Current taxation HK\$ millions	Deferred taxation HK\$ millions	Total HK\$ millions
Hong Kong Outside Hong Kong	3	39 (1)	42	- 1	34	34 1
o atolico i long i tong				<u>-</u>		
	4	38	42	1	34	35

Hong Kong profits tax has been provided at the rate of 16.5% (30 June 2017: 16.5%) on the estimated assessable profits less available tax losses. Taxation outside Hong Kong has been provided at the applicable current rates of taxation ruling in the relevant countries on the estimated assessable profits less available tax losses.

Deferred taxation has been provided at the relevant rates on timing differences.

### 9 Discontinued Operations

Upon the completion of the Disposal, the Group continues to be engaged in the mobile business in Hong Kong and Macau. As the business disposed of was considered as a separate major line of business, the corresponding operations had been presented as discontinued operations.

(a) Analysis of the results of discontinued operations is as follows:

Six months ended 30 June 2017 HK\$ millions

ntinued	

Revenue Staff costs Expensed customer acquisition and retention costs Depreciation and amortisation Other operating expenses	1,952 (199) (47) (385) (1,050)
Interest and other finance costs, net	271 (12)
Profit before taxation from discontinued operations Taxation	259 (47)
Profit for the period from discontinued operations	212

### 9 Discontinued Operations (Continued)

(b) Analysis of the cash flows of discontinued operations is as follows:

	Six months ended 30 June 2017 HK\$ millions
Net cash inflow from operating activities Net cash outflow from investing activities Net cash outflow from financing activities	525 (230) (332)
Net cash outflow from discontinued operations	(37)

### 10 Earnings per Share

	Six months ended 30 June	
		(Restated)
	2018	2017
	HK\$ millions	HK\$ millions
Profit attributable to shareholders of the Company arises from:		
- Continuing operations	198	112
- Discontinued operations	-	212
	198	324

The calculation of basic earnings per share is based on profit attributable to shareholders of the Company and on the weighted average number of ordinary shares in issue during the period as follows:

	Six months ended 30 June (Restated)	
	2018	2017
Weighted average number of ordinary shares in		
issue	4,818,896,208 —————	4,818,896,208 ====================================
Basic earnings per share (HK cents):		
- Continuing operations	4.11	2.32
- Discontinued operations		4.40
	4.11	6.72

### 10 Earnings per Share (Continued)

The diluted earnings per share is calculated by adjusting the weighted average number of ordinary shares in issue with the weighted average number of ordinary shares deemed to be issued assuming the exercise of the share options as follows:

		Six months ended 30 June (Restated)	
		2018	` 2017 <sup>´</sup>
	Weighted average number of ordinary shares in issue Adjustments on share options	4,818,896,208 131,973	4,818,896,208 117,695
		4,819,028,181	4,819,013,903
	Diluted earnings per share (HK cents): - Continuing operations - Discontinued operations	4.11	2.32 4.40 ——————————————————————————————————
11	Dividend		
		Six month 2018	ns ended 30 June 2017
	Interim dividend (HK\$ millions)	149	188
	Interim dividend per share (HK cents)	3.10	3.90

In addition, final dividend in respect of year 2017 of 4.55 HK cents per share (30 June 2017: 6.90 HK cents per share) totalling HK\$219 million (30 June 2017: HK\$332 million) was approved and paid during the six months ended 30 June 2018.

### 12 Cash and Cash Equivalents

	30 June	31 December
	2018	2017
	HK\$ millions	HK\$ millions
Cash at banks and in hand	146	134
Short-term bank deposits	9,345	13,583
	9,491	13,717

The carrying values of cash and cash equivalents approximate their fair values.

### 13 Trade Receivables and Other Current Assets

	30 June 2018 HK\$ millions	31 December 2017 HK\$ millions
Trade receivables Less: Provision for doubtful debts	299 (42)	620 (47)
Trade receivables, net of provision <sup>(a)</sup> Other receivables Prepayments and deposits	257 152 126	573 253 124
	535 ———	950

The carrying values of trade receivables and other receivables approximate their fair values. The Group has established credit policies for customers. The average credit period granted for trade receivables ranges from 14 to 45 days, or a longer period for corporate or carrier customers based on individual commercial terms. There is no concentration of credit risk with respect to trade receivables as the Group has a large number of customers.

### (a) Trade receivables, net of provision

	30 June 2018 HK\$ millions	31 December 2017 HK\$ millions
The ageing analysis of trade receivables, net of provision for doubtful debts is as follows:		
0 - 30 days	137	480
31 - 60 days	39	35
61 - 90 days	22	10
Over 90 days	59	48
	257	573

### 14 Trade and Other Payables

	30 June 2018 HK\$ millions	31 December 2017 HK\$ millions
Trade payables <sup>(a)</sup> Other payables and accruals Deferred revenue Current portion of licence fees liabilities	250 1,310 157 57	406 1,537 305 56
•	1,774	2,304

The carrying values of trade and other payables approximate their fair values.

### (a) Trade payables

~,	Trade payables	30 June 2018 HK\$ millions	31 December 2017 HK\$ millions
	The ageing analysis of trade payables is as follows:		
	0 - 30 days	214	374
	31 - 60 days	12	5
	61 - 90 days	3	3
	Over 90 days	21	24
		250	406

### **GROUP CAPITAL RESOURCES AND LIQUIDITY**

### **Treasury Management**

The Group's treasury function sets financial risk management policies in accordance with policies and procedures that are approved by the Executive Director, and which are also subject to periodic review by the Group's internal audit function. The Group's treasury policies are designed to mitigate the impact of fluctuations in interest rates and exchange rates on the Group's overall financial position and to minimise the Group's financial risks. The Group's treasury function operates as a centralised service for managing financial risks, including interest rate and foreign exchange risks, and for providing cost-efficient funding to the Group and its companies. It manages the majority of the Group's funding needs, interest rate, foreign currency and credit risk exposures. The Group uses interest rate and foreign currency swaps and forward contracts as appropriate for risk management purposes only, for hedging transactions and for managing the Group's assets and liabilities' exposure to interest rate and foreign exchange rate fluctuations. It is the Group's policy not to enter into derivative transactions for speculative purposes. It is also the Group's policy not to invest liquidity in financial products, including hedge funds or similar vehicles.

### Cash management and funding

The Group operates a central cash management system for all of its subsidiaries. In general, financing is mainly derived from operating income to meet funding requirements of the operating subsidiaries of the Group. The Group regularly and closely monitors its overall cash position and determines when external source of finance is needed.

### Foreign currency exposure

The Group runs telecommunications operations principally in Hong Kong, with transactions denominated in Hong Kong dollars. The Group is exposed to other currency movements, primarily in terms of certain trade receivables or payables and bank deposits denominated in United States dollars, Macau Patacas, Renminbi, Euros and British pounds.

### Credit exposure

The Group's holdings of surplus funds with financial institutions expose the Group to credit risk of counterparties. The Group controls its credit risk to non-performance by its counterparties through monitoring their share price movements and credit ratings as well as setting approved counterparty credit limits that are regularly reviewed.

### **Capital and Net Debt**

As at 30 June 2018, the Group recorded share capital of HK\$1,205 million and total equity of HK\$16,082 million.

The cash and cash equivalents of the Group amounted to HK\$9,491 million as at 30 June 2018 (31 December 2017: HK\$13,717 million), 99% of which were denominated in Hong Kong dollars with remaining in various other currencies. The bank loan of HK\$3,900 million under loan facilities maturing in 2019 was fully prepaid in January 2018.

As at 30 June 2018, the consolidated net cash of the Group was HK\$9,491 million (31 December 2017: HK\$9,817 million).

### **Charges on Group Assets**

As at 30 June 2018 and 31 December 2017, except for all of the shares of a joint venture owned by the Group which were pledged as security in favour of the joint venture partner under a cross share pledge arrangement, no material asset of the Group was under any charge.

### **Borrowing Facilities Available**

The Group has no committed borrowing facilities as at 30 June 2018 (31 December 2017: HK\$900 million available but not drawn).

### **Contingent Liabilities**

As at 30 June 2018, the Group provided performance and other guarantees of HK\$5 million (31 December 2017: HK\$5 million).

### Commitments

As at 30 June 2018, the Group had total capital commitments of property, plant and equipment amounting to HK\$266 million (31 December 2017: HK\$444 million).

As at 30 June 2018, the Group had total operating lease commitments for building and other assets amounting to HK\$264 million (31 December 2017: HK\$335 million).

A subsidiary of the Group acquired various blocks of spectrum bands for the provision of telecommunications services in Hong Kong, certain of which over various assignment years up to year 2021. The licence fee for certain spectrum bands was charged on 5% of the network revenue or the Appropriate Fee (as defined in the Unified Carrier Licence), whichever is greater. The net present value of the Appropriate Fee has already been recorded as licence fee liabilities.

### **Corporate Strategy**

The strategy of the Group is to deliver sustainable returns with solid financial fundamentals, so as to enhance long-term total return for shareholders. Please refer to the Chairman's Statement and Management Discussion and Analysis for discussions and analyses of the performance of the Group and the basis on which the Group generates or preserves value over the longer term and the strategy for delivering the objectives of the Group.

### **Past Performance and Forward-looking Statements**

The performance and the results of operations of the Group contained in this announcement are historical in nature, and past performance is no guarantee for the future results of the Group. Any forward-looking statements and opinions contained in this announcement are based on current plans, estimates and projections, and therefore involve risks and uncertainties. Actual results may differ materially from expectations presented in such forward-looking statements and opinions. The Group, the Directors, employees and agents of the Group assume (a) no obligation to correct or update the forward-looking statements or opinions contained in this announcement; and (b) no liability in the event that any of the forward-looking statements or opinions do not materialise.

### **Human Resources**

As at 30 June 2018, the Group employed 1,158 (31 December 2017: 1,099) full-time mobile staff members and on average 1,165 (30 June 2017: 1,308) mobile staff members during the six months ended 30 June 2018. Staff costs during the six months ended 30 June 2018, including directors' emoluments, totalled HK\$190 million (30 June 2017: HK\$244 million).

The Group fully recognises the importance of high-quality human resources in sustaining market leadership. Salary and benefits are kept at competitive levels, while individual performance is rewarded within the general framework of the salary, bonus and incentive system of the Group, which is reviewed annually. Employees are provided with a wide range of benefits that include medical coverage, provident funds and retirement plans, long-service awards and a share option plan. The Group stresses the importance of staff development and provides training programmes on an ongoing basis. Employees are also encouraged to play an active role in community care activities.

### **Environmental, Social and Governance Responsibility**

The Group is committed to the long-term sustainability of its businesses and the communities with which it engages. It delivers quality products and services to its customers by managing its businesses prudently, while executing management decisions with due care and attention. The Group demonstrates a strong sense of corporate social responsibility and believes such a commitment helps strengthen its relationship with the community. Operating as a sound corporate citizen through sponsorship and supporting socially-responsible projects at company level, the Group is committed to bringing positive impact to the general welfare of the community.

### **Review of Interim Financial Statements**

The unaudited condensed consolidated interim financial statements of the Group for the six months ended 30 June 2018 have been reviewed by the auditor of the Company, PricewaterhouseCoopers, in accordance with International Standard on Review Engagements 2410 – "Review of Interim Financial Information Performed by the Independent Auditor of the Entity" issued by the International Auditing and Assurance Standards Board. The independent review report of the auditor will be included in the Interim Report to shareholders. The unaudited condensed consolidated interim financial statements of the Group for the six months ended 30 June 2018 has also been reviewed by the Audit Committee of the Company.

### **Record Date for Interim Dividend**

The record date for the purpose of determining shareholders' entitlement to the interim dividend is Thursday, 23 August 2018. In order to qualify for the interim dividend payable on Monday, 3 September 2018, all transfers, accompanied by the relevant share certificates, must be lodged with the Hong Kong Share Registrar of the Company (Computershare Hong Kong Investor Services Limited at Rooms 1712-1716, 17th Floor, Hopewell Centre, 183 Queen's Road East, Wanchai, Hong Kong) for registration no later than 4:30 pm on Thursday, 23 August 2018.

### Purchase, Sale or Redemption of Listed Securities

During the six months ended 30 June 2018, neither the Company nor any of its subsidiaries has purchased, sold or redeemed any of the listed securities of the Company.

### **Compliance with the Corporate Governance Code**

The Company strives to attain and maintain high standards of corporate governance best suited to the needs and interests of the Group as it believes that an effective corporate governance framework is fundamental to promoting and safeguarding interests of shareholders and other stakeholders and enhancing shareholder value.

The Company has complied throughout the six months ended 30 June 2018 with all code provisions of the Corporate Governance Code contained in Appendix 14 of the Listing Rules, other than those in respect of the nomination committee. The Company has considered the merits of establishing a nomination committee but is of the view that it is in the best interests of the Company that the Board collectively reviews, determines and approves the structure, size and composition of the Board as well as the appointment of any new Director, as and when appropriate. The Board is tasked with ensuring that it has a balanced composition of skills and experience appropriate for the requirements of the businesses of the Group and that appropriate individuals with the relevant expertise and leadership qualities are appointed to the Board to complement the capabilities of existing Directors. In addition, the Board as a whole is also responsible for reviewing the succession plan for Directors, including the Chairman of the Board and the Chief Executive Officer.

### Compliance with the Model Code for Securities Transactions by Directors

The Board has adopted its own HTHKH Securities Code regulating Directors' dealings in securities (Group and otherwise) on terms no less exacting than the required standard of the Model Code for Securities Transactions by Directors of Listed Issuers set out in Appendix 10 of the Listing Rules. In response to specific enquiries made, all Directors confirmed that they have complied with HTHKH Securities Code in their securities transactions throughout the six months ended 30 June 2018.

### **DEFINITIONS**

In this announcement, unless the context otherwise requires, the following expressions have the following meanings:

"Board" the Board of Directors of the Company

"CACs" expensed customer acquisition and retention costs in the income

statement

"CKHH" CK Hutchison Holdings Limited, a company incorporated in the Cayman

Islands with limited liability, whose shares are listed on the Main Board

of the Stock Exchange (Stock Code: 1)

"CKHH Group" CKHH and its subsidiaries

"Company" or Hutchison Telecommunications Hong Kong Holdings Limited, "HTHKH" a company incorporated in the Cayman Islands with limited liability,

whose shares are listed on the Main Board of the Stock Exchange

(Stock Code: 215)

"Director(s)" director(s) of the Company

"Disposal" the disposal of the entire interests in subsidiaries operating the

fixed-line business by the Group to Asia Cube Global Communications Limited, a company wholly-owned by a fund managed by I Squared

Capital, on 3 October 2017

"EBIT" earnings before interest and other finance income, interest and other

finance costs, taxation, adjusted to include the Group's proportionate

share of joint venture's EBIT

"EBITDA" earnings before interest and other finance income, interest and other

finance costs, taxation, depreciation and amortisation as well as after capitalisation of certain variable costs subsequent to adoption of IFRS 15, adjusted to include the Group's proportionate share of joint

venture's EBITDA

"fixed-line" fixed-line telecommunications business

"Group" the Company and its subsidiaries

"HK\$" Hong Kong dollars, the lawful currency of Hong Kong

"HK" or "Hong Kong" the Hong Kong Special Administrative Region of the People's Republic

of China

### **DEFINITIONS** (continued)

"HTHKH Securities

Code"

Model Code for Securities Transactions by Directors

"IFRS" International Financial Reporting Standards

"interim financial statements"

service margin"

unaudited condensed consolidated interim financial statements

"IoT" Internet-of-Things

"IT" Information Technology

"Listing Rules" the Rules Governing the Listing of Securities on the Stock Exchange

"mobile" mobile telecommunications business

"net customer net customer service revenue less direct variable costs (including

interconnection charges and roaming costs)

"Postpaid gross monthly average spending per postpaid user including a customer's

ARPU" contribution to mobile devices in a bundled plan

"Postpaid net average net margin per postpaid user: postpaid net AMPU equals AMPU"

postpaid net ARPU less direct variable costs (including interconnection

charges and roaming costs)

"Postpaid net monthly average spending per postpaid user excluding revenue related

ARPU" to handset under the non-subsidised handset business model

"service EBITDA" EBITDA excluding standalone handset sales margin

"Stock Exchange" The Stock Exchange of Hong Kong Limited

As at the date of this announcement, the Directors are:

**Chairman and Non-executive Director: Non-executive Directors:** 

Mr FOK Kin Ning, Canning Mr LAI Kai Ming, Dominic

(also Alternate to Mr FOK Kin Ning, Canning **Deputy Chairman and Non-executive** 

and Ms Edith SHIH)

Director: Ms Edith SHIH

Mr MA Lai Chee, Gerald

(Alternate to Mr LAI Kai Ming, Dominic) **Executive Director:** 

Mr WOO Chiu Man, Cliff **Independent Non-executive Directors:** 

Mr CHEONG Ying Chew, Henry

(also Alternate to

Dr WONG Yick Ming, Rosanna)

Dr LAN Hong Tsung, David Dr WONG Yick Ming, Rosanna



Mr LUI Dennis Pok Man

33